

PostScript[®] Language Reference Manual Supplement

Adobe Systems Printer Developer Guide

For Version 2017

1 April 1996

Adobe Systems Incorporated

Adobe Developer Technologies 345 Park Avenue San Jose, CA 95110 http://partners.adobe.com/

PN LPS5217

Copyright 1996 by Adobe Systems Incorporated. All rights reserved.

NOTICE: All information contained herein is the property of Adobe Systems Incorporated. Many of the intellectual and technical concepts contained herein are proprietary to Adobe, are protected as trade secrets, and are made available only to Adobe licensees for their internal use.

No part of this publication (whether in hardcopy or electronic form) may be reproduced or transmitted, in any form or by any means, electronic, mechanical, photocopying, recording, or otherwise, without the prior written consent of the publisher. Any information referred to herein is furnished under license with Adobe and may only be used, copied, transmitted, stored, or printed in accordance with the terms of such license, or in the accompanying Materials Release Form from Adobe.

PostScript is a trademark of Adobe Systems Incorporated. All instances of the name PostScript in the text are references to the PostScript language as defined by Adobe Systems Incorporated unless otherwise stated. The name PostScript also is used as a product trademark for Adobe Systems' implementation of the PostScript language interpreter.

Any references to a "PostScript printer," a "PostScript file," or a "PostScript driver" refer to printers, files, and driver programs (respectively) which are written in or support the PostScript language. The sentences in this document that use "PostScript language" as an adjective phrase are so constructed to reinforce that the name refers to the standard language definition as set forth by Adobe Systems Incorporated.

Adobe, the Adobe logo, PostScript, the PostScript logo, Display PostScript, Adobe Illustrator, TranScript, Adobe Garamond, Carta, Lithos, and Sonata are trademarks of Adobe Systems Incorporated or its subsidiaries. QuickDraw and LocalTalk are trademarks and AppleTalk, Macintosh, and LaserWriter are registered trademarks of Apple Computer, Inc. FrameMaker is a registered trademark of Frame Technology Corporation. IBM is a registered trademark of International Business Machines Corporation. ITC Stone is a registered trademark of International Typeface Corporation. C EXECUTIVE is a registered trademark and CE-VIEW is a trademark of JMI Software Consultants, Inc. Helvetica, Times, and Palatino are trademarks of Linotype AG and/or its subsidiaries. X Window System is a trademark of the Massachusetts Institute of Technology. Microsoft and MS-DOS are registered trademarks and Windows is a trademark of Microsoft Corporation. Times New Roman is a registered trademark of The Monotype Corporation. NeXT is a trademark of NeXT, Inc. Sun, Sun-3 and SunOS are trademarks of Sun Microsystems, Inc. SPARC is a registered trademark of SPARC International, Inc. Products bearing the SPARC trademark are based on an architecture developed by Sun Microsystems, Inc. SPARCstation and SPARCprinter are trademarks of SPARC International, Inc., licensed exclusively to Sun Microsystems, Inc. UNIX Is a trademark registered in the United States and other countries, licensed exclusively to X/Open Company, Limited. Other brand or product names are the trademarks or registered trademarks of their respective holders.

This publication and the information herein is furnished AS IS, is subject to change without notice, and should not be construed as a commitment by Adobe Systems Incorporated. Adobe Systems Incorporated assumes no responsibility or liability for any errors or inaccuracies, makes no warranty of any kind (express, implied, or statutory) with respect to this publication, and expressly disclaims any and all warranties of merchantability, fitness for particular purposes, and noninfringement of third party rights.

Contents

Chapter 1: Overview 11

- 1.1 Introduction 11
 PostScript Language Level 2 Parameters 11
 PostScript Language Level 2 Resources 12
 Other Extensions to PostScript Language Level 2 12
 Compatibility Operators 12
- 1.2 Terminology Used in This Manual 13
- 1.3 Related Publications 13

Chapter 2: Page Device Parameters 15

- 2.1 Details Dictionaries 28
- 2.2 DeviceRenderingInfo Dictionaries 30
- 2.3 PostScript Language Interface to Fax 31 The Fax Job Interface 32 Sending Raster Images 33 Transmitting PostScript Language Files 34 The Fax Options Dictionary Keys 35 CoverSheet, Confirmation and PageCaption Procedures 43 Broadcast Transmission of Faxes 45 Some Sample Fax Jobs 47
- 2.4 Envelope Orientation in User Space 49
- 2.5 Errors Generated by Page Device Parameters 50 typecheck Errors 50 rangecheck Errors 51 undefined Errors 52 invalidaccess Errors 52 limitcheck Errors 52

Chapter 3: Interpreter Parameters 53

- 3.1 Two Kinds of Unencapsulated Jobs 53
- 3.2 Passwords for System and Device Parameters 54
- 3.3 User Parameters 54
- 3.4 System Parameters 56
- 3.5 Device Parameters 67
 Device Parameter Set Types 68
 Device Parameters Associated with Communications 69
 File System Parameters 127
 %os% Device Parameters 136
 SCSI Bus Parameter Set 138
 IDE Bus Parameter Set 139
 Engine Device Parameters 140
 Console Device Parameters 143
 Emulator Parameters 146
- 3.6 The Fax Environment Interface 152 Fax Device Parameters 152 The %Fax% Device 153 The %FaxJobs% Device 159 The %Calendar% Device 160

Chapter 4: Resources 163

- 4.1 Regular Resources 163
- 4.2 Implicit Resources 165
- 4.3 Resources Used to Define New Resources 167
- 4.4 Accessing Product Page Device Capability Information 167
- 4.5 Accessing Product Hardware Options Information 168
- 4.6 Accessing Information on Natural Languages Supported by the Product 169
- 4.7 Accessing Information on Languages Interpreted by the Product 170

Chapter 5: Other Extensions to PostScript Language Level 2 175

- 5.1 Changes to the Halftone Dictionaries 175 Changes Affecting All Halftone Types 175
- 5.2 New Halftone Dictionaries 175 Type 6 Halftone Dictionary 175 Type 9 Halftone Dictionary 177 Type 10 Halftone Dictionary 177
- 5.3 New Font Types 181 Type 32 Font Dictionary 181 Type 42 Font Dictionary 185

- 5.4 CRD Selection Based On Rendering Intent 186 findcolorrendering 186 Relationship to Graphics State Parameters 189 Inside findcolorrendering 189 Modifying the CRD Selection Process 190
- 5.5 Synchronizing CRDs and ICC Profiles 191
- 5.6 CID Font Format 194
 CIDFont and CMap Resource Categories 195
 Extensions to Existing Operators 196
 New Operator 197
- 5.7 Additional CIE-Based Color Spaces 197
- 5.8 Fax Environment Interface 201 Administrative Resources 201 Translations Dictionaries in the FaxDefaultProcs ProcSet 209

Chapter 6: Compatibility 217

- 6.1 Compatibility Operators 217
- 6.2 Compatibility Operator Descriptions 219 Error Behavior 220 Using a Password to Change Persistent Values 220 SCC Operations 234 Paper Size Operations 238 Paper Tray Operations 239 Page Duplex Compatibility Operators 240 Device Compatibility Operators 241 Imagesetter Compatibility Operators Found in Statusdict 244

Appendix A: Changes Since Earlier Versions 247

- A.1 Changes since Version 2016, July 7, 1995 247
- A.2 Changes since Version 2015, December 5, 1994 249
- A.3 Changes since Version 2014, March 10, 1995 250
- A.4 Changes since Version 2013, March 31, 1993 251
- A.5 Changes since Version 2012, November 25, 1992 253
- A.6 Changes since Version 2011, January 24, 1992 254

Index 257

List of Figures

- Figure 2.1 Default user space orientation for a portrait envelope PageSize 50
- Figure 3.1 Relationship between network communications protocols and physical communications medium 70
- Figure 3.2 Relationship between the communication parameter sets 73
- Figure 3.3 Communications parameters sets using NV values 74
- Figure 3.4 Communications parameter sets using "hard wired" values 75
- Figure 5.1 Halftone cell graphically represented in device space 178
- Figure 5.2 Halftone cell divided into two squares 178
- Figure 5.3 Halftone cell and two squares tiled across device space 179
- Figure 5.4 The original CIEBasedABC structure 198
- Figure 5.5 The new CIEBasedABC pre-extension 199
- Figure 5.6 A sample fax log entry returned by returnjoblist 203

List of Tables

- Table 2.1Page device parameters16
- Table 2.2 PageSize entry in the Policies dictionary 27
- Table 2.3 CollateDetails parameters 29
- Table 2.4 PostRenderingEnhanceDetails parameters 30
- Table 2.5
 DeviceRenderingInfo parameters 31
- Table 2.6Fax options dictionary entries 36
- Table 2.7 Entries in the second dictionary used by CoverSheet, Confirmation and Page-Caption 44
- Table 3.1User parameters 55
- Table 3.2 System parameters 57
- Table 3.3
 Parameters common to all device parameter sets 69
- Table 3.4
 Parameters present in parameter sets of type /Communications 76
- Table 3.5
 Parameters present in %Serial% communications parameter sets 81
- Table 3.6
 Parameters present in %Parallel% communications parameter sets 86
- Table 3.7 Parameters present in %ScsiComm% communications parameter sets 89
- Table 3.8 Parameters present in %LocalTalk% communications parameter sets 91
- Table 3.9 Parameters present in %EtherTalk% communications parameter sets 93
- Table 3.10
 Parameters present in %TokenTalk% communications parameter sets
 95
- Table 3.11 Node address forms 98
- Table 3.12
 Parameters present in the %LPR% communications parameter set 99
- Table 3.13 Parameters present in the %AppSocket% communications parameter set 102
- Table 3.14
 Parameters present in the %Telnet% communications parameter set 105
- Table 3.15Parameters present in the %RemotePrinter% communications parameter set106
- Table 3.16
 Parameters present in the %PrintServer% communications parameter set 108
- Table 3.17 Parameters present in the %LAT% communications parameter set 110
- Table 3.18
 Parameters present in the %SNMP% parameter set 113
- Table 3.19
 Parameters present in the %Syslog% parameter set 114
- Table 3.20 Parameters present in the %TCP% parameter set 116
- Table 3.21 Parameters present in the %UDP% parameter set 117
- Table 3.22Parameters present in the %IP% parameter set 117
- Table 3.23 Parameters present in the %SPX% parameter set 121
- Table 3.24
 Parameters present in the %IPX% parameter set 122
- Table 3.25
 Parameters present in the %EthernetPhysical% parameter set 124
- Table 3.26
 Parameters present in the %TokenRingPhysical% parameter set 125
- Table 3.27 Parameters common to device sets of type /FileSystem 127
- Table 3.28 Parameters present in %disk% (/FileSystem) devices 127
- Table 3.29 Parameters present in %cartridge% or %rom% (/FileSystem) devices 132
- Table 3.30
 Parameters present in %ram% (/FileSystem) devices 134
- Table 3.31Parameters present in the %os% parameter sets 136
- Table 3.32
 Parameters present in the %Scsi% parameter sets 138

- Table 3.33Parameters present in the %Ide% parameter sets140
- Table 3.34Parameters present in the %Engine% parameter set 140
- Table 3.35 Parameters present in the %Console% parameter set 143
- Table 3.36 Parameters present for the %PCL% device (LaserJet 4 emulator) 147
- Table 3.37
 Parameters present for the %LaserJetIII% device (LaserJet III emulator) 147
- Table 3.38
 Parameters present for the %LaserJetIIP% device (LaserJet IIP emulator)

 150
- Table 3.39Parameters present for the color version of the %HP7475A% device
(HP7475A plotter emulator) 151
- Table 3.40 Parameters present for the %Diablo630% device (Diablo630 emulator) 152
- Table 3.41Parameters present in the %Fax% parameter set 153
- Table 3.42
 Parameters present in the %FaxJobs% parameter set 159
- Table 3.43 Parameters present in the %Calendar% parameter set 160
- Table 4.1 Regular resources 163
- Table 4.2Resources whose instances are implicit 165
- Table 4.3Resources used in defining new resource categories167
- Table 4.4
 Description of keys present in an instance of the category OutputDevice 168
- Table 4.5 Possible instances of the HWOptions resource category 169
- Table 4.6
 Description of keys present in an instance of the categories PDL and Control-Language 171
- Table 4.7 Possible instances of the PDL resource category 172
- Table 4.8
 Possible instances of the ControlLanguage resource category 172
- Table 5.1New dictionary entry for all halftone types175
- Table 5.2Entries in a Type 6 halftone dictionary 176
- Table 5.3Entries in a Type 9 halftone dictionary 177
- Table 5.4 Entries in a Type 10 halftone dictionary 180
- Table 5.5
 Required entries in a Type 100 halftone dictionary 181
- Table 5.6 Entries in a Type 32 font dictionary 182
- Table 5.7 Rendering intent list 188
- Table 5.8 Format of crdInfoTag 192
- Table 5.9 Entries in a CIEBasedDEFG color space dictionary 200
- Table 5.10Entries in a fax job dictionary 203
- Table 5.11 Entries in a Calls dictionary 205
- Table 5.12 Entries in a ReceiverCapabilities dictionary 206
- Table 5.13 Dictionary generated by transmitjobsforall 208
- Table 5.14 Dictionary generated by receivejobsforall 209
- Table 5.15 Entries in a dictionary contained in TranslationDicts 210
- Table 6.1 Stop bits 234
- Table 6.2 Data bits 234
- Table 6.3 Flow control 234
- Table 6.4 Parity 234
- Table 6.5
 Options byte to device parameters conversion 235
- Table 6.6
 Device parameters to options byte conversion 236
- Table 6.7
 Paper size compatibility operators (in userdict) 238
- Table 6.8Paper tray compatibility operators 239

CHAPTER **1**

Overview

1.1 Introduction

The main purpose of the *PostScript*[®] Language Reference Manual Supplement is to provide a supplement to the *PostScript Language Reference Manual, Second Edition* describing PostScript language Level 2 changes since the publication of the manual. Specifically, it describes:

- Additions to the standard page device, user, system and device parameters (chapters 2 and 3).
- New resource categories and instances (chapter 4).
- Other extensions to PostScript language Level 2 such as the Type 6 halftone and Type 42 font dictionaries (chapter 5).

In addition, this document lists the Level 1 compatibility operators and procedures that Adobe[®] supports in all PostScript language Level 2 implementations (chapter 6).

The intended audience for this supplement consists of independent software vendors (ISVs) who want to write PostScript language device drivers that can be used for more than one type of device. This document will help ISVs produce drivers that support all of the features and capabilities of existing and future PostScript output devices.

1.1.1 PostScript Language Level 2 Parameters

Level 2 of the PostScript language introduces several operators that take dictionaries as arguments and return dictionaries as results. The key-value pairs in these dictionaries are referred to as parameters because their values typically select optional features or control the operation of some part of the PostScript language implementation. The use of dictionaries as containers for parameters provides an extensible method of adding support for new features by adding a new parameter key to the appropriate dictionary. This approach avoids adding new operators to the language on a per-feature basis, thereby maintaining the device-independence of the PostScript language.

Specific PostScript language implementations include only the parameters that pertain to that product. It is not intended that all of the parameters described in this supplement be present in all products. Once a parameter is defined in any product, it is always used for the same feature in any subsequent products that support it.

Four classes of parameters exist in PostScript language Level 2: page device, user, system and device parameters. Each class corresponds to a pair of PostScript operators: one that returns the current values of a set of parameters and one that takes as an argument a collection of parameters that are to be set. These operators are:

currentpagedevice setpagedevice currentuserparams setuserparams currentsystemparams setsystemparams currentdevparams setdevparams

In terms of functionality, parameters fall into two broad categories. The first category corresponds to printing capabilities (for example, optional trays, duplex and collating, among others). These are the *page device parameters*. The second category corresponds to the operation and behavior of the PostScript interpreter. These are the *interpreter parameters*, which include the system, user and device parameters. Chapter 2 describes the new page device parameters and chapter 3 describes the new interpreter parameters that have been added since the publication of *PostScript Language Reference Manual, Second Edition*.

1.1.2 PostScript Language Level 2 Resources

In Level 2, PostScript language objects, such as fonts, patterns, filters and so on, can be managed as open-ended collections of resources. Chapter 4 lists the resources that have been added since the publication of the *PostScript Language Reference Manual, Second Edition.*

1.1.3 Other Extensions to PostScript Language Level 2

The PostScript language continues to evolve. Chapter 5 lists those extensions to the language (besides parameters and resources) since the publication of the *PostScript Language Reference Manual, Second Edition*.

1.1.4 Compatibility Operators

For compatibility with existing Level 1 PostScript language driver software, which might depend on operators that were often present in PostScript Level 1 products, a collection of compatibility operators and procedures is included in each Level 2 implementation. These compatibility operators are described in chapter 6.

1.2 Terminology Used in This Manual

Throughout this manual, the following terms are used.

• *Device*. A device is defined as a piece of hardware under the control of a PostScript interpreter. There are several categories of devices:

Page device. A page device can be, for example, a laser print engine producing paper output.

Communication device. A communication device can be, for example, serial, parallel, or LocalTalk communications hardware and software.

File system device. A file system device can be, for example, a disk or cartridge system.

- *Host*. A host is defined as a computer system (for example, a personal computer or workstation) connected to a PostScript printer product via one of its communications devices. The host sends PostScript language programs over the communications channel to the printer. The printer executes them.
- *PostScript interpreter*. A PostScript interpreter is defined as a body of software that executes programs written in the PostScript language and produces effects such as generating printed output on a page device.
- *PostScript language product*. A PostScript language product is defined as a system consisting of a PostScript interpreter controlling one or more devices.

1.3 Related Publications

Adobe Communications Protocols Specification, available both from the Adobe Developers Association and in the Adobe Printer Development Kit (PDK) describes several protocols that can be used to communicate over a serial or parallel connection to a PostScript language printing device.

PostScript Language Program Design (Reading, MA: Addison-Wesley, 1988) teaches programming principles unique to the Level 1 PostScript language and contains many usable samples. It is for programmers interested in the effective and efficient design of PostScript language programs and printer drivers.

PostScript Language Reference Manual, Second Edition (Reading, MA: Addison-Wesley, 1990) is the programmer's reference manual for the PostScript language. It describes the syntax and semantics of the language, the imaging model and the effects of the graphical operators.

CHAPTER **2**

Page Device Parameters

This chapter describes the new page device parameters that have been added or modified since the publication of the *PostScript Language Reference Manual, Second Edition.* These parameters are part of a dictionary that is used to model the internal state of a page device, which is usually a raster output device that produces a sequence of pages on physical media such as sheets of paper. Two operators, **currentpagedevice** and **setpagedevice**, respectively, read and set the parameter values.

For more information about the PostScript language facilities for setting up a raster output device, refer to section 4.11, "Device Setup," in the *PostScript Language Reference Manual, Second Edition.*

The following page device parameters are described in the *PostScript Language Reference Manual, Second Edition*. The description of these parameters is unchanged.

| AdvanceDistance | AdvanceMedia | BeginPage |
|------------------|--------------|-------------|
| Collate | CutMedia | Duplex |
| EndPage | HWResolution | ImagingBBox |
| Install | ManualFeed | MediaColor |
| MediaType | MediaWeight | MirrorPrint |
| NegativePrint | NumCopies | Orientation |
| OutputAttributes | OutputFaceUp | PageSize |
| Policies | Separations | Tumble |

Table 2.1 on page 16 describes the page device parameters that have been defined or amended since the publication of the *PostScript Language Reference Manual, Second Edition.*

Section 2.1 on page 28 explains the semantics of the **Details** dictionaries.

Section 2.2 on page 30 describes the DeviceRenderingInfo dictionaries.

Section 2.3 on page 31 explains the PostScript language fax interface and describes the **FaxOptions** dictionary keys.

Section 2.4 on page 49 explains envelope orientation in user space.

Section 2.5 on page 50 describes errors generated by page device parameters.

 Table 2.1 Page device parameters

| Key | Туре | Semantics |
|----------------|----------------------|---|
| Bind | integer | This parameter requests that the document be bound. The document will be bound at a specific time indicated by an integer code: |
| | | Do not bind. Bind at device deactivation. Bind at the end of the job. Bind after each set. Bind after each showpage or copypage. |
| | | See the descriptions of Collate and Jog in section 4.11.3 of the <i>PostScript Language Reference Manual, Second Edition</i> , for a description of the above terminology. |
| BindDetails | dictionary | This dictionary describes product-specific details related to how a document is to be bound. For more information on Details dictionaries, see section 2.1, "Details Dictionaries." |
| Booklet | boolean | This parameter requests that the document be stapled, trimmed and folded into booklet form. |
| BookletDetails | dictionary | This dictionary describes product-specific details related to how a document is to be stapled, trimmed and folded. For more information on Details dictionaries, see section 2.1, "Details Dictionaries." |
| CollateDetails | dictionary | This dictionary describes product-specific details related to how a document is to be collated. For more information on Details dictionaries, see section 2.1, "Details Dictionaries." |
| DeferredMediaS | Selection boolean | This page device key is found on those devices that support two different media models. A value of <i>false</i> indicates that media selection is to be done as described in section 4.11.4 of the <i>PostScript Language Reference Manual, Second Edition</i> . A value of <i>true</i> indicates that the product will be completely responsible for verifying the media requests. The motivation for this is usually that the product is handing the requests off to another "entity" that will guarantee the media requests will be satisfied at printing time. This is the reason for the name DeferredMediaSelection —the actual selection of the media is deferred to a time later than the time of this execution of setpagedevice . |

| Note | When DeferredMediaSelection is true and the PageSize is rejected by a product, PageSize policies 0 and 3 through 6 will result in a configuration error. Also, if PageSize policy 7 is being used and DeferredMediaSelection is true, it is product-dependent as to whether or not media will be pulled from the current tray. |
|------------------------------|--|
| | When DeferredMediaSelection transitions between <i>true</i> and <i>false</i> , some media parameters may need to be initialized again. For example, each media selection model may have its own notion of the default page size that should be used if PageSize has not been explicitly specified. |
| DeviceRenderingInfo | |
| dictionary | This dictionary provides a location for individual OEMs or products to specify their own device rendering parameters. The only required key is Type of type integer. When setpagedevice is executed, the entries in the DeviceRenderingInfo dictionary will be checked only if the Type value matches the value expected by the printing device. If the value does not match, the setpagedevice implementation will consult Policies . If the Type key is not specified in the DeviceRenderingInfo dictionary, an undefined error will result. (See also section 2.2, "DeviceRenderingInfo Dictionaries.) |
| ExitJamRecovery boolean | If <i>true</i> , pages that jam in the exit path are reprinted. If <i>false</i> (jam recovery disabled), performance might be improved because more overlapping of page processing is possible. |
| FaxOptions dictionary | This dictionary provides a number of ways of customizing fax jobs. Information in the dictionary is placed on cover sheets and transmission reports and is recorded in logs. Procedures in the dictionary are used for page captions, cover sheets and transmission reports. Other values in the dictionary control broadcast, delayed transmission and high-resolution capabilities. |
| | For a description of the FaxOptions key and the fax interface, see section 2.3, "PostScript Language Interface to Fax." |
| Fold integer | This parameter requests that the document be folded. The document will be folded at a specific time indicated by an integer code: |
| | Do not fold. Fold at device deactivation. Fold at the end of the job. Fold after each set. Fold after each showpage or copypage. See the descriptions of Collate and Jog in section 4.11.3 of the <i>PostScript Language Reference Manual, Second Edition</i> , for a description of the above terminology. |

| FoldDetails | dictionary | This dictionary describes product-specific details related to how a document is to be folded. For more information on Details dictionaries, see section 2.1, "Details Dictionaries." |
|-----------------|------------|---|
| ImageShift | array | This array, $[x y]$, specifies the distance, in default user space, that each image on a page is to be shifted in the <i>x</i> direction for <i>x</i> units and in the <i>y</i> direction for <i>y</i> units. For page images that are to appear on a front side, the horizontal shift is to the right if $x > 0$, or to the left if $x < 0$. The vertical shift is to the top if $y > 0$, or to the bottom if $y < 0$. For page images that are to appear on a back side, the horizontal shift is to the left if $x > 0$, or to the right if $x < 0$. The vertical shift is to the bottom if $y > 0$, or the top if y < 0. |
| InputAttributes | dictionary | If InputAttributes is <i>null</i> instead of a dictionary, the PostScript interpreter has no previous knowledge of the available media. When setpagedevice is executed, the interpreter simply presents media selection requests to the device implementation, which is fully responsible for determining if they can be satisfied. This arrangement exists in products where actual printing of the output is deferred to some process not directly under the control of the PostScript interpreter. |
| | | The InputAttributes dictionary normally contains an entry for each input media source. The entry consists of an integer representing the input paper slot and an associated dictionary. Some products may support the InsertSheet boolean entry in the slot dictionaries that are subdictionaries of InputAttributes . This entry indicates whether or not the slot holds special insert sheet media. InsertSheet is used during the media matching process and compared against the setpagedevice key InsertSheet (described next). |
| InsertSheet | boolean | This parameter specifies whether or not to select inserted media. setpagedevice compares it with the InsertSheet value, if any, in the InputAttributes entries for all media that it considers. Refer to section 4.11.4, "Media Selection," in the <i>PostScript Language Reference Manual</i> , <i>Second Edition</i> , keeping in mind that InsertSheet is also an input media entry found within the InputAttributes dictionary. |
| | | A side-effect of executing setpagedevice with InsertSheet equal to <i>true</i> and selecting an insert sheet slot is that the imageable area gets set to a zero-area region to ensure that nothing is imaged on the inserted sheet. That is, the insert sheet is explicitly not imaged. The insert sheet slot has the special property that the media coming from this slot is not sent through the fuser (a hot device in laser printers that fuses the toner to the paper) on its way to the output bin. The media pulled from an InsertSheet slot does not go through the normal paper path. Photographic material is a good example of InsertSheet media which has the special requirement that it cannot tolerate being imaged to, nor sent through the fuser, without major damage. |

Here is an example of how to use InsertSheet:

```
%... PostScript language code for page n
%... page n+1 is an inserted sheet
%
     save
     <</InsertSheet true>> setpagedevice
     % selects InsertSheet media
     showpage
        %send the InsertSheet media on to the
        %output bin as page n+1
        restore
        %implicitly go back to using the regular media
%
%...PostScript language code for page n+2
```

integer Requests that output pages be "jogged" — physically shifted in the output bin or diverted to another output bin — at specific times indicated by an integer code. Changes to the **Jog** parameter take effect only after all pages prior to the current page description containing the requested changes have been delivered or aborted. The flag is acted upon and reset only after all pages preceding the jog trigger have been delivered or aborted. Multiple jog requests with no intervening pages act like a single jog request. The request codes are:

0 Do not jog pages at all.

1

2

Jog at device deactivation. The notion of "device deactivation" is explained in section 4.11.6, "BeginPage and Endpage," of the *PostScript Language Reference Manual, Second Edition*. A jog request is triggered when the **Jog** parameter in the deactivating device has the value 1.

The following is an illustration of the **Jog** option 1:

<< /Jog 0 >> setpagedevice showpage % page 1 << /Jog 1>> setpagedevice showpage % page 2 << /Jog 0>> setpagedevice showpage % page 3

Jogging will occur before page 3 is printed; pages 2 and 3 will be separated in the output bin.

Jog at the end of the job. The notion of a "job" is explained in section 3.7.7, "Job Execution," of the *PostScript Language Reference Manual, Second Edition.* Jogging between jobs is controlled by the value of **Jog** for the page device that is

Jog

current between jobs. Thus, this feature can be turned on or off only by executing **setpagedevice** as part of an unencapsulated job.

In the following illustration of multiple **Jog** requests without intervening pages being printed, assume that jogging between jobs is in effect (**Jog** option 2 was set in an unencapsulated job):

| D | % EOJ |
|------------------|---------------|
| (Job 2 prints no | pages) |
| ^D | % EOJ |
| showpage | % Job 3, page |
| ^D | % EOJ |

Jog before each set and at device deactivation. The notion of a "set" is explained in the description of the **Collate** entry.

LaminatebooleanIf *true*, the page is to be laminated. If *false*, the page is not to be laminated.
How a page is laminated is product-specific.

3

LeadingEdge

integer or null This parameter specifies the edge of the media that will enter the engine or imager first and across which data will be imaged. **setpagedevice** compares the value of **LeadingEdge** (unless its value is *null*) with the values of **LeadingEdge** in the **InputAttributes** entries for all defined media. Refer to section 4.11.4, "Media Selection," in the *PostScript Language Reference Manual, Second Edition.*

Values of **LeadingEdge** reflect positions relative to a canonical page, the orientation of which matches the default user space that would be selected by **PageSize** [x,y] **Orientation** 0, where *x* and *y* are the dimensions of the media, with x < y. Possible values are as follows:

| null | No request for media orientation. |
|------|--|
| 0 | Short edge; top of canonical page. |
| 1 | Long edge; right side of canonical page. |
| 2 | Short edge; bottom of canonical page. |
| 3 | Long edge; left side of canonical page. |

only

| | When duplex printing is enabled, the canonical page orientation describes only the front side of the media. The orientation of the reverse side is defined by Tumble and is independent of the value of LeadingEdge . |
|----------------------------------|---|
| ManualFeedTimeout integer | The number of seconds the printer waits for a page to be fed manually before generating a time-out error. A zero value means no time-out (infinite wait). |
| Margins array | If the device supports multiple resolutions (that is, different values of HWResolution), the margin values are interpreted according to some canonical default resolution and are scaled appropriately at other resolutions. This ensures that they represent the same physical distance when the resolution is varied. The canonical default resolution is product-dependent and specified in the <i>Addendum</i> for the product. For more information on Margins , see Table 4.11 in section 4.11.3 of the <i>PostScript Language Reference Manual, Second Edition</i> . |
| MediaClass string or null | Specifies the class of media. If MediaClass is not <i>null</i> , setpagedevice compares this value with the MediaClass values, if any, in the InputAttributes entries for all media that it considers. Refer to section 4.11.4 of the <i>PostScript Language Reference Manual, Second Edition</i> . The value of MediaClass is product-specific. Declare the set of values in the OutputDevice resource. (This resource entry is not required if the product does not support the MediaClass key.) See also MediaType , which is an arbitrary string for media selection, in Table 4.10 of the <i>PostScript Language Reference Manual, Second Edition</i> . |
| | A product should support this key when the media selected for the output requires some action that may affect the output; for example, color rendering dictionary (CRD) selection or paper/transparency selection. See also the PageDeviceName page device parameter for CRD selection. |
| MediaPosition integer or null | This is an integer that indicates the slot that is to be used. The interpretation of the integer is product-specific since slot numbers themselves are product-specific. If media matching is in effect, MediaPosition does not override the matching process but does alter it (making use of policy whenever possible) so that if the requested slot number can be chosen in a manner that is consistent with media matching, it will be selected. Note that, consequently, if the slot specified by MediaPosition is selected, that slot is not necessarily the best match for the page device requests. If the requested slot is not installed or inserted, or if it cannot be chosen in the manner described above, MediaPosition will be rejected according to its policy. |

| | For example, consider a printer with two slots, slot 0 containing legal paper and slot 1 containing letter-size paper. The policies of PageSize and MediaPosition are both 1. The command |
|--------------------|--|
| | <> setpagedevice |
| | would result in slot 1 (with letter-size paper) being selected, even though slot 0 is the perfect match for the request page size. This is because slot 1, as specified by MediaPosition , can satisfy the page device request (by ignoring the PageSize request) and so this slot is chosen. |
| | The same result holds if the policy of PageSize is 3. Once again, this is because slot 1 can satisfy the page device request (by scaling and adjusting the page). |
| | If the policy of PageSize is 0, then slot 1 cannot satisfy the page device request (in the sense that setpagedevice will raise a configuration error). In this case, MediaPosition will be rejected. Since its policy is 1 in this example, its value is ignored, and media matching will be retried on all slots. The result is that slot 0 (containing legal paper) is chosen. |
| | If media matching is not in effect (for example, DeferredMediaSelection is supported and <i>true</i>) then it is a product decision as to how to resolve potential conflicts between the various media requests and the MediaPosition request. If MediaPosition is set to <i>null</i> , it plays no role in the media selection process. If the PageSize policy is 7 or if manually feeding, MediaPosition is ignored. |
| OutputDevice | |
| name or string | This parameter selects an output device in environments in which the PostScript interpreter can generate output for multiple page devices. In some environments, it selects among different types of output devices, such as a printer and a fax modem, a printer and a display screen, or a printer and an imagesetter. In other environments, it may select among similar devices, such as two or more imagesetters. |
| | When the value of OutputDevice changes, the usual inheritance of values not specified in the operand to setpagedevice does not happen. Instead, all new values are generated in a manner that is specific to each product. Also, the set of acceptable keys for setpagedevice can change when changing the value of OutputDevice , since different devices have different features that can be controlled or queried. |
| OutputPage boolean | If <i>true</i> , processing is normal. If <i>false</i> , no pages are actually printed, but all other processing is done as if the page were to be printed, including rasterizing to a frame buffer. Thus, when OutputPage is <i>false</i> , the time to process a page includes everything except time spent waiting for the marking engine. |

| | Furthermore, rasterization occurs synchronously with execution of showpage instead of being overlapped with processing of subsequent pages. This facilitates measuring the complete cost of page execution. |
|--|--|
| PageDeviceName string, name or null | This parameter is used by the findcolorrendering operator and provides a way to label a specific device setup. Refer to page 186 for details about the findcolorrendering operator. See also MediaClass , which can affect CRD selection. |
| PageOffset array | This array, $[x y]$, contains two numbers that are used to relocate the page image on the media <i>x</i> units in the device <i>x</i> coordinate direction and <i>y</i> units in the device <i>y</i> coordinate direction. <i>x</i> and <i>y</i> are always expressed in units of 1/72 of an inch. This positioning is typically accomplished by altering the current transformation matrix (CTM). However, on some products, this positioning can be accomplished by device-dependent means that are independent of the graphics state (the CTM in particular). The PageOffset key is typically found on imagesetters and is used to control where the image is to appear on the media. |
| PageSize array | Refer to Table 4.10 on page 232 in the <i>PostScript Language Reference Manual, Second Edition</i> for a description of PageSize. Further clarification is needed, though, regarding how the PageSize matching tolerance is used during the media matching process. When using roll media, the media is considered to be a match (with respect to the PageSize) when the requested media size is less than or equal to the actual size of the physical media plus 5 additional default user space units. Hence, even if a match succeeds, the requested dimensions may in fact be |
| | larger than the actual dimensions of the physical media. For non-roll media, the requested size must lie between the actual size minus 5 default user space units and the actual size plus 5 units in order to be considered a match (in other words, the absolute difference between the actual and request sizes is no more than 5 units). When non-roll media is matched, the dimensions used are the actual dimensions of the actual media selected. Failure to match any available media within this tolerance triggers the PageSize recovery policy in either case. |
| PostRenderingEnhance boolean | If <i>true</i> , product-specific image enhancements are enabled. These enhancements are made <i>after</i> the page is rasterized in memory. |
| PostRenderingEnhanceDeta dictionary | ails This dictionary describes product-specific details related to the post-rendering image enhancement. For more information on Details dictionaries, see section 2.1, "Details Dictionaries." |

| PreRenderingEnhance | |
|--------------------------|---|
| boolean | If <i>true</i> , product-specific image enhancements are enabled. These enhancements are made <i>before</i> the image is rasterized in memory. |
| PreRenderingEnhanceDetai | ls |
| dictionary | This dictionary describes product-specific details related to prerendering image enhancement. For more information on Details dictionaries, see section 2.1, "Details Dictionaries." |
| ProcessColorModel | |
| name or string | This name or string value specifies the colorant model used for rendering process colors in the device. It affects rendering for all color spaces, with the exception of Separation color spaces that actually produce separations. It does not affect the interpretation of color values in any color space; it controls only the rendering method. |
| | Legal values are /DeviceGray, /DeviceRGB, /DeviceCMYK, /DeviceCMY and /DeviceRGBK. For example, /DeviceRGB specifies that the process colorants are named red, green and blue; /DeviceCMYK specifies cyan, magenta, yellow and black. These are the process colorant names used to select halftones in a Type 5 halftone dictionary and to control the production of separations in SeparationColorNames and SeparationOrder. |
| | Each of the ProcessColorModel values implies a specific native color space for the device. The native color space is the PostScript language device color space into which user-specified colors are converted if necessary; see section 6.2 in the <i>PostScript Language Reference Manual, Second Edition</i> . |
| | • /DeviceGray, /DeviceRGB and /DeviceCMYK select the correspondingly named native device color space. |
| | • /DeviceCMY and /DeviceRGBK both select /DeviceRGB as the native device color space, but they cause the device to render the /DeviceRGB color values in special ways. For /DeviceCMY, the device renders the RGB colors using the complementary subtractive colors. For /DeviceRGBK, the device uses a separate rendering method for RGB color values that represent pure shades of gray. |
| RollFedMedia boolean | If the value of RollFedMedia is <i>true</i> , the media is roll fed. Note that the matching criterion for the PageSize parameter differs for roll-fed and non-roll-fed media (see the PageSize page device parameter in this table.) |
| SeparationColorNames | |
| array | This parameter specifies those Separation color spaces that the device supports. This array can contain either names or strings, for example, [/ Pink /Green] or [(Pink) (Green)] or [/ Pink (Green)]. |

If the name used in a [/Separation name ...] **setcolorspace** operation is included in this array, that colorant will be used, rather than the alternate color space. Any other color will be mapped to one or more of the named colors through the alternate color space and tintTransform parameter of the **setcolorspace** operator. This is described in section 4.8.4 of the *PostScript Language Reference Manual, Second Edition.*

The names of the colorants of the native color space are included implicitly, regardless of the contents of the array. Thus:

- for /DeviceCMY, the empty array [] is equivalent to [/Cyan /Magenta /Yellow].
- for /DeviceCMYK, the empty array [] is equivalent to [/Cyan /Magenta /Yellow /Black].
- for /DeviceRGB, the empty array [] is equivalent to [/Red /Green /Blue].
- for /DeviceRGBK, the empty array [] is equivalent to [/Red /Green /Blue /Black].
- for /DeviceGray, the empty array [] is equivalent to [/Gray].

SeparationOrder array If separations are being made, this parameter specifies that they be produced in the order given by the array of color names (where an array can contain either names or strings, such as [/Cyan /Magenta] or [(Cyan) (Magenta)]). Legal values are the names of the colorants of the native color space, as well as any additional names specified by SeparationColorNames.

> A separation will be produced for each occurrence of a name; multiple occurrences will produce multiple separations. No separations will be produced for colors whose names are not given, regardless of their appearance in **SeparationColorNames**. The named separation color space is defined (as opposed to reverting to the alternative color space), but the output for that separation is discarded when a certain color name is not given.

> An empty array [] requests that separations for all colors of the native color space, as well as all colors requested by **SeparationColorNames**, be produced in an unspecified order.

When not making separations, some devices may use **SeparationOrder** to determine the colorants and the order in which they are to be applied to the composite image.

| Signature | boolean | If <i>true</i> , the job will be "signatured." That is, pages of a document will be arranged so that, when folded, the pages will be in the right order. How signaturing is performed is device-dependent. On some devices, the engine may provide the resources (memory, disk space) to signature the job. On other devices, the interpreter may have to reorder the virtual pages in order to deliver the pages to the engine in the correct order. In the latter case, a Signature value of <i>true</i> implies that the interpreter must store the results of executing the page description for multiple pages in order to deliver the pages correctly ordered. This use of Signature is supported by relatively few products and is subject to resource limits in products that do support it. |
|---------------|------------|--|
| SlipSheet | integer | This parameter requests that slip sheets (slip sheet media selection is product- specific) be inserted. There is no way to render a slip sheet (the imageable area gets set to a zero-area region); the engine is simply told when to insert it. For example, a slip sheet can be a colored sheet of paper that visually separates multiple copies. A slip sheet may go through the fuser or a separate paper path. Compare with the description of InsertSheet above. |
| | | Slip sheets will be inserted at specific times indicated by an integer code: |
| | | Do not insert slip sheets. Insert slip sheet at device deactivation. Insert slip sheet at the end of the job. Insert slip sheet at the end of the set. Insert slip sheet after each showpage or copypage. See the descriptions of Collate and Jog in section 4.11.3 of the <i>PostScript Language Reference Manual, Second Edition</i> , for a description of the above terminology. |
| Staple | integer | This parameter requests that the job be stapled. The job will be stapled at a specific time indicated by an integer code: |
| | | 0Do not staple.1Staple at device deactivation.2Staple at the end of the job.3Staple after each set.4Staple after each showpage or copypage.See the descriptions of Collate and Jog in section 4.11.3 of the PostScriptLanguage Reference Manual, Second Edition, for a description of the above |
| | | terminology. |
| StapleDetails | dictionary | This dictionary describes product-specific details related to how a document is to be stapled. For more information on Details dictionaries, see section 2.1, "Details Dictionaries." |

| TraySwitch | boolean | If <i>true</i> , automatic tray switching is provided. This option is offered by some devices with multiple input trays. When one input tray runs out of media, another tray with the same type of media can be used automatically, without alerting you that the printer is out of media. |
|------------|---------|--|
| | | Tray switching can take place between any of a printer's trays as long as they have the same characteristics (for example, PageSize , MediaColor and so forth) as the selected tray. These alternative trays and their priorities are a product-dependent feature. They do not depend on the Priority array; however, the Priority array may be used for this purpose. |
| Trim | integer | This parameter requests that the job be trimmed. The job will be trimmed at a specific time indicated by an integer code: |
| | | Do not trim. Trim at device deactivation. Trim at the end of the job. Trim after each set. Trim after each set. Trim after each showpage or copypage. See the descriptions of Collate and Jog in section 4.11.3 of the <i>PostScript Language Reference Manual, Second Edition</i> , for a description of the above terminology. |

Table 2.2 describes changes to the **PageSize** entry in the **Policies** page device dictionary.

| Key | Туре | Semantics |
|----------|---------|--|
| PageSize | integer | This parameter specifies the recovery policy to use when the PageSize cannot be matched (within a tolerance of 5 units) with any available media. The policy values 0-6 are described in Table 4.14 in section 4.11.5, "Policies," in the <i>PostScript Language Reference Manual, Second Edition.</i> The new policy value 7 has been added since the publication of the manual. |
| | 7 | Disable media selection altogether and impose the requested PageSize on the previously selected medium without adjusting it in any way. That is, set up the page device as if the selected medium were of the requested size, ignoring the medium's actual size. However, if the requested PageSize is not within 5 units of any one of the page sizes supported by the product, the product should reject PageSize with policy 7 and a configuration error will result. The manner in which the page image will be positioned on the medium is product-dependent and unpredictable. |

 Table 2.2 PageSize entry in the Policies dictionary

When the **PageSize** policy is 7, it takes effect during every execution of **setpagedevice**. This is unlike all other policies, which take effect only if a request cannot be satisfied.

This policy exists solely for use in the emulations of certain Level 1 compatibility operators that perform media selection and page device setup separately. **PageSize** policy 7 should never be used in a Level 2 application. Its semantics violate the Level 2 page device model, and documents using it are not portable.

2.1 Details Dictionaries

Certain page device features have many variables which determine precisely how the feature functions; these variables may be quite different on different products. Such a feature is enabled or disabled by a primary page device entry, while the exact way in which the feature functions is determined by secondary entries in a **Details** dictionary page device entry. This allows an application that is not knowledgeable about the details of the feature to enable and disable it, while more sophisticated utilities can be used to configure the details separately.

An example of this is the stapling feature. Many applications will want to either enable or disable stapling with the assumption that the number, location and orientation of the staples has been configured correctly. The nature of the configuration will be dependent on the printing device. For example, for some engines it may be possible to specify an arbitrary staple location on the sheet, while on others, staples may be placed only in the four corners.

Primary page device entries for such features are either booleans or integers. If the value is a boolean, then the feature is enabled if the value is *true* and disabled if the value is *false*. If the value is an integer, the feature is disabled if the value is zero. The non-zero values enable the feature in different ways that are consistent across all products. For example, the binding feature can be enabled for binding at the end of device deactivation, at the end of a job, at the end of each set or at each **showpage** or **copypage**.

A consistent naming convention is used for **Details** dictionaries. The name of the dictionary is the name of the primary key with "**Details**" appended. For example, if the **Staple** feature is present and has a details dictionary, this dictionary is named **StapleDetails**.

A **Details** dictionary will be present for a given feature on a given product only if additional information beyond that of the primary entry is needed to control it. For example, a product supporting a postrendering enhancement feature that can only be enabled or disabled without further control will not have a **Details** dictionary for this feature. Such a **Details** dictionary would be present on a printer with more configurable postrendering enhancement. Applications which are simply enabling and disabling a feature should never reference a **Details** dictionary. More sophisticated applications intentioned to control a **Details** dictionary should never assume that one is present unless the exact nature of the printing device on which they are executing is known.

During the execution of **setpagedevice**, the entries in any **Details** dictionary are checked to be syntactically correct only if the **Type** value matches what is expected by the printing device. If the **Type** key is not specified in the **Details** dictionary, an **undefined** error will result. When the **Type** value is a number not known by the printing device, policy is consulted. When the **Type** value is known, the validity of the values within the **Details** dictionary are only checked if the feature will be enabled for the page device in effect as a result of **setpagedevice**. As with all page device entries, syntactically incorrect settings result in appropriate PostScript language errors (for example, **typecheck**) and invalid values result in policy being consulted.

The Type Entry

Every **Details** dictionary has a **Type** entry whose integer value completely determines how the **Details** dictionary entries affect the feature. That is, if two different products have **Details** dictionaries for the same feature and the **Type** entry is the same for each, then the dictionaries will have exactly the same named entries and the syntax and semantics of each entry will be the same. This allows an application, based solely on the value of the **Type** entry, to change entries in a **Details** dictionary for a feature.

If **Details** dictionary entries are being set, whether the new dictionary overwrites the current one or is merged with it, is determined by the **Type** entry. The criteria for merging versus overwriting is product-dependent. **Details** dictionaries and their associated **Type** entries are registered by Adobe.

Table 2.3 describes some of the **CollateDetails** keys being used in products; a complete description of available keys for a given product will be provided by the OEM.

| Key | Туре | Semantics |
|----------|---------|--|
| ProofSet | boolean | If <i>true</i> , the initial copy of a collated job will be printed before remaining copies are output. The printer will remain in a "hold" mode until some product-specific action is taken, such as aborting or printing the remaining copies. |

 Table 2.3 CollateDetails parameters

TypeintegerIdentifies the type of CollateDetails dictionary. A given type of
CollateDetails dictionary can contain a specific set of keys whose values are
interpreted in a particular way. Different dictionary types are independent,
and a given product supports only certain specific types.

Table 2.4 describes some of the **PostRenderingEnhanceDetails** keys being used in products; a complete description of available keys for a given product will be provided by the OEM.

| Key | Туре | Semantics |
|--------------|---------|---|
| REValue | integer | This parameter provides a range of values for rendering enhancement. A value of zero reflects the least (or no) amount of enhancement. |
| PrintQuality | integer | This parameter provides a range of output quality levels as a positive integer. A value of zero reflects the lowest or draft quality. |
| Туре | integer | This parameter identifies the type of PostRenderingEnhanceDetails dictionary. A given type of PostRenderingEnhanceDetails dictionary can contain a specific set of keys whose values are interpreted in a particular way. Different dictionary types are independent, and a given product supports only certain specific types. |

 Table 2.4 PostRenderingEnhanceDetails parameters

2.2 DeviceRenderingInfo Dictionaries

Certain products must be able to specify their own device rendering parameters, and these parameters may be quite different on different products. Unlike **Details** dictionaries, these parameters are applied as needed for rendering to occur and are not disabled by a primary page device entry.

During the execution of **setpagedevice**, the entries in the **DeviceRenderingInfo** dictionary are checked for syntactical correctness only if the **Type** value matches what is expected by the printing device. If the **Type** key is not specified in the **DeviceRenderingInfo** dictionary, an **undefined** error will result. When the **Type** value is a number not known by the printing device, policy is consulted. As with all page device entries, syntactically incorrect settings generate PostScript language errors (for example, **typecheck**) and invalid values result in policy being consulted.

The Type Entry

Every **DeviceRenderingInfo** dictionary has a **Type** entry whose integer value determines how the dictionary entries affect the rendering capability. Thus, if two different products have **DeviceRendeirngInfo** dictionaries with the same **Type**, then the dictionaries have exactly the same named entries, and the

syntax and semantics of each entry will be the same. This allows an application, based solely on the value of the Type entry, to change entries in a DeviceRenderingInfo dictionary for the rendering capability.

Table 2.5 describes some of the DeviceRenderingInfo keys being used in products; a complete description of available keys for a given product will be provided by the OEM.

| Key | Туре | Semantics |
|-------------|---------------|---|
| ValuesPerCo | olorComponent | |
| | integer | This parameter specifies the number of values each color component may have, or in the monochrome case, the number of gray levels. |

 Table 2.5 DeviceRenderingInfo parameters

| AntiAlias | boolean | When <i>true</i> , this parameter enables the antialiasing feature where available. | | |
|-----------|---------|---|--|--|
| | | Currently this requires ValuesPerColorComponent to be greater than 1 and | | |
| | | for ColorBurst TM to be present. | | |
| | | | | |

| Туре | integer | Identifies the type of DeviceRenderingInfo dictionary. A given type of | |
|------|---------|---|--|
| | | DeviceRenderingInfo dictionary can contain a specific set of keys whose | |
| | | values are interpreted in a particular way. Different dictionary types are | |
| | | independent, and a given product supports only specific types. | |

2.3 PostScript Language Interface to Fax

This section is intended for use by programmers who are building PostScript language drivers and utility software to work with PostScript fax printers. PostScript language drivers create pages to be printed and sent via fax, and consequently need to know how to create PostScript fax jobs in addition to PostScript language print jobs.

PostScript fax printers require utility software on the host computer to set variables in the printer, such as time-of-day, number of rings to answer on, speaker settings, and so on. These settings persist across multiple fax jobs and multiple users. Programmers developing utility software need a language interface to read and write this data.

The description of the PostScript language interface to fax is broken down into two major sections.

"PostScript Language Interface to Fax," section 2.3, describes the interface which controls individual fax jobs. "Some Sample Fax Jobs," section 2.3.7 presents several example raster and PostScript fax jobs.

• "The Fax Environment Interface," section 3.6, describes the device parameters and administrative resources needed to set, control and examine the fax environment shared by all jobs and all users connected to the fax printer.

2.3.1 The Fax Job Interface

PostScript fax printers may send faxes in two different ways: they may send raster images, and they may send PostScript language files. Raster images may be received by any ITU (International Telecommunications Union) Group 3 fax machine. PostScript language files may only be received by suitably equipped machines. The PostScript language interfaces for these two different, but related, methods are described in sections 2.3.2, "Sending Raster Images," and 2.3.3, "Transmitting PostScript Language Files." Common to both is a collection of dictionary keys which contain information, such as telephone numbers, necessary to carry out the fax operation. These keys are described in section 2.3.4, "The Fax Options Dictionary Keys."

Cover sheets, transmission reports and page captions are traditional elements of fax communication. The job interface makes it possible to generate these items. This is described in section 2.3.5, "CoverSheet, Confirmation and PageCaption Procedures."

Fax Job Transmissions

Fax job transmissions can be made to single or multiple destinations.

A fax transmission in raster form to a single destination will be made in a single call if there is sufficient storage to hold all of the raster pages of the job. However, the transmission may be broken into multiple calls if there is not sufficient storage. If the storage for the raster pages is exhausted, then a call will be made before rasterization is complete. Transmission and rasterization will then take place simultaneously. If transmission succeeds in sending all prepared pages before rasterization of the job is finished, the call will end. A subsequent call will be made either when all of the rasterization is done or when storage is again exhausted. Thus, a transmission may be broken into multiple calls. It is also possible that when transmission and rasterization are taking place simultaneously, rasterization keeps up with transmission. In this case, this transmission will be the last call for the job.

If the storage in use is disk storage, there will typically be sufficient storage for all of the raster pages of a job and the fax will be transmitted in a single call. It is possible to request that a transmission take place at a particular time. These delayed transmissions, of course, are made with a single call. Since the pages of a raster job are prepared when the job is submitted, all of the pages of a delayed raster transmission must fit in storage otherwise the job will fail.

The transmission of a PostScript language file to a single destination is always made in a single call. This call takes place only after the entire file is in storage. If the file will not all fit in storage, the job will fail.

The transmission of raster files and PostScript language files to multiple destinations is described in "Broadcast Transmission of Faxes," section 2.3.6.

2.3.2 Sending Raster Images

PostScript language files can be sent as raster images to ITU Group 3 fax machines by selecting /Fax as the current page device with the **setpagedevice** operator:

<</OutputDevice /Fax other key-value pairs >> setpagedevice

With a call to **setpagedevice**, one of three cases is possible:

- A new page device is established that does not change the value of OutputDevice in the current page device. In this case, entries in the new page device which are not specified in the argument dictionary to setpagedevice are inherited from the current page device.
- A new page device is established when there is no current page device. In this case, entries in the new page device which are not specified in the argument dictionary to **setpagedevice** are initialized to productdependent default values.
- 3. A new page device is established that changes the value of OutputDevice in the current page device. In this case, entries in the new page device are not inherited from the current page device; rather, the entries in the new page device which are not specified in the argument dictionary to setpagedevice are initialized to product-dependent default values.

When the **OutputDevice** is /Fax, one of the entries in the page device dictionary is the **FaxOptions** dictionary. Values in the **FaxOptions** dictionary, if any, supplied as part of the argument dictionary to **setpagedevice** are merged to one level into the **FaxOptions** dictionary held in the page device. This is similar to the treatment of **InputAttributes** and **OutputAttributes**. Section 2.3.4, "The Fax Options Dictionary Keys," describes the entries found in the **FaxOptions** dictionary and also lists typical default values.

If the call to the **setpagedevice** operator does not change the **OutputDevice**, (case 1 above) then the **FaxOptions** dictionary before and after the merge of the argument dictionary is considered. If the **FaxOptions** dictionary has been changed in any way, then it is assumed that this is a new transmission; the previous one is finished (cover sheets are generated, the phone call is queued, and so forth) and a new transmission context is started. The reliable technique is to establish all the **FaxOptions** during the first call to **setpagedevice** that has the **OutputDevice** set to /Fax.

The FaxOptions DialCallee Key

One of the entries in the **FaxOptions** dictionary, the **DialCallee** key, contains the phone number for the fax machine to call. If the **DialCallee** key has a *null* value, the fax transmission cannot proceed, and a **typecheck** error will be raised. The **DialCallee** key is described in greater detail in section 2.3.4.

If entries in the new page device are initialized to product-dependent default values (see cases 2 and 3 above), then the argument dictionary must contain an entry for **FaxOptions**, which in turn must contain a value for the **DialCallee** key. If the **FaxOptions** dictionary does not contain a value for the **DialCallee**, it will be assigned the product-dependent default value (a *null*). Fax transmission cannot proceed using a *null* value as the phone number to call and a **configurationerror** will be raised.

2.3.3 Transmitting PostScript Language Files

It is possible to transmit jobs as PostScript language files between consenting PostScript fax printers. A job may be sent in PostScript language form by using the **faxsendps** operator found in the **FaxOps ProcSet** instance:

file OptionsDict
/FaxOps /ProcSet findresource /faxsendps get exec

OptionsDict is an argument dictionary consisting of a set of **FaxOptions** keys. Two entries in this argument dictionary control the transmission of jobs as PostScript language files. These are **RevertToRaster** and **PostScriptPassword**. The %Fax% device's **ReceivePostScript** and **PostScriptPassword** parameters (see Table 3.41 on page 153) control the receipt of PostScript language jobs by a fax printer.

file is typically **currentfile**, representing the remainder of the current job. The **faxsendps** operator will either send this file to the remote printer to be executed as a PostScript language job, or execute it locally producing a raster fax. The following four steps describe how this is done.

1. The file is read with the contents being saved internally. This continues until end-of-file (EOF) is reached or until fax storage is all used up.

If there is not sufficient storage to hold the entire file, the **RevertToRaster** key in the *OptionsDict* dictionary is consulted. If **RevertToRaster** is *false*, the job fails and the message "Storage to assemble PostScript transmission exhausted" will be sent to %stdout. If it is *true*, then the local machine will execute the equivalent of

<< /OutputDevice /Fax /FaxOptions OptionsDict >> setpagedevice file cvx exec

resulting in a raster image fax transmission. The process terminates here, and steps 2 through 4 do not occur.

- 2. The **DialCallee** phone number in the *OptionsDict* dictionary is dialed and the receiver queried regarding its willingness to receive PostScript language files from the sender. The **PostScriptPassword** from the **FaxOptions** dictionary may be used in this process.
- 3. If the receiver is willing, the contents of the file saved internally, as well as any remainder of the file not yet read into the fax/printer, will be sent to the remote machine.
- 4. If the receiver is not willing, the sending machine hangs up.RevertToRaster from the *OptionsDict* is consulted. If it is *true* then the local machine will execute the equivalent of

```
<</OutputDevice /Fax /FaxOptions OptionsDict>>
setpagedevice
cvx exec
```

resulting in a raster image fax transmission. If **RevertToRaster** is *false*, no transmission will occur. The job will end and the message "Callee rejected PostScript transmission" will appear in the log.

2.3.4 The Fax Options Dictionary Keys

Both the **FaxOptions** dictionary and the argument dictionary passed to the **faxsendps** operator contain identical keys specifying the information used to direct a fax transmission. Keys in the **FaxOptions** dictionary can only be manipulated using the **setpagedevice** operator. Keys in the argument dictionary passed to the **faxsendps** operator do not affect the values in the **FaxOptions** dictionary; rather, the argument dictionary controls file transfer.

The **FaxOptions** and **faxsendps** argument dictionaries provide a number of ways of customizing fax jobs. Information in the dictionaries is placed on cover sheets and transmission reports and is recorded in logs. Procedures in

the dictionaries are used for page captions, cover sheets and transmission reports. Other values in the dictionaries control broadcast, delayed transmission and high-resolution capabilities.

Table 2.6 on page 36 lists all of the keys present in the **FaxOptions** and **faxsendps** argument dictionaries. Only these keys may be present. For each key, the allowed type of the associated value and typical default values are listed.

As described above, if there is no current page device or the new page device's **OutputDevice** is different from that of the current page device when **setpagedevice** is executed, the **FaxOptions** dictionary initially contains the keys listed below with their associated default values. Merging of the **setpagedevice**'s argument dictionary then takes place. For the **faxsendps** operator, keys not present in its *OptionsDict* argument dictionary are treated as if their product-dependent default values were given.

| Table 2.6 | Fax of | options | dictionary | entries |
|-----------|--------|---------|------------|---------|
|-----------|--------|---------|------------|---------|

| Key | Туре | Semantics | | |
|-------------------|----------------|--|--|--|
| | | This key indicates the human-readable telephone number of the callee fax machine. The value of CalleePhone is used for the Confirmation , CoverSheet and PageCaption procedures. It differs from DialCallee primarily in that it omits or alters routing prefixes and suffixes. For example, the Swiss number in the example under DialCallee might be written here (0041-5-55-55-55732) or (CH 5-55-55732). If the value of CalleePhone is <i>null</i> , the value of DialCallee is used. | | |
| CallerID | string or null | The ID is defined by the ITU (1988) fax protocol and is a string of up to 20 characters which the caller uses to identify himself or herself to the callee. If it has a <i>null</i> value (the default), then the value of ID from the %Fax% device parameter set will be used (see Table 3.41 on page 153). If ID is not set, then the string returned by the system parameter PrinterName will be used. If this string is greater than 20 characters, then the left-most 20 characters will be used. | | |
| CallerPhone | string or null | This key indicates the human-readable telephone number of the caller fax machine. | | |
| Confirmation | | | | |
| procedure or null | | This key prints a confirmation sheet (on the local sending print mechanism) for this job. The Confirmation procedure is executed when the fax job has finished and the transmission, if any, has completed. You can omit confirmation reports (by setting Confirmation to <i>null</i>) or customize them (by providing your own procedure). You may, for example, want to print a report only if there is an unusual printer status. | | |

| | The Confirmation procedure must explicitly call the showpage operator to print the page. This allows confirmation to be sent to the host computer instead of being printed. Therefore, if an alternate definition of the confirmation report is to print upon job completion, the procedure definition must include a call to showpage . The details of writing these procedures are given in section 2.3.5, "CoverSheet, Confirmation and PageCaption Procedures." | | |
|-------------------------------|--|--|--|
| | The default value depends on the value of the %Fax% parameter DefaultConfirmOn . If DefaultConfirmOn is <i>true</i> (see Table 3.41 on page 153), then the default value is | | |
| | {/DefaultConfirmation faxopsexec} | | |
| | which provides a simple, generic report. If DefaultConfirmOn is <i>false</i> , then the default value of Confirmation is <i>null</i> . | | |
| Note | The faxopsexec operator is one of the operators in the FaxOps ProcSet. | | |
| Copies | | | |
| array of dictionaries or null | This array of dictionaries provides a means by which the same raster or PostScript language file may be broadcast to multiple recipients. The only keys allowed in these dictionaries are the same ones allowed in the FaxOptions dictionaries (except that Copies may not be present). Each dictionary from the array is merged with the original FaxOptions dictionary (without the Copies entry) and used to direct the "mailing" of the common body of the fax to a different recipient. Where the same key is defined in both dictionaries, the value from the Copies element takes precedence. For more information on this broadcast facility and a discussion of some of the details and exceptions to this dictionary merging, see section 2.3.6, "Broadcast Transmission of Faxes." | | |
| CoverNote | | | |
| array of strings or null | This key passes information to the CoverSheet procedure. This information is intended to be a quick note on the cover sheet. It could also be used for the entire message if the fax consists of only a cover sheet. | | |
| CoverSheet | | | |
| procedure or null | This PostScript language procedure generates cover sheets for the document. Fax documents are often preceded (and occasionally followed) by cover sheets. These serve some of the same purposes as envelopes for normal mail. They specify to whom the document is to be delivered, how he or she might be found, who claims to be the sender, what to do if the document is found to be incomplete, and so on. You can define CoverSheet as a PostScript language procedure that produces a customized page. The details for writing these procedures are given in section 2.3.5, "CoverSheet, Confirmation and PageCaption Procedures." | | |

| | | Sometimes the PostScript language job will contain all of the pages that the sender wants the recipient to receive. For example, a one-page letter that contains an inside address and a return address may not require a cover sheet as well. Whenever CoverSheet is defined as <i>null</i> , the fax software will not generate cover pages. The default value for this key depends on the %Fax% parameter DefaultCoversOn (see Table 3.41 on page 153). If this parameter is <i>true</i> , then the default is ${/DefaultCoverSheet faxopsexec}$ | | |
|----------------|---------|---|--|--|
| | | | | |
| | | which will generate simple cover sheets using Sender , Recipient , and other optional values from the FaxOptions dictionary. If the parameter is <i>false</i> , the default value will be <i>null</i> . | | |
| | | The CoverSheet procedure should not include a showpage operator. showpage is called automatically after the CoverSheet procedure is invoked. | | |
| CoverSheetOnly | boolean | This key indicates that it is all right to send an "empty" job. If this boolean is <i>false</i> and the PostScript language job produces no pages, then no phone call is made and nothing is sent. If this boolean is <i>true</i> and CoverSheet is non- <i>null</i> , then the page generated by the cover sheet procedure is sent in any case. The default value is <i>false</i> . | | |
| DialCallee | string | This key indicates the phone number of the fax machine to call. This string will be sent to the telephone autodialer in the fax printer. It consists of a sequence of the following characters: | | |
| | Note | P Begin pulse dialing (initial default). T Begin DTMF (Dual Tone Multi-Frequency, in other words, Touch-Tone) dialing. 0-9 Send signal digit to telephone exchange. * # Send DTMF symbol to telephone exchange. , Pause — see note below. W Wait for dial tone. others Ignore. A comma internal to a dialing string will cause dialing to pause for 2 seconds before proceeding. A comma at the end of the string will cause the system to pause for up to 10 seconds (more) waiting for the call to make its way through all switches involved and a connection to be made. This can be necessary, for example, when making international calls in which the time elapsed before ringing starts is considerably longer than with domestic calls. In certain countries, limits may automatically be placed on how much of a delay is actually possible at the end of dialing. Thus, the final commas should be viewed as requests rather than absolute commands. | | |

| | For example, to dial a Swiss fax machine from a private branch exchange in the USA, you might use the string: | | | |
|--------------------------------|---|--|---|--|
| | (T9,011-41-5-55-55-55732#) | | | |
| | international contains the s companies as | switching from suffix #, which a signal that al | ns a routing prefix (T9,011) to establish tone, the PBX (Private Branch Exchange). It also is used by most American telephone operating l digits have been sent and switching should s string has a maximum length of 100 characters. | |
| ErrorCorrect boolean | The receiving attempt to su | g machine must cceed. If the rec | ction should be attempted in the transmission. be capable of error correction in order for the every does not have the capability, the without it. The default value is <i>true</i> . | |
| FaxType integer or null | - | | e actual page contents are prepared and n integer, it should be 0 or 1: | |
| | 0 1 | | ITU Group 3 resolution. Group 3 resolution. | |
| | 100 lines per transmission evolve, other with FaxTyp DefaultReso | inch; if 1, the y time will be co integers may tr e is <i>null</i> , then the | transmitted y-resolution will be approximately r-resolution will be twice as fine (and the rrespondingly longer). As the ITU standards igger other modes. If the value associated he value of the %Fax% device parameter s 0 or 1, will be used to select the resolution b. | |
| HostJobID integer | track the prog transmission various stage included in e (see Table 5. | gress of those jo logs and it is al s of processing ach dictionary j | gged with identifiers that can then be used to obs. The value of the key is saved in the so carried with a job as it progresses through the and transmission. The value of this key is blaced on the stack by the transmitjobsforall operator from the FaxAdminOps ProcSet s 0. | |
| MailingTime | | | | |
| array of integers or null | rray of integers or null This key indicates when the fax message is to be trai example, to send documents at night when phone rai an array of integers with entries as follows: | | | |
| | Index | Meaning | Values | |
| | 0 | Year | [1980-2079] | |
| | 1 2 | Month Day | [1-12] [1-31] | |

| | | job submissi are only poss | on will be used, | [0-23] [0-59] [0-59] e (the default) associated with it, then the time of d, meaning "send immediately." Delayed mailings hine has sufficient storage (disk or RAM) to save e sent. | |
|-------------------|-----------------------|--|--|--|--|
| MaxRetries | integer or null | This key indicates how many additional tries after the first should be made before giving up on the transmission of a fax message. Attempts can fail, for example, because of a busy or no-answer when the call is placed. If the value is <i>null</i> , then the value used is given by the %Fax% parameter DefaultRetryCount (see Table 3.41 on page 153). The maximum value is 100. If an attempt is being made to send a PostScript language file and the job reverts to raster, the count of the number of failed calls, in effect, is reset to 0. This is because reverting is equivalent to submitting a new job. | | | |
| nPages | integer or null | exclusive of transmitting transmission number of pa will be used. | automatically g machine has no starts (and the o ages will not be | ation's estimate of the number of pages in the job generated cover sheets. In some cases the ot processed the complete job before the cover sheet must be sent). In this case, the known to the printer, so if nPages is provided, it <i>cull</i> (the default) then the cover sheet will list an | |
| PageCaption pi | n rocedure or null | transmitted f name, the rec procedure sh makes alterat not occur if F PageCaption PageCaption | ax pages. Typic cipient's name, a ould not call the tions to the exis PageCaption is n procedure, see Procedures." | occedure generates information lines on the top of cally, such information will contain the sender's and the current page number. The PageCaption the showpage operator since the procedure only sting page image. The generation of captions will so <i>null</i> . For more information on the interface to a the section 2.3.5, "CoverSheet, Confirmation and bey depends on the %Fax% parameter, | |
| | | DefaultCapt | | ble 3.41 on page 153). If this parameter is <i>true</i> , | |
| | | {/Defaul | tPageCaption | n faxopsexec} | |
| | | If DefaultCa | ptionOn is <i>fals</i> | se, then the default value is <i>null</i> . | |

PostScriptPassword

| string or null | This parameter specifies a password to use in gaining permission from the callee to transmit the fax job as a PostScript language file. This entry is used only by the faxsendps operator. The default is <i>null</i> , which means that no password is being supplied. See section 3.6.2, "The %Fax% Device," for a description of how this password is used. |
|------------------------------------|--|
| ProcInfo dictionary or null | This dictionary may be used to supply any number of additional application- specific key-value pairs. These key-value pairs are used to convey variable information for application-defined cover sheets, confirmation reports and page captions. |
| RecipientID string or null | This key contains a string that uniquely identifies the recipient within the organization (at that fax number). It is intended to be computer readable and usable for subsequent electronic delivery of the fax message within the receiver's organization. If this value is <i>null</i> , a string of nulls will be used. This string is placed in the Adobe Non-standard Facilities frame and becomes the EmailDest that the receiver logs. It also becomes the string placed in the subaddress frame when generated. |
| RecipientLanguage | |
| string or null | The value is the name of the natural language to use when preparing cover sheets and page captions. If the value is <i>null</i> or a translation dictionary for the named language cannot be found, the value of the %Fax% device parameter LocalLanguage will be consulted. If there is a translation dictionary for the named language it will be used, otherwise the one for English will be used. See section 5.8.2 on page 209 for more information on translation dictionaries. |
| RecipientMailStop | |
| string or null | This key contains information helpful for hand delivery of the fax message. For example, Mail Stop 23A, Bldg. 19. |
| RecipientName | |
| string or null | This key indicates the document's intended recipient; for example, Dr. John Doe. A <i>null</i> value for RecipientName causes the software to seek an alternative non- <i>null</i> value to store in the job log. The first alternative is to use the value of RecipientOrg . If RecipientOrg also has a <i>null</i> value, then the value of CalleePhone is used. If CalleePhone also has a <i>null</i> value, then the value of DialCallee is used. The default value is <i>null</i> . |
| RecipientOrg string or null | This key indicates the recipient's company or organization name. This value is also stored in the job logs. The fall back sequence is RecipientName and then DialCallee . |

RecipientPhone

| string or null | This key indicates the recipient's voice telephone number. It is not the same as DialCallee , which is the fax phone number. The RecipientPhone is used for custom cover sheets. for example, that would give routing instructions to an attendant on the fax receiving end. As with RecipientName , if the value associated with this key is <i>null</i> , fall backs are sought to store in the log. The fall back sequence is CalleePhone and then DialCallee . The default value is <i>null</i> . |
|---------------------------------|--|
| Regarding string or null | This key passes information to the CoverSheet procedure. This string would typically be used to add a "Subject" line to the cover page. |
| RetryInterval integer or null | This key is a positive integer that specifies the number of minutes to wait before retrying to send a fax that failed. If the value is <i>null</i> , then the value is determined by the %Fax% device parameter DefaultRetryInterval (see Table 3.41 on page 153); the maximum value is 60 minutes. |
| RevertToRaster boolean | This entry is ignored by the setpagedevice operator but used by the faxsendps operator to decide what to do when the receiving machine refuses to accept a PostScript language transmission. If <i>true</i> , the PostScript language job will be imaged locally and a rasterized fax transmission will be made instead. If <i>false</i> , no transmission will occur. The default value is <i>true</i> . |
| SenderID string or null | This key contains a string that uniquely identifies the sender within the organization (at that fax number). |
| SenderMailStop | |
| string or null | This key contains information helpful for hand delivery of a return fax message. For example, Mail Stop 43A, Bldg. 2. |
| SenderName string or null | This key indicates the document's sender; for example, Dr. Jane Green. A <i>null</i> value for SenderName causes the software to seek an alternative non- <i>null</i> value to store in the job log. The first alternative is to use the value of SenderOrg . If SenderOrg has a <i>null</i> value then CallerID is used. If this too is <i>null</i> , then the value of the %Fax% device parameter ID is used. |
| SenderOrg string or null | This key indicates the sender's company or organization name. If SenderOrg is <i>null</i> , then the value of SenderName is used. If SenderName is <i>null</i> , the value of the %Fax% device parameter ID is used (see Table 3.41 on page 153). |
| SenderPhone string or null | This key indicates the sender's voice telephone number. |

TrimWhitebooleanIf TrimWhite is *true* when preparing a raster transmission, then white space at
the top and bottom of pages will be removed before the pages are transmitted.
This can result in shorter phone calls but may produce a mixture of page
lengths. The default is *false*.

2.3.5 CoverSheet, Confirmation and PageCaption Procedures

The **CoverSheet**, **Confirmation** and **PageCaption** procedures in the options dictionary can be used to customize individual fax jobs. If these are not given, default procedures will be used. The default procedures are contained in a writable **ProcSet** instance named **FaxDefaultProcs**. By redefining entries in this **ProcSet** instance outside the server loop, it is possible to change the default report procedures. Initial VM is built with this **ProcSet** instance pointing at the product's built-in procedures.

The report procedure entries contained in FaxDefaultProcs are:

| Key | Initial Value |
|----------------------|---|
| DefaultCoverSheet | {/InternalDefaultCoverSheet faxopsexec} |
| DefaultPageCaption | {/InternalDefaultPageCaption faxopsexec} |
| DefaultConfirmation | {/InternalDefaultConfirmation faxopsexec} |
| DefaultReportJobList | {/InternalReportJobList faxopsexec} |

The last item here, **DefaultReportJobList**, is the procedure behind the **reportjoblist** operator from the **FaxAdminOps ProcSet** (see section 3.6.4). Activity reports are produced using this operator.

For more information on the **FaxDefaultProcs ProcSet** instance, see section 5.8.2.

The **CoverSheet**, **Confirmation** and **PageCaption** procedures should make no change to the global state that would affect the subsequent printed appearance of the PostScript language job. These procedures are called with no parameters. However, there will be two dictionaries on the dictionary stack which provide the information required for these procedures to do their work.

The first dictionary is the **FaxOptions** dictionary. Since the **Confirmation** procedure may be run long after the fax job was processed and since the **OutputDevice** will have been set to **Printer** typically before this procedure is run, the dictionary provided to **Confirmation** is actually a copy of the **FaxOptions** dictionary from when the fax job was processed. This dictionary has the **PageCaption** and **CoverSheet** entries removed.

The second dictionary contains at least the key-value entries listed in Table 2.7.

| Table 2.7 Entries in the second dictionary used by CoverSheet, | Confirmation |
|--|--------------|
| and PageCaption | - |

| Key | Туре | Semantics | | | |
|--------------------|---------------------|---|--|--|--|
| CalleeID | string | This string is defined by the ITU (1988) fax protocol as a string of up to 20 characters with which the callee can identify himself to the caller. It is transmitted between the two stations when they first handshake with each other. It is not present in the dictionaries provided to the CoverSheet and PageCaption procedures. For multiple call transmissions, the value determined on the first phone call is used. | | | |
| CallLength | integer | This key provides the number of seconds that the transmission session lasted. It is not present in the dictionaries provided to the CoverSheet and PageCaption procedures. | | | |
| CoverType | integer | This key is only meaningful to the CoverSheet procedures. It has a value indicating the type of cover needed. | | | |
| | | 0Front cover1Back cover | | | |
| CurrentPageNo | integer | This is the number of the page currently being prepared. This value can be used for generating page captions. Cover sheets are not included in this running count. | | | |
| ErrorArray array | y of strings | This array describes particular error conditions. It is indexed by ErrorIndex . | | | |
| ErrorIndex | integer | This integer can be used to retrieve a string from ErrorArray describing the status of this job. | | | |
| IncludesFinalPag | ge boolean | This key indicates whether this session is the last and final transmission session for this job. If <i>true</i> , then this session includes the last page of the overall job; if <i>false</i> , it does not. For more information on transmission sessions, see InitialPage and LimitPage . | | | |
| InitialPage and Li | imitPage integer | This key determines which pages of an overall job have been or will be sent in this transmission. The job may get broken into more than one distinct transmission session due to errors on the telephone line, overruns or underruns, and so on. If cover pages are being generated, then each distinct transmission will have its own cover sheet. The two items here can be used by the cover page procedure to figure out how many pages are in a particular transmission and where they fall with respect to other transmissions (if any). InitialPage is the page number of the first page of the session less one. (That is, it is 0 if this transmission includes the first page of the job.) LimitPage is the total number of pages in this session and all preceding sessions of this job | | | |

| NumberOfCalls | integer | This key specifies the number of separate telephone calls used to make the transmission. It is not meaningful in the dictionaries provided to the CoverSheet and PageCaption procedures. | | | |
|---------------|---------------|--|---------|-------------|--|
| PagesSent | integer | This key specifies a count of the number of pages sent to the destination fax machine. It is not present in the dictionaries provided to the CoverSheet and PageCaption procedures. | | | |
| SendPostScrip | t boolean | This key indicates whether the job is a PostScript language file transmission. A value of <i>true</i> indicates that it is; <i>false</i> indicates that it is not. | | | |
| TimeSent arra | y of integers | This array contains date and time information. | | | |
| | | Index | Meaning | Values | |
| | | 0 | Year | [1980-2079] | |
| | | 1 | Month | [1-12] | |
| | | 2 Day [1-31] | | [1-31] | |
| | | 3 | Hour | [0-23] | |
| | | 4 Minute [0-59] | | [0-59] | |
| | | 5 | Second | [0-59] | |
| | | For confirmation reports, this is the time of the first call (of possibly many) made for the job. For cover sheets and page captions, this is the time the | | | |

PostScript language job was submitted and processed.

2.3.6 Broadcast Transmission of Faxes

The purpose of providing a broadcast capability for fax is to optimize throughput. For a raster fax, the common body is rasterized and compressed only once. For a PostScript language file transmission, the out-bound file is assembled only once. Then, in either case, the previously prepared material is transmitted multiple times—one copy to each different recipient specified in the **Copies** array. Thus, one requirement for a broadcast job to succeed is that there must be sufficient storage (RAM or disk) to hold all outgoing files that form the fax. Broadcast transmissions are not broken into multiple calls.

As described earlier, the entries in the **Copies** array are individually merged with the original **FaxOptions** dictionary or **faxsendps** argument dictionary to produce a sequence of new dictionaries which are used to direct the mailings. Where the same key is defined in both the original dictionary and the **Copies** element, the value from the **Copies** element takes precedence (except as noted in the following discussion).

When raster is being sent, most of the **FaxOptions** entries provide mailing information and thereby determine how the fax is sent; however, a few of the entries actually affect what is to be sent. For those entries which affect the

common pages to be sent, the values in the original **FaxOptions** dictionary prevail and the ones in the **Copies** dictionaries are ignored. The entries in this category are: **FaxType**, **TrimWhite** and **PageCaption**.

The **PageCaption** procedure designated by the original **FaxOptions** will be used to place captions on the common pages (or no captions, if that is desired). Two dictionaries are placed on the dictionary stack before calling the **PageCaption** procedure. One of these is a **FaxOptions** dictionary. If broadcast pages are being prepared, the original **FaxOptions** will be used. This means that accesses to items such as **RecipientName** and **RecipientPhone** will retrieve the values from this dictionary and not from any of the merged dictionaries. Thus, giving these keys values like (Distribution) or (Mailing List), makes sense if the **PageCaption** procedure will be using them.

If a raster is to be broadcast, individual cover sheets will be produced for each recipient, as determined by the **CoverSheet** procedures in the merged **FaxOptions** dictionaries. These cover sheets are imaged separately from the common pages and may contain recipient-specific information derived from the merged **FaxOptions** dictionaries.

When a PostScript language file is being broadcast and cover sheets are asked for, the first part of the file sent to each recipient contains code to reproduce a dictionary. The dictionaries are used by the receivers to create customized cover sheets specific to each receiver. The dictionaries which are coded up are derived from the merged dictionaries, not just the top level **FaxOptions** dictionary.

Different **Copies** entries may have different values for the **RevertToRaster** key, just as they may each have a different **PostScriptPassword**. When a job asks to broadcast a PostScript language file, that is all that is initially prepared. Transmission starts and proceeds until some recipient requires raster. At this point, rasterization and compression will begin. The phoning and transmitting of a PostScript language file continues at the same time. If other recipients are found which demand raster, they are recorded so that when the common rasterization is performed, a new phone call can be placed. Cover sheets are imaged separately, as needed.

The value of **nPages** in different **Copies** dictionaries may vary, although this would seem to be illogical. The value of **nPages** is irrelevant in the context of broadcast anyway since the entire job must be rasterized before any transmissions take place. It is only used if transmission must start before imaging is done.

CoverSheetOnly is another key whose values may vary. It may have different values in different dictionaries. However, this could mean that as a result of the broadcast, some recipients will get one page (a cover sheet) and others will not even be called.

2.3.7 Some Sample Fax Jobs

This section presents several example PostScript fax jobs. These examples show some of the major features of the job interface.

A Simple Example Sending a Raster File

This snippet of PostScript language code produces a cover page (if the value of the %Fax% parameter **DefaultCoversOn** is *true*; see Table 3.41 on page 153) and the document page on the fax machine answering the phone at 415-555-3710.

```
2 dict dup
begin
    /OutputDevice /Fax def
    /FaxOptions 10 dict dup begin
    /DialCallee (T9,1-415-555-3710) def
    /RecipientName (Joe Smith) def
    /FaxType 0 def
    end
    def
end
setpagedevice
% now comes the real document
/Bookman-Light findfont 20 scalefont setfont
100 400 moveto (Hello, world!) show
showpage
```

A transmission report will also be produced on the local printer.

An Example with User-Defined Procedures

This is an extension of the previous example, and shows the use of custom **Cover sheet**, **PageCaption** and **Confirmation** procedures.

```
2 dict dup
begin
    /OutputDevice /Fax def
    /FaxOptions 10 dict dup begin
    /DialCallee (T9,1-415-555-3710) def
    /RecipientName (Joe Smith) def
    % A simple coversheet
    /CoverSheet {
        /Times-Roman findfont
        40 scalefont setfont
        200 400 moveto
        (FAX Cover) show
    } def
```

```
% A different page caption
    /PageCaption {
      /Times-Roman findfont
      8 scalefont setfont
      % put caption at very top of page
      300 755 moveto
      (Communicate by Fax!) show
    } def
  % Confirmation report - prints locally
    /Confirmation {
      /Times-Roman findfont
      40 scalefont setfont
      200 400 moveto
      (Fax Transmission Report) show
      200 200 moveto
      (Pages: ) show
      % access one of the dictionaries
      PagesSent 5 string cvs show
      showpage
    } def
    end
  def
end
setpagedevice
% now comes the real document
/Bookman-Light findfont 20 scalefont setfont
100 400 moveto (Hello, world!) show
showpage
```

A Simple Example Sending a PostScript Language File

This example sends the same fax message as the first example, but does it by sending the PostScript language file instead of a rasterized image.

```
currentfile
10 dict dup begin
  /DialCallee (T9,1-415-555-3710) def
  /RecipientName (Joe Smith) def
  /FaxType 0 def
  /RevertToRaster true def
  end
/FaxOps /ProcSet findresource /faxsendps get exec
```

```
% now comes the real document
/Bookman-Light findfont 20 scalefont setfont
100 400 moveto (Hello, world!) show
showpage
```

Note If the fax machine being called is not willing to accept a PostScript language file (or if it requests a password, which the above code has not provided), the fax printer will hang up, image the page locally and then transmit the rasterized page with a second phone call.

2.4 Envelope Orientation in User Space

This section describes how default user space is oriented relative to the flap on an envelope. This discussion assumes that the **Install** procedure does not alter the default transformation matrix.

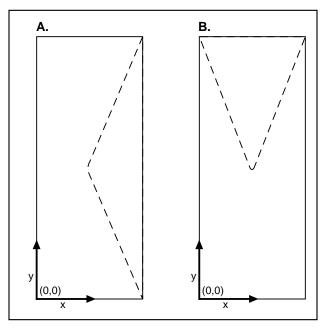
If the **PageSize** value is portrait ([width height] with width < height), then default user space is set up so that the origin is on the opposite edge of the envelope from the flap and in the diagonally opposite corner from the return address (on a U.S. business envelope). The default user space is set up this way regardless of how envelopes are fed into the printer on a particular product.

Figure 2.1 illustrates two envelopes: one with its flap along the long edge of the envelope, and one with its flap along the short edge of the envelope. The dashed line indicates that the flap is on the side of the envelope facing down.

If the flap is along the long edge of the envelope, then default user space for a portrait **PageSize** is set up as in panel A of Figure 2.1.

If the flap is along the short edge of the envelope, then the default user space for a portrait **PageSize** is set up as in panel B of Figure 2.1.

Figure 2.1 Default user space orientation for a portrait envelope PageSize



For landscape **PageSize** values ([width height] with width > height), the orientation of default user space is defined relative to the orientation for portrait **PageSize** values. This relationship is described in Table 4.10 in section 4.11 of the *PostScript Language Reference Manual, Second Edition*.

2.5 Errors Generated by Page Device Parameters

In addition to a **configurationerror**, the **setpagedevice** operator can generate a **typecheck**, **rangecheck**, **undefined**, **limitcheck** or **invalidaccess** error under certain conditions.

If a feature is unknown for a product, then policy is invoked for that feature, without checking the type of the value. Therefore, the only error that can be generated for unknown features is a **configurationerror**, and only if the policy specifies that this is to be done. For most products, the default policy for unknown features is to ignore them.

2.5.1 typecheck Errors

A typecheck error is generated if:

• The type of the value for a feature is not one of the acceptable types for that feature, or a component value within a compound value is not the correct type. Each of the following examples would generate a **typecheck** error:

```
<< /BeginPage 4 >> setpagedevice
This example generates a typecheck error.
```

<< /Margins [0 true] >> setpagedevice This example generates a **typecheck** error.

<< /InputAttributes << 0 23 >> >> setpagedevice This example generates a **typecheck** error.

• A literal array is given for a value that should be a procedure. However, an executable array is acceptable wherever an array value is expected. Packed arrays are always acceptable wherever an array is acceptable. The first two examples below would generate a **typecheck** error; the third would not:

<< /Install [2 3 4] >> setpagedevice This example generates a **typecheck** error.

<< /Policies <</PolicyReport [5 6 7] >> >> setpagedevice This example generates a **typecheck** error.

<< /PageSize {612 792} >> setpagedevice This example is correct.

• The operand to **setpagedevice** is not a dictionary. The following example would generate a **typecheck** error:

true setpagedevice This example generates a **typecheck** error.

2.5.2 rangecheck Errors

A rangecheck error is generated if:

• An array value of the wrong length is given, either as the value for a feature, or as a component of a value within a compound value. Each of the following examples would generate a **rangecheck** error:

<< /HWResolution [300] >> setpagedevice This example generates a **rangecheck** error.

```
<< /InputAttributes << 0 << /PageSize [600 700 800] >> >> >> setpagedevice
This example generates a rangeshock error
```

This example generates a **rangecheck** error.

• A value of the right type, but beyond the acceptable range of values, is given either as the value for a feature, or as a component of a value within a compound value. Each of the following examples would generate a **rangecheck** error:

```
<< /PreRenderingEnhanceDetails << /Type -1 >> >>
setpagedevice
This example generates a rangecheck error.
```

<< /Jog 10 >> setpagedevice This example generates a **rangecheck** error if **Jog** is known.

2.5.3 undefined Errors

An undefined error is generated if:

• The **Type** key is not specified in a **Details** dictionary. For example:

```
<< /Fold 4 /FoldDetails <</FoldType (ZFold) >> >> setpagedevice
```

This example generates an **undefined** error. The **Type** key is mandatory in the **FoldDetails** dictionary and it is missing in this example.

2.5.4 invalidaccess Errors

An invalidaccess error is generated if:

• A string, array, or dictionary value is given whose access is more restrictive than *read-only*, either as the value for a feature or as a component value within a compound value. An exception is that for values that are procedures, the value can be *execute-only*. The first two examples below would generate **invalidaccess** errors; the third would not:

<< /MediaColor (blue) noaccess >> setpagedevice This example generates an **invalidaccess** error.

<< /PageSize {612 792} executeonly >> setpagedevice This example generates an **invalidaccess** error.

<< /BeginPage {pop} executeonly >> setpagedevice This example is correct.

• The operand to **setpagedevice** is a dictionary whose access is more restrictive than *read-only*. The following example would generate an **invalidaccess** error:

<< /PageSize [612 792] >> noaccess setpagedevice This example generates an **invalidaccess** error.

2.5.5 limitcheck Errors

A **limitcheck** error is generated if there is insufficient storage during the invocation of **setpagedevice**.

CHAPTER **3**

Interpreter Parameters

The various interpreter parameters control the operation and behavior of the PostScript interpreter. Many of them have to do with allocation of memory and other resources for specific purposes. For example, there are parameters to control the maximum amount of memory used for VM, font cache, and halftone screens. Some input/output devices have parameters that control the behavior of each device individually.

A printer is initially configured with interpreter parameter values that are appropriate for most applications. However, a PostScript language program can alter the interpreter parameters to favor a certain type of functionality or to adapt the product to special requirements. There are three classes of interpreter parameters: user, system and device parameters.

For each class there is a PostScript operator to read the parameter values and an operator to set the parameter values. The resulting six operators are **currentuserparams**, **setuserparams**, **currentsystemparams**, **setsystemparams**, **currentdevparams**, and **setdevparams**.

Refer to the *PostScript Language Reference Manual, Second Edition*, Chapter 8 for descriptions of these operators and to Appendix C in the same manual for further information about interpreter parameters.

3.1 Two Kinds of Unencapsulated Jobs

An unencapsulated job is entered by executing the Level 2 operator **startjob** or the Level 1 operator **exitserver**. These operators require a password to be presented. The password must be equal to the value of either the **StartJobPassword** or the **SystemParamsPassword** system parameter. If the password is equal to the value of **StartJobPassword**, an ordinary unencapsulated job is started (see section 3.7.7 of the *PostScript Language Reference Manual, Second Edition*). If the password is equal to the value of **SystemParamsPassword** is equal to the value of **SystemParamsPassword**, a system administrator job is started. (If the **SystemParamsPassword** is a zero-length string or has never been set, every unencapsulated job is a system administrator job.)

3.2 Passwords for System and Device Parameters

The system parameters **StartJobPassword** and **SystemParamsPassword** are explained in section C.3.1, "Passwords," of the *PostScript Language Reference Manual, Second Edition*. Section C.4 makes the statement "**setdevparams** is very similar to **setsystemparams**; the same restrictions apply." This needs to be clarified a little. When setting device parameters, most but not all will require a password equal to **SystemParamsPassword**. Also, there is one system parameter that does not require a password. The exceptions to the rules are as follows:

- The FactoryDefaults system parameter does not require a password if FactoryDefaults is the only entry in the dictionary passed to setsystemparams. If the only other key in the dictionary is the password, it is ignored. This is necessary so that if the SystemParamsPassword has been forgotten, there will still be a way to reset it (see FactoryDefaults described in Table 3.2 on page 57).
- The device parameters **Interpreter** and **Protocol** found in device sets of type /Communications do not require a password if one or both are the only entries in the dictionary passed to **setdevparams**. If the only additional key in the dictionary is the password, it is ignored (see **Interpreter** described in Table 3.4 on page 76 and **Protocol** described in Table 3.5 on page 81).

3.3 User Parameters

Any PostScript language program can set user parameters during job execution; no password is required. The initial value of user parameters when the printer is turned on for the first time is product-dependent.

Unless otherwise specified, all user parameters are subject to **save** and **restore**. (At this time, **JobTimeout** is the only parameter that does not obey **save** and **restore**.) This means that if an unencapsulated job changes user parameters, these new values are the initial values for subsequent encapsulated jobs. There are exceptions to this generalization. For a system parameter whose name is the same as a user parameter, the value of the system parameter is used to initialize the corresponding user parameter at the beginning of each job. In any case, changes made to any user parameters by an encapsulated job have no effect on the initial value of user parameters for subsequent jobs.

User parameters are maintained on a per context basis in environments that support multiple contexts.

| | | The following user parameters are described in Table C.1, Appendix C of the <i>PostScript Language Reference Manual, Second Edition</i> . The description of these parameters is unchanged. | | | |
|----------------------|---------|--|--|---|--|
| | | MaxDictStac MaxFormIte MaxPatternIt MinFontCon | m tem | MaxExecStack MaxLocalVM MaxScreenItem VMReclaim | MaxFontItem MaxOpStack MaxUPathItem VMThreshold |
| | | Each user parameter is identified by a key, which is always a name object. The value of the parameter is usually an integer. | | | |
| | | Table 3.1 describes user parameters that have been defined or amended since publication of the <i>PostScript Language Reference Manual, Second Edition.</i> | | | |
| | Note | In this table, ‡ means that this key is typically present in all job server (that is, printer) implementations. | | | present in all job server (that |
| | | Table 3.1 User | paramete | rs | |
| Key | Туре | Semantics | | | |
| AccurateScreens | boolean | This parameter controls whether the accurate screen algorithm is used during subsequent executions of the setscreen and setcolorscreen operators. This parameter has no effect on screens established by sethalftone . See section 6.4.4 of the <i>PostScript Language Reference Manual, Second Edition</i> , for a description of accurate screening for the sethalftone operator. Legal values: <i>true, false</i> | | | |
| | | Errors: | None. | | |
| JobName [‡] | string | a non-zero leng the current job v characters should | th string, s will includ ld be withi ransmitted | tatus responses gener e a job field that repo n the ASCII printable across arbitrary com | of the current job. If defined as rated during the remainder of rts the text of this string. The e range, because this munications channels and is |
| | | Legal values: | dependent the chara syntax of | nt maximum length. H cters ';' or ']' becaus | up to an implementation- However, it should not contain e they would disrupt the he maximum length is ed. |
| | | Errors: | limitche | ck, typecheck | |

| JobTimeout | integer | Setting JobTimeout to a positive value establishes this value as the currer job time-out, the number of seconds a job is allowed to execute before it aborted and a PostScript language timeout error is generated. The currer value is decremented during the job, and reading it returns the number of seconds remaining before the job time-out will occur. Time spent waiting communications and correcting device-error conditions is not considered part of the job execution time. Setting this parameter to 0 disables job tim out altogether. | | |
|--------------------------|---------|---|---|--|
| | | | not subject to save and restore . It is initialized to the value of t system parameter at the beginning of each job. | |
| | | Legal values: | Any non-negative integer. | |
| | | Errors: | typecheck | |
| WaitTimeout [‡] | integer | ger This parameter indicates the current wait time-out, which is the r seconds the interpreter waits to receive additional characters from before it aborts the current job by executing a PostScript languag error. A value of 0 indicates an infinite time-out. This parameter is to the value of the WaitTimeout system parameter at the beginni job. | | |
| | | Legal values: | Any non-negative integer. | |
| | | Errors: | typecheck | |

3.4 System Parameters

In general, setting system parameters requires a password. System parameter values persist across jobs. (Depending upon the product, some system parameters are stored in non-volatile memory and are persistent across restarts of the interpreter.)

System parameters are global to the PostScript language environment and, in particular, are not maintained on a per context basis in the environments that support multiple contexts. The initial value of system parameters when the device is turned on for the first time and which parameters are stored in non-volatile memory depends on the product implementation.

Some system parameters are *read-only*. That is, they are returned by **currentsystemparams**, but any attempt to change one using **setsystemparams** has no effect. Other parameters are *write-only*. They can be set by **setsystemparams**, but are not returned by **currentsystemparams**.

Each system parameter is identified by a key, which is always a name object. The following system parameters are described in the *PostScript Language Reference Manual, Second Edition*. The description of these parameters is unchanged.

Note In the following lists, as well as in Table 3.2, ‡ means that this key is typically present in all job server (that is, printer) implementations.

| ByteOrder | CurDisplayList | CurFontCache |
|------------------|-----------------|------------------|
| CurFormCache | CurOutlineCache | CurPatternCache |
| CurScreenStorage | CurUPathCache | DoPrintErrors |
| MaxDisplayList | MaxFontCache | MaxFormCache |
| MaxOutlineCache | MaxPatternCache | MaxScreenStorage |
| MaxUPathCache | RealFormat | |

Table 3.2 describes system parameters that have been defined or amended since the publication of the *PostScript Language Reference Manual, Second Edition*.

 Table 3.2 System parameters

| Key | Туре | Semantics | | |
|---|----------------|---|--|--|
| BuildTime | integer | (<i>Read-only</i>) A time stamp identifying a specific build of the PostScript interpreter. The values returned by BuildTime on two different products need not be comparable, and in general, BuildTime should only be interpreted in conjunction with the manufacturer's product documentation. | | |
| | | Legal values: | Any integer. | |
| | | Errors: | None. | |
| CompressImageS | boolean | | ompression filter will be applied to the image source data appression benefits the product in terms of memory use or | |
| | | Legal values: | true, false | |
| | | Errors: | typecheck | |
| /Hybrid. /Band indicates that the system will render to bands | | is parameter (typically found on imagesetters) indicates but how the raster memory is used. The choices are /Band and ndicates that the system will render to bands (groups of scan as of the amount of RAM available. When /Hybrid is returned, | | |

| | | if MaxRasterMemory is large enough to contain a full-page frame buffer, the interpreter will render into the full-page buffer. Otherwise, it will render to bands. | | |
|----------------------------|---------------|--|---|--|
| | | Legal values: | /Band, /Hybrid | |
| | | Errors: | None. | |
| CurInputDevice | string | (<i>Read-only</i>) This parameter indicates the name of the communications de corresponding to the current input file for the currently executing PostSe language program. The string that is returned corresponds to the communications device parameter set name whose values are normally se in RAM; for example, (%Serial%). For more information on communications, see section 3.5.2, "Device Parameters Associated with Communications." | | |
| | | Legal values: | A string containing a communications device name. | |
| | | Errors: | None. | |
| CurOutputDevice | string | g (<i>Read-only</i>) This parameter indicates the name of the communications dev corresponding to the current output file for the currently executing PostSci language program. The string that is returned corresponds to the communications device parameter set whose values are normally stored in RAM; for example, (%Serial%). For more information on communication devices, see section 3.5.2, "Device Parameters Associated with Communications." | | |
| | | Legal values: | A string containing a communications device name. | |
| | | Errors: | None. | |
| CurSourceList [‡] | integer | by source lists. | as parameter indicates the number of bytes currently occupied A source list holds the internal data representation for source data and uncached character pixel arrays. | |
| | | Legal values: | Any non-negative integer. | |
| | | Errors: | None. | |
| CurStoredFontCac | he integer | device font cach | is parameter indicates the number of bytes that the storage ne currently occupies. | |
| | | Legal values: | Any positive integer. | |

Errors: None.

integer (*Read-only*) This parameter indicates the number of bytes currently used for screen files on the storage device that includes the currently active screens. Legal values: Any positive integer. None. Errors: **DoPrintErrors** boolean This parameter indicates whether the built-in error handler for the product is enabled. All PostScript printers have an error handler to catch errors that are generated by programs. See section 3.10.2 of the PostScript Language Reference Manual, Second Edition for more information. Some printers also have a built-in error printer that can be enabled to print the error and stack contents on the current partial page, much like the one described in Appendix A of *PostScript Language Program Design*. The system parameter **DoPrintErrors** determines whether this error printing is enabled. This system parameter is present only in printers that have such a built-in error printer. Any printer that supports LaserJet 4 emulation will have one and can be controlled either from this system parameter or from the PJL commands: @PJL [SET | DEFAULT] LPARM: POSTSCRIPT PRTPSERRS = [ON | OFF] Legal values: true, false Errors: typecheck **DoStartPage** boolean This parameter indicates whether the start page should print during system initialization. The start page prints if the value of **DoStartPage** is *true* during system initialization. Legal values: true, false Errors: typecheck EnvironmentSave boolean In systems with multiple page description languages (PDLs), this parameter controls whether or not the system can reclaim memory belonging to dormant PDLs when the system runs out of memory. If EnvironmentSave is true, all permanent objects belonging to all PDLs persist across PDL switches. If **EnvironmentSave** is *false*, all memory belonging to dormant PDLs can potentially be reclaimed when the system runs out of memory. Setting EnvironmentSave to *true* at low memory configurations could make the system essentially unusable. In low memory configurations, therefore, this parameter should be a constant value of *false*.

When the memory installed in the system is above the product-defined limit, this parameter can be set by the user. The default value is *true*.

Whenever the value of **EnvironmentSave** is changed, the new value is effective immediately (the system does not have to be rebooted).

Legal values: *true*, *false*

Errors: typecheck

FactoryDefaultsbooleanThis parameter is usually *false*. Setting it to *true* and immediately turning off
the printer causes all non-volatile parameters to revert to factory default
values at the next power-on. The job that sets FactoryDefaults to *true* must
be the last job executed before power-off; otherwise, the request is ignored.
This required physical interaction reduces the chance of malicious jobs
resetting the device to factory defaults.

A password is not required in the dictionary passed to **setsystemparams** if **FactoryDefaults** is the only entry in the dictionary. This allows the factory defaults to be reestablished even though the system parameters password might have become corrupted.

Note The passwords are among those reset by this operation.

The exact collection of parameters reset to factory defaults by this action is product-dependent. In most products, **PageCount** is not reset.

Legal values: *true*, *false*

Errors: typecheck

FatalErrorAddress[‡] integer A fatal system software error causes a PostScript output device to stop execution and, in most products, to restart the PostScript interpreter. Before execution is stopped, the address at which the error occurs is stored in the parameter **FatalErrorAddress** and also is transmitted to the host over the communications channel. A non-zero value of this parameter indicates that a fatal system error has occurred earlier. On some products, if this value is non-zero during system initialization, the address is printed on the start page or possibly on a separate page.

Legal values: Any integer.

Errors: None.

FontResourceDir[‡] string This parameter controls the location of external fonts. Fonts are resources in PostScript language Level 2. The Font category implementation concatenates the FontResourceDir and the font name to get the external location of the font. For example, if the FontResourceDir were (Resource/Font/), then the Times-Roman resource of the Font category would be in (Resource/Font/Times-Roman).

This parameter is provided separately from the **GenericResourceDir** system parameter to allow backward compatibility with applications that expect fonts to be located under (fonts/). In such a case, **FontResourceDir** should be set to (fonts/).

Note Applications and users should access external fonts only through the resource operators or **findfont** or, if necessary to access them as files, through **ResourceFileName**. (See the PostScript Language Reference Manual, Second Edition, section 3.9, "Named Resources.") The above parameter should be used only to control the location of external fonts by the resource management mechanism.

Legal values: Any string with non-null characters.

Errors: limitcheck, typecheck

GenericResourceDir[‡] and GenericResourcePathSep[‡]

strings These parameters control the location of external resources for the Generic category and all categories based upon it (currently Category, Encoding, Form, Pattern, ProcSet, ColorSpace, Halftone and ColorRendering). The Generic category implementation concatenates the GenericResourceDir, the category name, the GenericResourcePathSep and the resource name to get the external location of the resource. For example, if GenericResourceDir and GenericResourcePathSep were (Resource/) and (/), respectively, then the AdobeLogo resource of the Pattern category would be in Resource/Pattern/ AdobeLogo.

The **GenericResourceDir** should be an absolute path, that is, a path beginning at the root of the storage device. It must contain any trailing path separator. It should include a storage device (for example, %os%) if only a single device is to be considered, or it should omit the device if all searchable devices are to be considered. If there is a device specifically for generically managed resources (for example, %GenericResource%) that may access resources through a network server or along a search path, then **GenericResourceDir** should be set to that device. Resource files are expected to be in subdirectories with names the same as category names. The resource file name should be the same as the name of the resource it defines. In the above example, the file named Resource/Pattern/AdobeLogo should contain a PostScript language program which, when run, will define the AdobeLogo instance in the Pattern resource category.

Note Applications and users should access external resources only through the resource operators or, if necessary to access them as files, through **ResourceFileName**. (See the PostScript Language Reference Manual, Second Edition, section 3.9, "Named Resources.") The above parameters should be used only to control the location of external resources by the resource management mechanism.

| | | For products with no external resources (and presumably, no file systems), GenericResourceDir should be set to (%null). This mechanism can also be used by site administrators to temporarily disable access to external resources. | | |
|----------------|-------------------|---|---|--|
| | | Legal values: | Any string with non-null characters. | |
| | | Errors: | limitcheck, typecheck | |
| InstalledRam | integer | RAM in the sys | is parameter indicates, in bytes, the total amount of installed tem (InstalledRam should not be confused with RamSize , ount of RAM available to the page description language.) | |
| | | Legal values: | Any positive integer. | |
| | | Errors: | None. | |
| JobTimeout | integer | This parameter indicates the value in seconds to which the user parameter JobTimeout is initialized at the beginning of each job. Trying to set the system parameter JobTimeout to a negative value is ignored and the previous setting of JobTimeout is used. A value of 0 indicates that the time- out is infinite. Trying to set a number between 1 and 14 will result in 15 being set (in other words, 15 is the minimum value). The reason for the minimum value of 15 is that if small values were allowed, this might prevent a subsequent job from setting JobTimeout to another value successfully. | | |
| | | Legal values: Errors: | 0 or any integer greater than or equal to 15. typecheck | |
| LicenselD | string | | contains the Adobe-assigned license identifier. Its value is | |
| | | Legal values: | Any string of non-null characters. | |
| | | Errors: | limitcheck, typecheck | |
| MaxHWRendering | Buffer integer | | | |

| | | minimum value meets the requirements of the rendering device and the maximum value is an amount that will not jeopardize the execution of a PostScript language job. | | |
|-----------------------------|---------|---|---|--|
| | | Legal values: | Product-dependent. Any positive integer, typically 8192 or greater. | |
| | | Errors: | None. | |
| MaxImageBuffer [‡] | integer | This parameter indicates the maximum number of bytes that can be utilized for a single image buffer. An image buffer holds an internal data representation for sampled image source data. The parameter may be rounded by the interpreter if a requested value is out of range. | | |
| | | Legal values: | Any integer. | |
| | | Errors: | typecheck | |
| MaxPermanentVM | integer | This parameter defines the upper limit, in bytes, of the amount of permanent VM that can be downloaded when EnvironmentSave is <i>true</i> . The upper limit of permanent VM is the VM at save level zero defined by unencapsulated PostScript language jobs. This limit is not enforced if EnvironmentSave is <i>false</i> . | | |
| | | If EnvironmentSave is <i>true</i> , any attempt to download more permanent VM than defined by MaxPermanentVM will generate a VMerror . If a user attempts to set MaxPermanentVM to less than the current permanent VM plus a small threshold value, MaxPermanentVM will default to the smallest allowable value. | | |
| | | is set to a value l | lue of EnvironmentSave is reset to <i>true</i> , if MaxPermanentVM ower than the smallest allowable value, MaxPermanentVM will nimum allowable value. | |
| | | | nentVM parameter is present in the system parameter set only Save is defined. | |
| | | Legal values: | Any integer. | |
| | | Errors: | None. | |
| MaxRasterMemory | integer | allocated to the of raster memor MaxRasterMen (which will allo | indicates the largest amount of memory, in bytes, that may be frame buffer. This parameter may be used to limit the amount y; unused raster memory is available for use as VM. Thus, nory allows the user to trade-off raster memory allocation w larger page sizes and higher resolutions) against VM w more downloaded fonts and the production of more | |

| | | | MaxRasterMemory is consulted only during system y changes to the value of the parameter will not take effect |
|----------------------------|---------|---|---|
| | | Legal values: | Product-dependent. |
| | | Errors: | typecheck |
| MaxSourceList [‡] | integer | for source lists. image source da | ndicates the maximum number of bytes that can be utilized A source list holds internal data representation for sampled ta and uncached character pixel arrays. This parameter may he interpreter if a requested value is out of range. |
| | | Legal values: | Any positive integer. |
| | | Errors: | typecheck |
| MaxStoredFontCac | he | | |
| | integer | This parameter defines the maximum number of bytes that the storage device font cache can occupy on the chosen storage device (such as the disk). Setting MaxStoredFontCache to 0 has the effect of turning off stored caching. Setting MaxStoredFontCache to -1 (or to a value too large), sets the number of bytes that the font cache can occupy to the logical size of the storage device. If the logical size of the storage device is not known, an implementation-dependent value is used. | |
| | | Legal values: | -1, 0, or any positive integer. |
| | | Errors: | typecheck |
| MaxStoredScreenC | | | |
| | integer | storage device so Setting MaxStor MaxStoredScre sets the number logical size of th | defines the maximum number of bytes that the creen cache can occupy on the chosen storage device. redScreenCache to 0 turns off stored caching. Setting renCache to a negative value (or to a positive value too large) of bytes that the screen cache can occupy to the storage device. If the logical size of the storage device implementation-dependent value is used. Any integer. typecheck |
| | | LIIUIS. | lypeoneok |

| MinBandBuffers | integer | This parameter (typically found on imagesetters) is used to specify the minimum number of band buffers (groups of scan lines) to be allocated from memory set aside as raster memory. The default value depends on the product and the amount of memory installed. Typically on imagesetters, the default is 2 for configurations with 32 megabytes of memory or less and 3 otherwise. Legal values: Any positive integer. | |
|----------------|---------|---|--|
| | | Errors: | None. |
| PageCount | integer | | |
| | Note | parameter is inc | r to PostScript Language version 2014, the PageCount cremented when a page completes printing, rather than n of the showpage or copypage operators. |
| | | Legal values: | Any non-negative integer. |
| | | Errors: | None. |
| PrinterName | string | This parameter establishes <i>string</i> as the current name of the device. If the device is on a network, this name might be used by the system as part of name identifier for the device considered as a node on the network. PrinterName is usually printed on the start page and so it should consist printable characters, although this is not required. Setting this parameter zero-length string causes PrinterName to be set to the value of the procestring in systemdict. | |
| | | Legal values: | Any string of 32 or fewer non-null characters. |
| | | Errors: | limitcheck, typecheck |

| RamSize | integer | (<i>Read-only</i>) This parameter indicates, in bytes, the amount of installed RAM available to the PDL. In some cases, this value might be less than the total amount of installed RAM in the product. For example, the system diagnostics might have determined that certain banks of RAM are defective and would consider them unavailable. | | |
|---|------------------------------|--|---|--|
| | | Legal values: | Any positive integer. | |
| | | Errors: | None. | |
| Revision | integer | (<i>Read-only</i>) This parameter designates the current revision level of the product in which the PostScript interpreter is running. Each product has in own numbering system for revisions, independent of those of any other product. The value is identical to the value of the integer revision in systemdict . | | |
| | | Legal values: | Any integer. | |
| | | Errors: | None. | |
| StartJobPassword [‡] string | | the password it then the subsequence to the SystemP | rts an unencapsulated job using startjob or exitserver , and if presents to that operator is the value of StartJobPassword , uent unencapsulated job will need to present a password equal aramsPassword each time setsystemparams , or other system administrator operations are invoked. | |
| | | Legal values: | Any string of 32 or fewer non-null characters. | |
| | | Errors: | limitcheck, typecheck | |
| StartupMode | integer | ger This parameter controls whether the system start file (Sys/Start) or other start-up procedure should be executed during system initializa Sys/Start file executes if the value of StartupMode is 1 during syste initialization. If the StartupMode value is 0, no special start-up pro- are run during system initialization. Other values of StartupMode in specific products and result in product-dependent start-up proced execution. | | |
| | | Legal values: | Product-dependent, but restricted to values between 0 and 255. | |
| | | Errors: | typecheck | |
| SystemParamsPas | sword [‡] string | and if the passw SystemParams | rts an unencapsulated job using startjob or exitserver , yord it presents to that operator is the value of Password , then the subsequent unencapsulated job is oke setsystemparams , setdevparams , or other system | |

| | | administrator operations without presenting a password each time. This extends to Level 1 compatibility operators that change system parameters provide no means to present a password. | |
|--------------------------|---------|---|--|
| | | Legal values: | Any string of 32 or fewer non-null characters. |
| | | Errors: | limitcheck, typecheck |
| ValidNV | boolean | (<i>Read-only</i>) This parameter indicates whether non-volatile memory is currently used to store persistent parameters. During system initialization, is non-volatile memory is corrupt, factory defaults are reestablished. If furthe testing indicates that non-volatile memory is defective, it will not be used, and ValidNV is <i>false</i> ; otherwise, ValidNV is <i>true</i> . In many products, if non- volatile memory is defective, it is emulated in RAM. The operating behavior is the same, except that persistent parameter values are lost when the printer is powered off or restarted and factory defaults are used at power-on. | |
| | | Legal values: | true, false |
| | | Errors: | None. |
| WaitTimeout [‡] | integer | This parameter indicates the value in seconds to which the user paramete WaitTimeout is initialized at the beginning of each job. A value of 0 indicat that the time-out is infinite. Trying to set the system parameter WaitTime to a negative value is ignored and the previous setting of WaitTimeout is used. | |
| | | Legal values: | 0 or any positive integer. |
| | | Errors: | typecheck |

3.5 Device Parameters

Device parameters are set using the operator **setdevparams** and are read using the operator **currentdevparams**. Device parameters are similar to system parameters in that they require a password (if the **SystemParamsPassword** is set), are global to the PostScript language environment, and persist across jobs. As with system parameters, some of these parameters may be stored persistently in non-volatile memory.

Device parameters are subdivided into sets that correspond to a particular device (for example, %Serial%, %disk2%). More generally, "device" in this context really means "named parameter set." Each named parameter set known to the **currentdevparams/setdevparams** operators corresponds to an instance of the **IODevice** resource category and can represent a set of parameters describing the configuration of a physical or logical communications channel, storage device, hardware device, or software entity

such as a language emulator (see section C.4 of the *PostScript Language Reference Manual, Second Edition* for more details). Even if two products have the same named device, the parameters in the set might differ, for example, because the hardware support for that device differs on each product.

Note Not all of the device parameters listed in tables 3.4 to 3.35 will be present in every printer product. Refer to the product addendum for a complete list of parameters supported by any given product.

Device Parameter Dependencies

One property that distinguishes device parameters from both system and user parameters is that device parameters can be interdependent. The legality of a value for a given parameter may depend on the value of another parameter.

For example, in the serial communications device set there is an **Interpreter** and a **Protocol** parameter. The **Interpreter** parameter determines which page description language is to be used for an incoming job on that channel. The **Protocol** parameter determines the communications protocol used to send and receive data. **Protocol** can be set to /Binary, /Normal, /Raw, or /TBCP. The serial channel cannot be configured to have **Protocol** set to /**Raw** and **Interpreter** set to /PostScript. This would be an illegal combination of device parameters. This condition is termed a *configuration error*. A PostScript language error (**configurationerror**) occurs if **setdevparams** attempts to establish such an illegal configuration.

Most configuration dependencies are between parameters in the same device parameter set; there is a dependency among all communications devices, however, that requires at least one of the communications channels to be **On** and **Enabled**. There might also be cases where certain device parameter sets have interdependencies. For example, if both LocalTalk[®] and a serial channel share the same hardware port on a printer, there is a requirement that both never be **On** at the same time. If one channel is already **On** and the other is turned **On**, the first is turned off and disabled.

3.5.1 Device Parameter Set Types

Every device parameter set has a key-value pair which indicates its type. The key is **Type** and the value can be /Communications, /Emulator, /FileSystem, or /Parameters.

| Table 3.3 | Parameters | common | to all | device | parameter | sets |
|-----------|------------|--------|--------|--------|-----------|------|
|-----------|------------|--------|--------|--------|-----------|------|

| Key | Туре | Semantics | | |
|------|------|--|--|--|
| Туре | name | (<i>Read-only</i>) This parameter designates the general category of parameter in a device parameter set. Every device parameter set shall contain a Typ entry. | | |
| | | Legal values: | /Communications, /Emulator, /FileSystem, /Parameters | |
| | | Errors: | None. | |

3.5.2 Device Parameters Associated with Communications

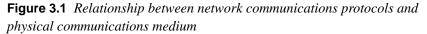
A raster output device can have various physical communications channels and can speak many different protocols over these channels. Host computers can communicate with these products by way of diverse network topologies and/or by way of direct point-to-point connections.

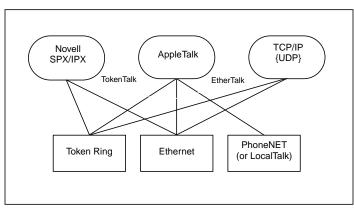
Communications Possibilities

There are many ways to communicate with raster output devices. The choices of physical hardware for point-to-point communications include serial, unidirectional and/or bidirectional parallel, and SCSI bus. In the realm of network communications hardware, some choices are Ethernet, Token Ring, LocalTalk and PhoneNet®. There are network adaptors (e.g., line multiplexers, parallel-to-Ethernet adaptors and SCSI-to-Ethernet adaptors, among others) that allow the raster output device to connect to networks to which it does not otherwise have a direct physical connection. However, the network parameters described later in this chapter are relevant only to raster output devices that are true "peers" of the network with a direct connection to it. These products may support any of the popular protocol stacks, such as, TCP/IP, AppleTalk[®], and the Novell[®] NetWare[®] (IPX[®]/SPX[®]). Although the design of most of these protocols predate the Open Systems Interconnection (OSI) Reference Model of the International Standards Organization (ISO), we shall use the OSI model in our description of the parameters associated with the functional layers of these protocol stacks.

There are various device parameter sets defined to aid system administrators in setting up and maintaining network printers. These parameter sets correspond to layers within the OSI model. Only the application layer (of OSI) possesses a parameter set of type /Communications. The PostScript interpreter (or emulator) receives its jobs from this layer. The device parameter sets, which correspond to the transport, network, data link and physical layers, are of type /Parameters. The parameter set associated with an implementation of the network layer must reference a parameter set associated with an instance of the data link/physical layer (in other words, a distinct interface to the network). For example, if there is only one network layer implementation, but it is connected to *n* network interfaces, then for each network layer parameter set there is a unique data link/physical parameter set named within it. A parameter set for the network layer can be viewed as a distinct binding of the network address and the network interface.

There are various standard communications protocols that raster output devices must speak in order to reside directly on networks. The choices of protocols and the physical hardware medium on which they reside are limited in certain ways. Figure 3.1 illustrates the present relationship between these protocols and physical communications hardware. The arrows in this diagram indicate that the network protocols can be used with the physical medium pointed to in order to deliver and receive messages.





The Novel Netware[®] communications protocols were originally derived from the Xerox Network System (XNS) protocols. For example, the Novell Internetwork Packet Exchange (IPX) is virtually identical to the Xerox network layer protocol called IDP (Internetwork Datagram Protocol). The Novell transport protocol is called Sequenced Packet Exchange (SPX)¹.

AppleTalk is the name Apple Computer, Inc. chose for their networking software that is built into every Macintosh computer. The data link protocol LocalTalk Link Access Protocol (LLAP) is used while communicating over LocalTalk or PhoneNET networks. (ELAP) EtherTalk Link Access Protocol and (TLAP) TokenTalk Link Access Protocol are the data link protocols for communication over Ethernet[®] and TokenRing, respectively. AppleTalk over Ethernet is called EtherTalk, and AppleTalk over Token Ring is called TokenTalk[®].

^{1.} Malamud, Carl: *Analyzing Novell[®] Networks*, Van Nostrand Reinhold, New York, page 81, © 1992.

TCP/IP is a network architecture sponsored by the Defense Advanced Research Project Agency (DARPA) and has been adopted by a large number of vendors. TCP stands for Transmission Control Protocol and is a transport layer protocol. IP stands for Internet Protocol and is the network layer protocol used by TCP. UDP (User Datagram Protocol) is a connectionless protocol. It is also dependent on IP for routing to the destination but does not ensure that the destination receives the packets.

Refer to *Computer Networks* by Andrew S. Tanenbaum² for an excellent description of Token Ring and Ethernet.

See Inside AppleTalk[®] for a description of AppleTalk.³

Before describing various communication parameter sets, let us first think more about how parameter sets of type /Communications are manipulated.

Communications Parameter Sets

There can be different ways to set up a product's communications parameters, including the use of front panels, hardware switches, and PostScript operators and procedures. The scheme described in this section provides a generic model for setting communications parameters. This model works across a variety of products and enables PostScript language spoolers and utilities to use the same model when reading and writing communication device parameters.

A raster output device typically has several hardware ports for communications. For example, a printer might have a parallel port and two serial ports named channel A and channel B. The parallel port is associated with the parameter device set named %Parallel%. Serial channel A, which is wired to a 25-pin RS-232A connector, is associated with the parameter device set named %Serial%. Serial channel B, which is wired to either an 8- or 9-pin connector, is associated with the parameter device set named %SerialB% or with the parameter set named %LocalTalk%. In this example, two device sets are associated with the same hardware port.

For any given communications device set, there are three sets of parameters. If the name of the device is %CommName%, the names of the three parameter sets are %CommName_NV%, %CommName%, and %CommName_Pending%. For example, in a printer with an SCC chip and a parallel port, the following parameter sets probably would be available:

^{2.} Tanenbaum, Andrew S., Computer Networks, Prentice-Hall, Inc., New Jersey, © 1981.

^{3.} Sidhu, Andrews, and Oppenheimer, *Inside AppleTalk*[®], *Second Edition*, Addison-Wesley Publishing Company, Inc., Menlo Park, California and other locations, © 1990 by Apple Computer, Inc.

| %Parallel_NV% | %Pa |
|----------------|-----|
| %Serial_NV% | %Se |
| %SerialB_NV% | %Se |
| %LocalTalk_NV% | %Lo |

arallel% erial% erialB% ocalTalk%

%Parallel_Pending% %Serial_Pending% %SerialB_Pending% %LocalTalk_Pending%

The three parameter sets for a communications channel have the following general characteristics:

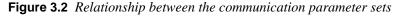
- %CommName_NV% values usually are stored in non-volatile memory.
- %CommName% values usually are stored in RAM and do not persist when the printer is powered off.
- %CommName_Pending% is a *read-only* parameter set whose values are used to configure the communications hardware and software at the beginning of the next file. This parameter set reflects either the current values of some writable parameter set, such as %CommName%, or some predetermined values selected via a switch or front panel. How the system computes the values in %CommName_Pending% is described below.
- When there are multiple instances of a certain communications parameter set, the naming convention is %CommName%, %CommNameB%, %CommNameC% and so on.

The name %CommName_NV% is only a hint of actual behavior. In products with limited non-volatile memory, only some of the %CommName_NV% set parameters may actually be saved to non-volatile memory, while products with sufficient non-volatile memory typically save all writeable %CommName_NV% parameters. PostScript language utility programs need not take these differences into account. If their specific intent is to affect persistent values, they should use %CommName_NV%. The implementation will do the best it can given the amount of non-volatile memory available in the product.

There is a hierarchical relationship between these parameter sets as described below. On some products these three sets may not be distinct from each other. The reason for the presence of the three sets on all products is to provide for a consistent model that is product-independent.

Basic Hierarchy of Parameter Sets

This description begins with a simple subset of the model and progresses to more complex situations.



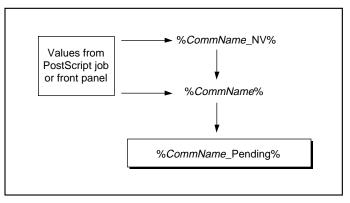


Figure 3.2 shows the basic relationship of the three parameter sets. In this figure, values written to %CommName% are written through to %CommName_Pending%; and values written to %CommName_NV% are written through to %CommName% and thence to %CommName_Pending%. Beyond this, several variables exist:

- The product may have a front panel. The values set by the user at the front panel are written to %CommName% or to %CommName_NV% (if the values are to persist across restarts and power cycles). Some products store to only one of these sets.
- The product may have switches through which it can be directed to use either %CommName_NV% parameter sets or built-in (hard-wired) values. (This situation is discussed at length later in this section.)

Most products do not have both a front panel and switches.

• PostScript language programs (usually spoolers or utilities) may write parameter values to %CommName% or %CommName_NV% (usually the former) at any time. This is true whether the output device has a front panel or has switches.

In Figure 3.2, the %CommName% parameter set, which is in RAM and does not persist when the printer is powered off, is used in many cases (but not all) to update the %CommName_Pending% set. Thus, on many products (those with a front panel but no switches), the %CommName% and %CommName_Pending% sets always have the same values and appear redundant.

The %CommName_NV% set usually stores the parameters in non-volatile storage. In the simple case in Figure 3.2, writing to %CommName_NV% writes through to %CommName%, which in turn writes through to %CommName_Pending%.

In general, a spooler or utility almost always should write to %CommName%. It should write to %CommName_NV% only if parameters are to persist when the printer is turned off.

A front panel usually writes to %CommName_NV% to change the power-on parameters, although the front panel also can write to %CommName%.

Multiple Non-Volatile Sets

Complicating this picture, it is possible to have more than one non-volatile parameter set. Such sets are correctly named as follows: %CommName NV2%, %CommName NV2%, %CommName NV3% and so

on. As is the case with a single non-volatile set, these parameter sets obtain their values by being written to by a PostScript language spooler or utility.

Figure 3.3 Communications parameters sets using NV values

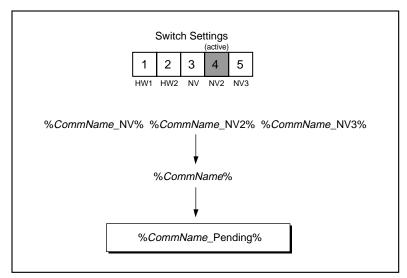


Figure 3.1 shows a situation in which there are three non-volatile sets. Only one of these sets can be active at any given time. The switch setting indicates which one is active. In this figure, the active set is %CommName_NV2%, which is indicated by the switch setting. When the switch is set to this position, or when the product is restarted or powered up with the switch in this position, the values in %CommName_NV2% are written through to %CommName% and to %CommName_Pending%. While the setting %CommName_NV2% is active, a PostScript language job can write to any of the non-volatile parameter sets, but only if it wrote to %CommName_NV2% would the values migrate to %CommName% and %CommName_NV3% would cause %CommName_NV3% values to become the active ones in %CommName% and %CommName_NV3% is active.

Predetermined Parameter Values

In addition to the switch settings that indicate which non-volatile parameter set should be used, there can also be other switch settings that short-cut this hierarchy of parameter sets and cause a predetermined set of communications parameters to be written directly to %CommName_Pending%. This situation is shown in Figure 3.4.

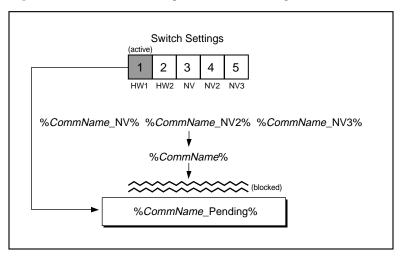


Figure 3.4 Communications parameter sets using "hard wired" values

In the figure, switch positions 1 and 2 designate two such "hard-wired" parameter sets. When the switch is set to position 1, for example, PostScript language programs may still write to one of the %CommName_NV% sets or to %CommName%, but there is no effect on %CommName_Pending% unless the switch is reset to one of positions 3 through 5.

This example explains the existence of the %CommName_Pending% set as separate from the %CommName% set: it allows absolute determination of the communication parameters that will be used, no matter what other activity occurs.

Note Reading the %CommName_NV% set or the %CommName% set gives you no information about the parameters being used for the current job or the next job, but simply returns the values last written to these sets. Reading %CommName_Pending% returns the values to be used for the next job. Determining the parameters of the current job is of little interest. Either the job is a page description, in which case it should not be accessing device parameters at all, or the job is a utility that is interested in either determining or affecting the settings for future jobs. If the device parameters are used as described above, utilities can be written without concern for exactly which parameters are stored in non-volatile memory and without concern for whether a utility job, front panel, or switch is used to establish communication parameters.

As in the case described in the previous section, a spooler or utility almost always should write to %CommName%. It should write to %CommName_NV% only if parameters are to persist across restarts and power cycles. Changes to parameters of type /Communications take effect after the current file (containing one or more PostScript language jobs) is fully processed by the interpreter and prior to reading from the next file. A file which specified communications changes will complete before a transition to new settings (of the %CommName_Pending% set) takes place. The user must ensure that no additional data will be transferred from host to printer on this communication channel until after the transition to new settings is complete. There is a distinction between "end of job" and "end of file." There can be Note multiple jobs in a file. See section 3.7.7, "Job Execution Environment," in the PostScript Language Reference Manual, Second Edition. Parameters Present in Parameter Sets of Type /Communications

The parameters listed in Table 3.4 on page 76 are those found in all device parameter sets of type /Communications.

 Table 3.4 Parameters present in parameter sets of type /Communications

| Key | Туре | Semantics | |
|-------------|----------|---|--|
| DelayedOutp | putClose | | |
| | boolean | This parameter selects how the output channel is managed after each job finishes executing. The printer does not wait for the pages of the job to finish printing, but instead immediately starts executing the next job. The DelayedOutputClose boolean parameter is set independently for each communications channel. When DelayedOutputClose is true: | |
| | | • An end-of-file (EOF) is not sent until all pages of a job have been printed. On network channels, the connection remains open until the job finishes printing. | |
| | | • If a job produces output, and if there are preceding jobs that have not finished printing that are using the same output channel, the output will not be sent until those jobs have completed printing and the EOFs for them have been sent. | |
| | | • Spontaneous messages, such as printer error messages, are sent to the channel if it is either the output channel for the job executing or the output channel for jobs that have finished executing but have not finished printing. | |

When **DelayedOutputClose** is *false*:

- An EOF is sent as soon as a job finishes executing in the interpreter. On network channels, the connection may be closed when the job finishes executing, even though pages produced by the job might not have finished printing.
- Output generated by a job can be transmitted without delay, even if there are previous jobs using the same output channel that have not finished printing (the EOF for those jobs will have already been sent).
- Spontaneous messages, such as printer error messages, are sent to the channel only if it is the output channel for the job executing, even if it is the output channel for previous jobs that have not finished printing.

The **DelayedOutputClose** setting for a job source is controlled by the parameter sets for the output channel of that job source. So, if the serial B channel is used for the output of jobs received on the parallel port, then the **DelayedOutputClose** value in the %SerialB% parameter set applies to jobs received on both the serial B and parallel ports.

The **DelayedOutputClose** parameter does not appear in a communications parameter set if the channel has no output or if all messages generated asynchronously from the interpreter are directed to a logically separate channel.

Note In versions prior to 2014, upon completion of each job, the interpreter waits for all pages of the job to be printed before sending an EOF or closing a connection and before starting to execute another job. Thus, any output associated with the job, including printer error messages, is always sent before the next job begins and before sending the EOF or closing a connection.

Legal values: *true*, *false*

Errors: None.

- EnabledbooleanThis parameter designates whether data arriving on the communications
channel represented by the parameter set should be considered as a job to be
scheduled for execution by the PostScript interpreter or an emulator. If
Enabled is *true*, arriving data is scheduled as an executable job. If Enabled is
false, the data will not be scheduled as an executable job, but the channel can
be used directly by a job for reading and writing data. A configurationerror
is generated if setting Enabled would produce either of the following
situations:
 - When trying to set **On** to *false* and **Enabled** to *true* within the same parameter set, a **configurationerror** will result.

| | | • When trying to turn off Enabled in one communications device parameter set results in all channels having Enabled set to <i>false</i> , a configurationerror will result. | |
|-------------|---------|---|--|
| | | Legal values: | true, false |
| | | Errors: | configurationerror, typecheck |
| Filtering | name | - | indicates whether the input stream needs further filtering can be correctly interpreted as a page description language. |
| | | Legal values: | /InterpreterBased, /None |
| | | Errors: | configurationerror, rangecheck, typecheck |
| | | conform to the l the printer enco to a normal Pos | ed: In this mode, the input stream is filtered as necessary to language. For example, the data stream may have been sent to ded as a TBCP PostScript language job and must be decoded tScript language job before it is passed to the interpreter (see ble 3.5 on page 81 for a description of TBCP). |
| | | /None: Pass the | data unchanged to the interpreter. |
| | Warning | | ppleTalk/Macintosh environment, Filtering should be set to ll encounter communications problems. |
| HasNames | boolean | n (<i>Read-only</i>) This parameter indicates whether the communications chan represented by the parameter set supports named files. HasNames is alw <i>false</i> in device parameter sets of type /Communications. This parameter defined only in device parameter sets of type /FileSystem or /Communications. | |
| | | Legal value: | false |
| | | Errors: | None. |
| Interpreter | name | interpret the nex This parameter /PSPrinter. For between the Int | designates which interpreter or emulator is to be used to at incoming job arriving on this communications channel. is used only if Enabled is <i>true</i> and PrinterControl is certain communication channels there is a relationship erpreter and the Protocol parameters that can result in a rror . See Protocol in Table 3.5 on page 81 for further details. |

Either **Interpreter** or **Protocol** or both can be set without a password if no other parameters are specified in the execution of **setdevparams**.

Legal values: /PostScript, /AutoSelect, /Diablo630, /EpsonFX850, /HP7475A, /LaserJetIII, /LaserJetIIP, /PCL, /ProprinterXL

Errors: configurationerror, rangecheck, typecheck

The **Interpreter** value /AutoSelect is described below. For information on the other legal values, see section 3.5.9, "Emulator Parameters."

/AutoSelect: The AutoSelect facility provides automatic and seamless switching between the available interpreters and emulators based on the input data stream. The **Interpreter** parameter should be set to /AutoSelect on channels that connect to hosts which alternately send PostScript language jobs, raw PCL[®] (LaserJet IIP or LaserJet III) and "printscreen" jobs (in the IBM[®] PC compatible environment). It can be used on any communications channel. When using AutoSelect for a given communications channel, it is important that the underlying communications protocol is one that preserves all incoming data. In particular, for a serial or parallel channel, this implies that **Protocol** is set to /Raw, /Binary, or /TBCP.

For serial and parallel communication channels, the following is true:

- AutoSelect detects interpreter boundaries and job boundaries if the value of Protocol is set to /TBCP or /Binary.
- AutoSelect detects interpreter boundaries, job boundaries, and protocol boundaries and automatically selects the protocol if the value of Protocol is set to Raw. This is the recommended setting for Protocol when using AutoSelect. When AutoSelect detects that a PostScript language job is being received and the Protocol is Raw, only the Normal and TBCP protocols can be recognized (e.g., Binary is not supported).
- When Interpreter is set to /AutoSelect, the value of Protocol must be /Binary, /Raw, or /TBCP; otherwise, a configurationerror is generated.

For other communication channels that are binary in nature, the following is true:

- The /PCL value is used only in printers that emulate a LaserJet 4 or later LaserJet printers. For emulations of earlier LaserJets, the values /LaserJet II and /LaserJetIII are used.
- AutoSelect detects interpreter boundaries and job boundaries.

| On | boolean | This parameter designates whether the communication channel is turned on and able to receive and send data. If the parameter is <i>true</i> , data transmitted to the channel by a host is buffered and flow control protocols are applied. Data sent to the channel when this parameter is <i>false</i> is lost. A configurationerror is generated if setting the On parameter would produce a situation in which On is <i>false</i> and Enabled is <i>true</i> in the same parameter set. | | |
|----------------|---------|--|--|--|
| | | On parameter pr | cation devices share the same physical port, and setting the roduces a situation in which both channels had On set to <i>true</i> , originally On is turned off and disabled, and the new one is | |
| | | If On is <i>true</i> and Enabled is <i>false</i> , the channel is not considered as a source of jobs to be scheduled, but the channel can be used by a PostScript language job to send and receive data by means of the file operators. | | |
| | | During power up, if it is determined that all installed communication channels are currently off, it is up to the product to perform its own unique recovery strategy. For example, the product could search for an installed communications channel and force it on even if this was not the state preserved in non-volatile memory. Another alternative would be to inform the user via the operator control panel that the product cannot be initialized until the problem is rectified. | | |
| | | Legal values: | true, false | |
| | | Errors: | configurationerror, typecheck | |
| PrinterControl | name | - | is used to select or indicate how a host queries and controls be communication channel associated with this parameter set. | |
| | | Legal values: | /PSPrinter, /PJL | |
| | | Errors: | configurationerror, rangecheck, typecheck | |
| | | If /PrinterControl is set to /PSPrinter, the following statements are true: | | |
| | | • The Interpreter parameter selects the page description language. | | |
| | | • Printer error messages are sent in usual Adobe fashion (on channels processing jobs, and in %%[]%% format). | | |
| | | Interpreter p is /AutoSelec | Job Language) commands are not recognized unless the arameter is /AutoSelect or /PCL. If the Interpreter parameter at, ENTER LANGUAGE and UEL are handled, and other PJL are identified as PJL commands and discarded. If Interpreter is handled. | |

If /PrinterControl is set to /PJL, the following statements are true:

- PJL (Printer Job Language) controls language selection.
- Printer error messages are in PJL format and are enabled or disabled by PJL commands. Whether a job is being processed on a channel does not affect whether messages are sent.
- All LaserJet 4 PJL commands are handled as they would be on a LaserJet 4 or 4si printer.
- The "PJL current environment" is used on each invocation of a page description language to setup the initial state.

The PJL language is described in the HP Manual called *Printer Job Language Reference Manual*, (Manual Part No. 5961-0998). The edition of this manual published in May, 1993 includes the PJL support on LaserJet 4si (4si MX) printers. Earlier editions describe the PJL on LaserJet 4 (and 4M) printers, but not the LaserJet 4si printers.

Full LaserJet 4 emulation is selected for a channel by setting **PrinterControl** to /PJL. Users can also select PCL5e interpretation, without full LaserJet 4 emulation, by setting **PrinterControl** to /PSPrinter and setting Interpreter to /PCL. In this mode, all input is assumed to be PCL5e.

Serial Communications Parameters

Table 3.5 on page 81 lists those parameters typically found in the device parameter sets named %Serial%, %SerialB%, %SerialC% and so on.

| Table 3.5 | Parameters presen | t in %Serial% communicat | ons parameter sets |
|-----------|-------------------|--------------------------|--------------------|
|-----------|-------------------|--------------------------|--------------------|

| Key | Туре | Semantics | |
|------|---------|---|--|
| Baud | integer | Normally this p rounded. The un to the nearest ac the value of the | designates the baud rate on the underlying serial hardware. arameter can be set to any non-negative number; it will not be nderlying serial hardware will, however, round the baud rate chievable value. Hardware rounding will not be reflected in parameter when it is read. On some products this parameter ted to a small number of legal values. |
| | | Legal values: | Product-dependent. |
| | | Errors: | rangecheck, typecheck |

| CheckParity | boolean | This parameter designates whether parity checking is done by the device on incoming data. This parameter is ignored if the value of Parity is /None. If CheckParity is <i>true</i> and a parity error occurs, a PostScript language ioerror results. If CheckParity is <i>false</i> , no parity checking occurs. | |
|------------------|-----------------------|---|--|
| | | Legal values: | true, false |
| | | Errors: | typecheck |
| DelayedOutputClo | bse boolean | For the general definition of DelayedOutputClose , see Table 3.4 on page 76. | |
| | | Legal values: | true, false |
| | | Errors: | None. |
| DataBits | integer | This parameter designates the number of data bits per byte communicated over the channel. If the value of this parameter is 7, the high bit of a receive byte of data is set to 0. The total number of bits for each byte transmitted or received is the sum of the number of start bits (always 1), data bits, parity bit and stop bits. | |
| | | Legal values: | 7, 8 |
| | | Errors: | rangecheck, typecheck |
| Enabled | boolean | For the general | definition of Enabled , see Table 3.4 on page 76. |
| | | Legal values: | true, false |
| | | Errors: | configurationerror, typecheck |
| FlowControl | name | This parameter host and the dev | designates the serial flow control method used between the vice. |
| | Note | Not all serial ch | nannels support all flow control modes. |
| | | Following are d | escriptions of the legal values of FlowControl : |
| | | /Dtr: DTR (Data Terminal Ready) and DSR (Data Set Ready) hardware signals are used by the printing device and the host, respectively, to indicate to the other when data may be transmitted. A high value for the signal indicates that data may be transmitted, a low value indicates that data should not be transmitted. | |
| | | /DtrLow: This parameter is the same as /Dtr except the active sense of the signals is reversed. A low signal indicates that data may be transmitted, a high signal indicates that data should not be transmitted. | |

| /EtxAck: Two characters, ETX (end-of-text) and ACK (acknowledgment), are |
|--|
| reserved for flow control usage. The protocol is symmetric for printing device |
| and host. Each sender knows an agreed upon maximum number of characters |
| that the other side can receive. A sender may send up to this number of |
| characters followed by an ETX. The sender may send more data only when it |
| has received an ACK from the receiver on the other side. |

/RobustXonXoff: This protocol operates similarly to the /XonXoff protocol, except that periodically (typically every second) the interpreter will send the host an Xon if it is able to receive data.

/XonXoff: This protocol is used by PCs. Two characters, XON and XOFF, are reserved for flow control usage. For all **Protocol** settings except /Raw, the protocol is symmetric for printing device and host. If one side wishes the other to stop sending data, it sends an XOFF. When it is ready to receive data again it sends an XON. When the **On** parameter is set to *false*, the interpreter sends an /XOFF to the host just before turning off the channel. If **Protocol** is set to /Raw, XON and XOFF sent from the host to the printer are treated as data and not reserved as flow control characters. XON and XOFF sent from the printer to the host are to be treated as flow control characters.

/XonXoff2: This protocol is used by UNIX systems. It operates similarly to the /XonXoff protocol except that when the **On** parameter is set to false, the interpreter sends an /XON to the host. This allows the host to unload any data it wishes to send. The interpreter simply drops the data on the floor.

| | | Legal values: | /Dtr, /DtrLow, /EtxAck, /RobustXonXoff, /XonXoff, /XonXoff2 |
|-------------|---------|-----------------|---|
| | | Errors: | rangecheck, typecheck |
| HasNames | boolean | · • • • | is parameter always has a value of <i>false</i> . For the general sNames , see Table 3.4 on page 76. |
| | | Legal value: | false |
| | | Errors: | None. |
| Interpreter | name | For the general | definition of Interpreter, see Table 3.4 on page 76. |
| | | Legal values: | /PostScript, /AutoSelect, /Diablo630, /EpsonFX850, /HP7475A, /LaserJetIII, /LaserJetIIP, /PCL, /ProprinterXL |
| | | Errors: | configurationerror, rangecheck, typecheck |

| On | boolean | For the general | definition of On , see Table 3.4 on page 76. |
|----------------|---------|---|---|
| | | Legal values: | true, false |
| | | Errors: | configurationerror, typecheck |
| Parity | name | device. If Parity respectively. If a parity bit. If P is used. The tota sum of the num Most serial devi although setting | designates the parity to be used between the host and the y is /Space or /Mark, the parity bit should always be 0 or 1, Parity is /None, neither the host nor the device should send arity is /Even, even parity is used. If Parity is /Odd, odd parity al number of bits for each byte transmitted or received is the ber of start bits (always 1), data bits, parity bits and stop bits. ices do not support 8-bit data with either space or mark parity, g the parameters in this manner does not generate a error. The results of this configuration, however, are |
| | | Legal values: | /Even, /Mark, /None, /Odd, /Space |
| | | Errors: | rangecheck, typecheck |
| PrinterControl | name | For the general | definition of PrinterControl , see Table 3.4 on page 76. |
| | | Legal value: | /PSPrinter, /PJL |
| | | Errors: | configurationerror, rangecheck, typecheck |
| Protocol | name | This parameter | indicates the communications protocol that is used. |
| | | Legal values: | /Binary, /Normal, /Raw, /TBCP |
| | | Errors: | configurationerror, rangecheck, typecheck |
| | | /Binary: In /Binary mode, an encoding scheme allows the full range of 8 values to be transmitted as data while also providing for certain communications functions, such as end-of-file, software flow control, a job, status query and so on. This protocol is suitable for use with any language (for example, the PostScript language or a printer emulation). However, it is obsolete and has been superseded by /TBCP. | |
| | | communication job, status query protocol is suita language jobs; i | rmal mode, certain control characters are reserved as s functions, such as end-of-file, software flow control, abort y and so on. These codes cannot be carried as data. This able for use only when sending ASCII-encoded PostScript it is unsuitable for PostScript language jobs containing binary tter emulation jobs. |

/Raw: In /Raw mode, all characters are treated as data; there are no reserved characters, and one of the communications functions is available. Normally, this protocol is suitable for use only with printer emulation, not with the PostScript interpreter. However, in products that support an **Interpreter** value of /AutoSelect, protocol processing is handled by the AutoSelect facility; therefore, **Protocol** should be /Raw when **Interpreter** is set to /AutoSelect.

/TBCP: In /TBCP (Tagged Binary Communication Protocol) mode, an encoding scheme allows the full range of 8-bit values to be transmitted as data, while also providing for certain communication functions, such as endof-file, software flow control, abort job, status query and so on. It also provides explicit begin-protocol and end-protocol sequences that permit the receiver to switch automatically between /Normal and /TBCP mode processing. This protocol is suitable for use with any language (for example, the PostScript interpreter or a printer emulation).

For more information on these protocols, refer to technical note #5009 titled *Adobe Serial and Parallel Communications Protocols Specification*, available from the Adobe Developers Association.

A configurationerror is generated if setting either the **Protocol** or the **PrinterControl** parameters would result in the following combination:

• Protocol with a value of /Normal and PrinterControl with a value of /PJL.

A **configurationerror** is also generated if setting the **Protocol** or **Interpreter** parameter would produce one of the following situations when the **Enabled** parameter is *true* and the **PrinterControl** parameter is /PSPrinter:

- · Protocol with a value of /Raw and Interpreter with a value of /PostScript.
- **Protocol** with a value of /Normal and **Interpreter** with a value other than /PostScript.
- **Protocol** with a value of /Normal and **Interpreter** with a value of /AutoSelect.

That is, PostScript language jobs cannot be executed over a channel using the /Raw protocol, and emulators cannot be executed over a channel using the /Normal protocol. Likewise, when doing automatic selection of interpreters and emulators, the /Normal protocol cannot be used.

Either **Protocol** or **Interpreter** or both can be set without a password if no other parameters are specified in the execution of **setdevparams**.

| StopBits | integer | This parameter designates the number of stop bits that are transmitted by the serial hardware. The hardware will always be able to receive data transmitted with one or two stop bits. The total number of bits for each byte transmitted or received is the sum of the number of start bits (always 1), data bits, parity bits, and stop bits. | |
|------------------|-----------------------|---|--|
| | | Legal values: | 1, 2 |
| | | Errors: | rangecheck, typecheck |
| Туре | name | (<i>Read-only</i>) This parameter always has a value of /Communications. For the general definition of Type , see Table 3.3 on page 69. | |
| | | Legal value: | /Communications |
| | | Errors: | None. |
| | | Table 3.6 on pag | nunication Parameters ge 86 lists those parameters typically found in the device named %Parallel%, %ParallelB%, %ParallelC% and so on. |
| | | Table 3.6Paralsets | meters present in %Parallel% communications parameter |
| Key | Туре | Semantics | |
| DelayedOutputClo | ose boolean | n For the concred definition of Deleved Output Close, see Table 2.4 on page 7 | |
| | | For the general definition of DelayedOutputClose, see Table 3.4 on page 76. | |
| | Note | DelayedOutput <i>communication</i> . | Close should only be present in this set if bidirectional s is possible. |
| | | Legal values: | true, false |
| | | Errors: | None. |
| Enabled | boolean | For the general | definition of Enabled , see Table 3.4 on page 76. |
| | | Legal values: | true, false |
| | | Errors: | configurationerror, typecheck |
| Handshake | integer | used for commu | indicates the hardware/software signal interface that is to be inications across the parallel interface. If this key is not ault is unidirectional parallel. |

Note "The IEEE-1284 Draft Specification 2.00" refers to the document "Standard Signaling Method for a Bidirectional Parallel Peripheral Interface for Personal Computers, IEEE P1284 D2.00, September 10, 1993."

| | | Legal values: | 0, 1, 2, 3, 4, 5, 6, 7, 8 |
|----------|---------|---|--|
| | | Errors: | configurationerror, rangecheck |
| | | 0 | Unidirectional communications commonly used by PCs and PC-compatibles. |
| | | 1 | Bidirectional communications as specified by version 0.6 of the Hewlett-Packard Boise specification. |
| | | 2 | IEEE-1284 Draft Specification 1.00. |
| | | 3 | Unidirectional, Ack in Busy. |
| | | 4 | Unidirectional, Ack after Busy (Japan implementation). |
| | | 5 | Unidirectional, Ack while Busy. |
| | | 6 | IEEE-1284 Draft Specification 2.00, Ack in Busy. |
| | | 7 | IEEE-1284 Draft Specification 2.00, Ack after Busy. |
| | | 8 | IEEE-1284 Draft Specification 2.00, Ack while Busy. |
| | | | are obsolete. Value 1 is superseded by value 2 which is values 6, 7 and 8. |
| | | configuratione unidirectional v to %Parallel%, t | butDevice key to %Parallel% will generate a rror when the Handshake key is set to one of the alues (0, 3, 4, 5). Conversely, if the OutputDevice key is set then setting the Handshake key to one of the unidirectional erate a configurationerror . |
| HasNames | boolean | | s parameter always has a value of <i>false</i> . For the general sNames , see Table 3.4 on page 76. |
| | | Legal values: | false |
| | | Errors: | None. |

| Interpreter | name | For the general | definition of Interpreter, see Table 3.4 on page 76. |
|-----------------|-----------|---|--|
| | | Legal values: | /PostScript, /AutoSelect, /Diablo630, /EpsonFX850, /HP7475A, /LaserJetIII, /LaserJetIIP, /PCL, /ProprinterXL |
| | | Errors: | configurationerror, rangecheck, typecheck |
| nAckPulseWidth | integer | There is a signal which originates from the peripheral to the host called <i>nAck</i> . This signal is in the form of a pulse and its meaning depends upon which mode of operation is being used or which state the peripheral device driver is currently in. The pulse width is controlled by the peripheral support circuitry or device driver. This parameter allows one to examine or change the <i>nAck</i> pulse width. The value is the number of nanoseconds for the duration of the pulse (rounded to nearest value that can be achieved). | |
| | | Legal values: | Normally an integer in the range of 500 to 10000. |
| | | Errors: | rangecheck, typecheck |
| nStrobeExpected | PulseWidt | h | |
| | integer | There is a signal which originates from the host to the peripheral called <i>nStrobe</i> . This signal is in the form of a pulse and its meaning depends upon which mode of operation is being used or in which state the peripheral device driver is currently. The pulse width may vary from host to host. This parameter allows one to examine or change the expected duration of the <i>nStrobe</i> pulse width. The value is the number of nanoseconds for the duratior of the pulse (rounded to nearest value that can be achieved). | |
| | | Legal values: | Normally an integer in the range of 750 to 500000. |
| | | Errors: | rangecheck, typecheck |
| On | boolean | For the general | definition of On , see Table 3.4 on page 76. |
| | | Legal values: | true, false |
| | | Errors: | configurationerror, typecheck |
| OutputDevice | string | %stdout and %s | specifies which communications device is to be used for stderr. If the value of OutputDevice is the empty string, %stderr% information is routed to the default back channel e device. |

| | | Setting the OutputDevice key to %Parallel% will generate a configurationerror when the Handshake key is set to one of the unidirectional values (0,3,4,5). Conversely, if the OutputDevice key is set to %Parallel% then setting the Handshake key to one of the unidirectional values will generate a configurationerror . | |
|----------------|------|---|--|
| | | Legal values: | %Serial%, %SerialB%, %SerialC% and so forth; %Parallel%, %ParallelB%, %ParallelC% and so forth; or the empty string. |
| | | Errors: | rangecheck, configurationerror |
| PrinterControl | name | For the general | definition of PrinterControl , see Table 3.4 on page 76. |
| | | Legal value: | /PSPrinter, /PJL |
| | | Errors: c | onfigurationerror, rangecheck, typecheck |
| Protocol | name | For the general | definition of Protocol , see Table 3.5 on page 81. |
| | | Legal values: | /Binary, /Normal, /Raw, /TBCP |
| | | Errors: | configurationerror, rangecheck, typecheck |
| Туре | | • | is parameter always has a value of /Communications. For the on of Type , see Table 3.3 on page 69. |
| | | Legal value: | /Communications |
| | | | |
| | | Errors: | None. |

SCSI Communications Parameters

Table 3.7 on page 89 lists those parameters typically found in the device parameter sets named %ScsiComm%, %ScsiCommB%, %ScsiCommC% and so on.

 Table 3.7 Parameters present in %ScsiComm% communications parameter sets

| Key | Туре | Semantics | |
|-----|--------|---|--|
| Bus | string | (<i>Read-only</i>) This parameter designates which SCSI bus device parameter so is associated with this %ScsiComm% channel. | |
| | | Legal values: | %Scsi%, %ScsiB%, %ScsiC%, and so forth |
| | | Errors: | None. |

| DelayedOutputClo | ose boolean | For the general definition of DelayedOutputClose , see Table 3.4 on page 7 | | |
|------------------|-----------------------|---|---|--|
| | | Legal values: | true, false | |
| | | Errors: | None. | |
| Enabled | boolean | For the general definition of Enabled , see Table 3.4 on page 76. | | |
| | | Legal values: | true, false | |
| | | Errors: | configurationerror, typecheck | |
| Filtering | name | For the general | definition of Filtering , see Table 3.4 on page 76. | |
| | | Legal values: | /Interpreter, /None | |
| | | Errors: | configurationerror, rangecheck, typecheck | |
| HasNames | boolean | · · · | is parameter always has a value of <i>false</i> . For the general asNames , see Table 3.4 on page 76. | |
| | | Legal value: | false | |
| | | Errors: | None. | |
| Interpreter | name | For the general | definition of Interpreter , see Table 3.4 on page 76. | |
| | | Legal values: | /PostScript, /AutoSelect, /Diablo630, /EpsonFX850, /HP7475A, /LaserJetIII, /LaserJetIIP, /PCL, /ProprinterXL | |
| | | Errors: | configurationerror, rangecheck, typecheck | |
| On | boolean | For the general | definition of On , see Table 3.4 on page 76. | |
| | | Legal values: | true, false | |
| | | Errors: | configurationerror, typecheck | |
| PrinterControl | name | For the general | definition of PrinterControl , see Table 3.4 on page 76. | |
| | | Legal value: | /PSPrinter, /PJL | |
| | | Errors: | configurationerror, rangecheck, typecheck | |

| Туре | | (<i>Read-only</i>) This parameter always has a value of /Communications. For the general definition of Type , see Table 3.3 on page 69. | | |
|-----------------|-----------------------|--|--|--|
| | | Legal value: | /Communications | |
| | | Errors: | None. | |
| | | LocalTalk Communications Parameters | | |
| | | - | ge 91 lists those parameters typically found in the device named %LocalTalk%, %LocalTalkB%, %LocalTalkC% and so | |
| | | Table 3.8Parasets | meters present in %LocalTalk% communications parameter | |
| Key | Туре | Semantics | | |
| DelayedOutputCl | ose boolean | For the general definition of DelayedOutputClose , see Table 3.4 on page 76. | | |
| | | Legal values: | true, false | |
| | | Errors: | None. | |
| Enabled | boolean | For the general | definition of Enabled , see Table 3.4 on page 76. | |
| | | Legal values: | true, false | |
| | | Errors: | configurationerror, typecheck | |
| Filtering | name | For the general | definition of Filtering , see Table 3.4 on page 76. | |
| | | Legal values: | /Interpreter, /None | |
| | | Errors: | configurationerror, rangecheck, typecheck | |
| HasNames | boolean | • | is parameter always has a value of <i>false</i> . For the general sNames , see Table 3.4 on page 76. | |
| | | Legal value: | false | |
| | | Errors: | None. | |

| Interpreter | name | For the general | definition of Interpreter, see Table 3.4 on page 76. |
|----------------|---------|---|---|
| | | Legal values: | /PostScript, /AutoSelect, /Diablo630, /EpsonFX850, /HP7475A, /LaserJetIII, /LaserJetIIP, /PCL, /ProprinterXL |
| | | Errors: | configurationerror, rangecheck, typecheck |
| LocalTalkType | string | entity consists of 32 or fewer r | represents the <i>type</i> piece of the AppleTalk <i>entity name</i> . The of three pieces: <i>zone</i> , <i>type</i> , and <i>object</i> , each of which is a string non-null characters. The <i>object</i> piece is set to the value of the vystem parameter and the <i>zone</i> is set to the wildcard character |
| | | If the printer also supports EtherTalk and/or TokenTalk communications, setting the LocalTalkType string will set the EtherTalkType and/or TokenTalkType parameter to the same value. The appletalktype compatibility operator will reflect a change to the LocalTalkType parameter. Therefore, getting the LocalTalkType parameter will always yield the same value as getting the EtherTalkType and/or the TokenTalkType parameter and will match what is returned by the appletalktype compatibility operator. | |
| | | Legal values: | Any string of 32 or fewer non-null characters. |
| | | Errors: | limitcheck, typecheck |
| NodelD | integer | (<i>Read-only</i>) This parameter represents the local network address of the device. Legal addresses are 0 or values between 128 to 254 inclusive. If the value of NodelD is 0, this indicates that the address has not been established. The value is used as an address hint when first establishing addresses as part of the LocalTalk protocol. As such, the parameter might not represent the actual address until that portion of the protocol is complete during initialization of the LocalTalk device. | |
| | | Legal values: | 0 or any integer between 128 and 254 inclusive. |
| | | Errors: | None. |
| On | boolean | For the general | definition of On , see Table 3.4 on page 76. |
| | | Legal values: | true, false |
| | | Errors: | configurationerror, typecheck |
| PrinterControl | name | For the general | definition of PrinterControl , see Table 3.4 on page 76. |
| | | Legal value: | /PSPrinter, /PJL |
| | | Errors: | configurationerror, rangecheck, typecheck |

| Туре | name | (<i>Read-only</i>) This parameter always has a value of /Communications. For the general definition of Type , see Table 3.3 on page 69. | |
|------------------|---------|---|--|
| | | Legal value: | /Communications |
| | | Errors: | None. |
| | | EtherTalk Con | nmunications Parameters |
| | | Table 3.9 on pag | ge 93 lists those parameters typically found in the device named %EtherTalk%, %EtherTalkB%, %EtherTalkC% and so |
| | | Table 3.9Paralsets | meters present in %EtherTalk% communications parameter |
| Key | Туре | Semantics | |
| DelayedOutputClo | | E | definition of Delever douter dollars and Table 2.4 and a 70 |
| | boolean | For the general | definition of DelayedOutputClose , see Table 3.4 on page 76. |
| | | Legal values: | true, false |
| | | Errors: | None. |
| Enabled | boolean | For the general | definition of Enabled , see Table 3.4 on page 76. |
| | | Legal values: | true, false |
| | | Errors: | configurationerror, typecheck |
| EthernetAddress | string | (<i>Read-only</i>) This parameter is a unique string that represents the Ethernet address of the printer. The string is of the form (xx:xx:xx:xx:xx), where each x represents a digit in hexadecimal. | |
| | | Legal values: | A string of 17 characters representing a legal Ethernet address. |
| | | Errors: | None. |
| EtherTalkType | string | <i>entity name</i> con string of 32 or f | represents the <i>type</i> piece of the EtherTalk <i>entity name</i> . The sists of three pieces: <i>zone</i> , <i>type</i> , and <i>object</i> , each of which is a ewer non-null characters. The <i>object</i> piece is set to the value ame system parameter. The <i>zone</i> is set to the printer zone |
| | | setting the Ethe | so supports LocalTalk and/or TokenTalk communications, erTalkType string will set the LocalTalkType and/or e parameter to the same value. The appletalktype |

| | | compatibility operator will reflect a change to the EtherTalkType parameter. Therefore, getting the EtherTalkType parameter will always yield the same value as getting the LocalTalkType and/or the TokenTalkType parameter and will match what is returned by the appletalktype compatibility operator. | | |
|---------------|---------|---|---|--|
| | | Legal values: | Any string of 32 or fewer non-null characters. | |
| | | Errors: | typecheck | |
| EtherTalkZone | string | This parameter represents the zone piece of the EtherTalk entity name. | | |
| | | Legal values: | Any string of 32 or fewer non-null characters. | |
| | | Errors: | typecheck | |
| Filtering | name | This parameter indicates whether the input stream needs further filtering before the data can be correctly interpreted as a page description language. For the general definition of Filtering , see Table 3.4 on page 76. | | |
| | Warning | | In a normal network environment, Filtering should be set to /None or you will encounter communications problems. | |
| | | Legal values: | /InterpreterBased, /None | |
| | | Errors: | configurationerror, rangecheck, typecheck | |
| HasNames | boolean | - | is parameter always has a value of <i>false</i> . For the general sNames , see Table 3.4 on page 76. | |
| | | Legal value: | false | |
| | | Errors: | None. | |
| Interpreter | name | For the general | definition of Interpreter , see Table 3.4 on page 76. | |
| | | Legal values: | /PostScript, /AutoSelect, /Diablo630, /EpsonFX850, /HP7475A, /LaserJetIII, /LaserJetIIP, /PCL, /ProprinterXL | |
| | | Errors: | configurationerror, rangecheck, typecheck | |
| NodelD | integer | (<i>Read-only</i>) This parameter represents the local network address of the device. Legal addresses are values between 1 to 254 inclusive. If the value of NodelD is 0, this indicates that the address has not been established. The value is used as an address hint when first establishing addresses as part of | | |

| | | the EtherTalk protocol. As such, the parameter might not represent the actual address until that portion of the protocol is complete during initialization of the EtherTalk device. | |
|----------------|---------|--|---|
| | | Legal values: | Any integer between 0 and 254 inclusive. |
| | | Errors: | None. |
| On | boolean | For the general | definition of On , see Table 3.4 on page 76. |
| | | Legal values: | true, false |
| | | Errors: | configurationerror, typecheck |
| PrinterControl | name | For the general | definition of PrinterControl , see Table 3.4 on page 76. |
| | | Legal value: | /PSPrinter, /PJL |
| | | Errors: | configurationerror, rangecheck, typecheck |
| Туре | name | • | is parameter always has a value of /Communications. For the on of Type , see Table 3.3 on page 69. |
| | | Legal value: | /Communications |
| | | Errors: | None. |
| | | TokenTalk Communications Parameters | |
| | | Table 3.10 on page 95 lists those parameters typically found in the device parameter sets named %TokenTalk%, %TokenTalkB%, %TokenTalkC% and so on. | |
| | | Table 3.10 Parameters present in %TokenTalk% communications parametersets | |
| Key | Туре | Semantics | |
| Address | string | (<i>Read-only</i>) This parameter is a unique string that represents the TokenRing address of the unit. The string is of the form (<i>xx</i> : <i>xx</i> : <i>xx</i> : <i>xx</i> : <i>xx</i>), where each <i>x</i> represents a digit in hexadecimal. | |
| | | Legal values: | A string of 17 characters representing a legal address. |
| | | Errors: | None. |
| Bridging | name | Bridging, on the token ring, can be done in several different ways. When this parameter is set to /Transparent, this implies a transparent bridging where the entire "universe" is one large single ring structure and all identities are unique. When set to /SourceRoute, routing is done via specifying an explicit | |

| | | path including the ring identification, RIF. When set to the default value /Adaptive, the software will automatically recognize the routing style and respond in kind (either as a one-time determination or when processing each connection). | |
|------------------|---------|--|--|
| | | Legal values: | /Transparent, /SourceRoute, /Adaptive |
| | | Errors: | configurationerror, typecheck |
| DelayedOutputClo | | | |
| | boolean | For the general | definition of DelayedOutputClose , see Table 3.4 on page 76. |
| | | Legal values: | true, false |
| | | Errors: | None. |
| Enabled | boolean | For the general | definition of Enabled , see Table 3.4 on page 76. |
| | | Legal values: | true, false |
| | | Errors: | configurationerror, typecheck |
| Filtering | name | before the data | indicates whether the input stream needs further filtering can be correctly interpreted as a page description language. definition of Filtering , see Table 3.4 on page 76. |
| | Warning | In a normal network environment, Filtering should be set to /None or you will encounter communications problems. | |
| | | Legal values: | /InterpreterBased, /None |
| | | Errors: | configurationerror, rangecheck, typecheck |
| HasNames | boolean | | is parameter always has a value of <i>false</i> . For the general sNames , see Table 3.4 on page 76. |
| | | Legal value: | false |
| | | Errors: | None. |
| Interpreter | name | For the general | definition of Interpreter, see Table 3.4 on page 76. |
| | | Legal values: | /PostScript, /AutoSelect, /Diablo630, /EpsonFX850, /HP7475A, /LaserJetIII, /LaserJetIIP, /PCL, /ProprinterXL |
| | | Errors: | configurationerror, rangecheck, typecheck |

| NodeID | integer | (<i>Read-only</i>) This parameter represents the local network address of the device. Legal addresses are values between 1 to 254, inclusive. If the value of NodelD is 0, this indicates that the address has not been established. The value is used as an address hint when first establishing addresses as part of the TokenTalk protocol. As such, the parameter might not represent the actual address until that portion of the protocol is complete during initialization of the TokenTalk device. | |
|----------------|---------|--|---|
| | | Legal values: | An integer between 0 and 254 inclusive. |
| | | Errors: | None. |
| On | boolean | For the general | definition of On , see Table 3.4 on page 76. |
| | | Legal values: | true, false |
| | | Errors: | configurationerror, typecheck |
| PrinterControl | name | For the general | definition of PrinterControl , see Table 3.4 on page 76. |
| | | Legal value: | /PSPrinter, /PJL |
| | | Errors: | configurationerror, rangecheck, typecheck |
| TokenTalkType | string | This parameter represents the <i>type</i> piece of the TokenTalk <i>entity name</i> . The <i>entity name</i> consists of three pieces: <i>zone, type</i> and <i>object</i> , each of which is a string of 32 or fewer non-null characters. The <i>object</i> piece is set to the value of the PrinterName system parameter. The <i>zone</i> is set to the printer zone name. | |
| | | If the printer also supports LocalTalk and/or EtherTalk communications, setting the TokenTalkType string will set the LocalTalkType and/or EtherTalkType parameter to the same value. The appletalktype compatibility operator will reflect a change to the TokenTalkType parameter. Therefore, getting the TokenTalkType parameter will always yield the same value as getting the LocalTalkType and/or the EtherTalkType parameter and will match what is returned by the appletalktype compatibility operator. | |
| | | Legal values: | Any string of 32 or fewer non-null characters. |
| | | Errors: | typecheck |
| Туре | name | • | is parameter always has a value of /Communications. For the on of Type , see Table 3.3 on page 69. |
| | | Legal value: | /Communications |
| | | Errors: | None. |

 Zone
 string
 This parameter represents the zone piece of the TokenTalk entity name.

 Legal value:
 Any string of 32 or fewer non-null characters.

 Errors:
 typecheck

OSI Application Layer Communications Parameters

This section describes those device parameter sets that correspond to the application protocol layer. This is the layer to which the PostScript interpreter (or language emulator) attaches for the purpose of receiving jobs and sending data back to the host. Certain parameter sets have been defined by Adobe Systems, Inc. which allow for the use of the TCP/IP protocol over Ethernet. These are %LPR%, %AppSocket% and %Telnet%. There are also parameter sets associated with the Novell Netware application layer. They are %RemotePrinter% and %PrintServer%. Each of these sets identifies a unique job source device for the PostScript interpreter or language emulator.

Node Address

Before listing the various network communications parameter sets, we must define the term *node address*. A node address is a unique address for a node on some network. The node address is in the form appropriate for the protocol being used to communicate with the node. The following table lists the various forms that a node address can take.

| Protocol | Node address forms | Description |
|----------------|-----------------------|--|
| TCP/IP | N.N.N.N | Each <i>N</i> is a decimal number in the range 0 to 255. |
| Novell SPX/IPX | XXXXXXXXX:xxx | xxxxxxxx |
| | | Each X and each x is a hexadecimal digit in the range 0 to F (upper or lower case) XXXXXXXX is the network part of the address and xxxxxxxxx is the Media Access Control part known as the Novell Node Number. |
| AppleTalk DDP | N.N.n | Each <i>N</i> and each n are decimal numbers in the range of 0 to 25. <i>N</i> . <i>N</i> represent the network part of the address and n represents the node ID. |

 Table 3.11
 Node address forms

LPR

The UNIX command lpr has the effect of sending a printer job to a printer. On the printer side, the LPR device name is used as the job source for incoming lpr jobs. There is an %LPR% device parameter set, and it is described in Table 3.9 on page 93. TCP port 515 is used for LPR. Because LPR (or lpr daemon) is by definition unidirectional, any %stdout or %stderr information is transmitted by means of the Syslog facility described in "Syslog" on page 114. The LPR service depends upon the TCP/IP protocol.

 Table 3.12 Parameters present in the %LPR% communications parameter set

| Key | Туре | Semantics | |
|-------------|---------|---|---|
| Enabled | boolean | For the general | definition of Enabled , see Table 3.4 on page 76. |
| | | Legal values: | true, false |
| | | Errors: | configurationerror, typecheck |
| Filtering | name | This parameter indicates whether the input stream needs further filte before the data can be correctly interpreted as a page description lan For the general definition of Filtering , see Table 3.4 on page 76. | |
| | Warning | | vork environment, Filtering should be set to ll encounter communications problems. |
| | | Legal values: | /InterpreterBased, /None |
| | | Errors: | configurationerror, rangecheck, typecheck |
| HasNames | boolean | ean (<i>Read-only</i>) This parameter always has a value of <i>false</i> . For the g definition of HasNames , see Table 3.4 on page 76. | |
| | | Legal value: | false |
| | | Errors: | None. |
| Interpreter | name | For the general definition of Interpreter, see Table 3.4 on page 76. | |
| | | Legal values: | /PostScript, /AutoSelect, /Diablo630, /EpsonFX850, /HP7475A, /LaserJetIII, /LaserJetIIP, /PCL, /ProprinterXL |
| | | Errors: | configurationerror, rangecheck, typecheck |

| On | boolean | For the general definition of On , see Table 3.4 on page 76. | | |
|----------------|-----------------------|---|---|--|
| | | Legal values: | true, false | |
| | | Errors: | configurationerror, typecheck | |
| PrinterControl | name | For the general | definition of PrinterControl , see Table 3.4 on page 76. | |
| | | Legal value: | /PSPrinter, /PJL | |
| | | Errors: | configurationerror, rangecheck, typecheck | |
| PrintHost | string | This parameter is a list of at most two IP mask/address pairs where the mask is applied to the given IP address to specify which hosts are allowed to make LPR connections. The slash is used as a delimiter between the two subfields. If two address pairs are specified, they are separated by a space delimiter. The mask, which has the same syntax as the IP address, is optional. If an address is specified with no corresponding mask, a mask of 255.255.255.255 is assumed. | | |
| | | A mask/address pair in which the mask is not specified, for example, would be: | | |
| | | 138.46.24.37 | | |
| | | Two IP mask/address pairs would have the format: | | |
| | | 255.255.255.0/138.46.24.37 255.255.255.0/138.46.24.38 | | |
| | | Legal values: An empty string or a string (of 63 or fewer non-null characters) which specifies up to 2 IP mask/addresses separated by the ASCII blank character. An IP address can be of the form <i>N.N.N.N</i> where each <i>N</i> is a decimal number in the range 0 to 255. IP addresses cannot be set to illegal values (e.g., trying to use an IP address equal to 0.0.0, 127.0.0, 255.255.255.255, <i>N.N.N.</i> 255 or other illegal values will result in a rangecheck error). | | |
| | | Errors: | typecheck, limitcheck, rangecheck | |
| ReceiveWindowS | ize integer | throughput. Th for use by the r | receive window size is a means of tuning the code for optimal is setting is enacted at boot time, when memory is allocated network communications software. The actual window size is en the connection is opened and may be smaller than this | |

| | | parameter states in order to accommodate the host's expectations. The receive window size specified here overrides any request for this parameter in the associated sets of type /Parameters, for example, %TCP%. | | |
|----------------|---------|---|---|--|
| | | Legal value: | An integer in the range from 1024 to 65535. | |
| | | Errors: | typecheck, rangecheck | |
| SendWindowSize | integer | throughput. This for use by the ne established whe parameter states window size spe | send window size is a means of tuning the code for optimal s setting is enacted at boot time, when memory is allocated etwork communications software. The actual window size is n the connection is opened and may be smaller than this is in order to accommodate the host's expectations. The send ecified here overrides any request for this parameter in the of type /Parameters, for example, %TCP%. | |
| | | Legal value: | An integer in the range from 1024 to 65535. | |
| | | Errors: | typecheck, rangecheck | |
| Туре | name | (<i>Read-only</i>) This parameter always has a value of /Communications. F general definition of Type , see Table 3.3 on page 69. | | |
| | | Legal value: | /Communications | |
| | | Errors: | None. | |
| | | | | |

AppSocket

AppSocket was created to support TranScript[™] software from Adobe Systems, Inc. It provides a more robust interface than LPR because it utilizes bidirectional communications directly. The AppSocket protocol can be used by drivers other than TranScript and for transmitting data other than PostScript language jobs.

| | | parameter set | | |
|---------------------------|---------|--|--|--|
| Key | Туре | Semantics | | |
| ControlPortNumber integer | | This parameter denotes a port used by the unit for the purpose of handshaking between the host and the unit while setting up a session. A session with the printer prevents other hosts from being able to interrupt the printer to run other jobs. Communications is via TCP, not UDP. The suggested default value is 9101. | | |
| | | Legal values: | A positive integer representing a port number not reserved by any of the standard services. | |
| | | Errors: | typecheck, rangecheck, configurationerror | |
| | Warning | An error is <u>not</u> r purpose is speci | aised when a port number previously reserved for some other fied. | |
| DataPortNumber integer | | This parameter denotes a bidirectional port for transmission of printer language jobs. The suggested default value is 9100. Users are free to use another port number to avoid a conflict with another unit on the network already using 9100. | | |
| | | Legal values: | A positive integer representing a p ort number not reserved by any of the standard services. | |
| Warning | | An error is <u>not</u> r purpose is specij | aised when a port number previously reserved for some other fied. | |
| | | Errors: | typecheck, rangecheck, configurationerror | |
| DelayedOutputCle | ose | | | |
| boolean | | For the general | definition of DelayedOutputClose , see Table 3.4 on page 76. | |
| | | Legal values: | true, false | |
| | | Errors: | None. | |
| Enabled | boolean | For the general | definition of Enabled , see Table 3.4 on page 76. | |
| | | Legal values: | true, false | |
| | | Errors: | configurationerror, typecheck | |
| Filtering | name | before the data | indicates whether the input stream needs further filtering can be correctly interpreted as a page description language. definition of Filtering , see Table 3.4 on page 76. | |

Table 3.13 Parameters present in the %AppSocket% communications parameter set

| | Warning | In a normal network environment, Filtering should be set to /None or you will encounter communication problems. | |
|-----------------------------|---------|---|---|
| | | Legal values: | /InterpreterBased, /None |
| | | Errors: | configurationerror, rangecheck, typecheck |
| HasNames | boolean | (<i>Read-only</i>) This parameter always has a value of <i>false</i> . For the general definition of HasNames , see Table 3.4 on page 76. | |
| | | Legal value: | false |
| | | Errors: | None. |
| Interpreter | name | For the general | definition of Interpreter, see Table 3.4 on page 76. |
| | | Legal values: | /PostScript, /AutoSelect, /Diablo630, /EpsonFX850, /HP7475A, /LaserJetIII, /LaserJetIIP, /PCL, /ProprinterXL |
| | | Errors: | configurationerror, rangecheck, typecheck |
| On | boolean | For the general | definition of On , see Table 3.4 on page 76. |
| | | Legal values: | true, false |
| | | | |
| | | Errors: | configurationerror, typecheck |
| PrinterControl | name | | configurationerror , typecheck definition of PrinterControl , see Table 3.4 on page 76. |
| PrinterControl | name | | |
| PrinterControl | name | For the general | definition of PrinterControl , see Table 3.4 on page 76. |
| PrinterControl PrintHost | name | For the general Legal value: Errors: This parameter is applied to the LPR connection If two address p mask, which ha | definition of PrinterControl , see Table 3.4 on page 76. |
| | | For the general Legal value: Errors: This parameter is applied to the LPR connection If two address p mask, which ha is specified with assumed. | definition of PrinterControl , see Table 3.4 on page 76. /PSPrinter, /PJL configurationerror , rangecheck , typecheck is a list of at most two IP mask/address pairs where the mask given IP address to specify which hosts are allowed to make as. The slash is used as a delimiter between the two subfields. airs are specified, they are separated by a space delimiter. The s the same syntax as the IP address, is optional. If an address |
| | | For the general Legal value: Errors: This parameter is applied to the LPR connection If two address p mask, which ha is specified with assumed. A mask/address be: | definition of PrinterControl , see Table 3.4 on page 76. /PSPrinter, /PJL configurationerror , rangecheck , typecheck is a list of at most two IP mask/address pairs where the mask given IP address to specify which hosts are allowed to make as. The slash is used as a delimiter between the two subfields. airs are specified, they are separated by a space delimiter. The s the same syntax as the IP address, is optional. If an address a no corresponding mask, a mask of 255.255.255.255 is |
| | | For the general Legal value: Errors: This parameter is applied to the LPR connection If two address p mask, which ha is specified with assumed. A mask/address be: | definition of PrinterControl , see Table 3.4 on page 76. /PSPrinter, /PJL configurationerror , rangecheck , typecheck is a list of at most two IP mask/address pairs where the mask given IP address to specify which hosts are allowed to make as. The slash is used as a delimiter between the two subfields. airs are specified, they are separated by a space delimiter. The s the same syntax as the IP address, is optional. If an address n o corresponding mask, a mask of 255.255.255.255 is apair in which the mask is not specified, for example, would |

| | Legal values: | An empty string or a string (of 63 or fewer non-null characters) which specifies up to 2 IP mask/addresses separated by the ASCII blank character. An IP address can be of the form <i>N.N.N.N</i> where each <i>N</i> is a decimal number in the range 0 to 255. IP addresses cannot be set to illegal values (e.g., trying to use an IP address equal to 0.0.0, 127.0.0.0, 255.255.255.255, <i>N.N.N.</i> 255 or other illegal values will result in a rangecheck error). |
|--------------------------|--|--|
| | Errors: | typecheck, limitcheck, rangecheck |
| ReceiveWindowSize | | |
| intege | Specifying the receive window size is a means of tuning the code for optimal throughput. This setting is enacted at boot time, when memory is allocated for use by the network communications software. The actual window size is established when the connection is opened and may be smaller than this parameter states in order to accommodate the host's expectations. The receive window size specified here overrides any request for this parameter in the associated sets of type /Parameters, for example, %TCP%. | |
| | Legal value: | An integer in the range from 1024 to 65535. |
| | Errors: | typecheck, rangecheck |
| SendWindowSize integer | Specifying the send window size is a means of tuning the code for optimal throughput. This setting is enacted at boot time, when memory is allocated for use by the network communications software. The actual window size is established when the connection is opened and may be smaller than this parameter states in order to accommodate the host's expectations. The send window size specified here overrides any request for this parameter in the associated sets of type /Parameters, for example, %TCP%. | |
| | established whe parameter state window size sp | en the connection is opened and may be smaller than this s in order to accommodate the host's expectations. The send ecified here overrides any request for this parameter in the |
| | established whe parameter state window size sp | en the connection is opened and may be smaller than this s in order to accommodate the host's expectations. The send ecified here overrides any request for this parameter in the |
| | established whe parameter state window size sp associated sets | en the connection is opened and may be smaller than this s in order to accommodate the host's expectations. The send ecified here overrides any request for this parameter in the of type /Parameters, for example, %TCP%. |
| StatusPortNumber integer | established whe parameter state window size sp associated sets Legal value: Errors: This parameter status informati via UDP, not th Users may use | en the connection is opened and may be smaller than this s in order to accommodate the host's expectations. The send ecified here overrides any request for this parameter in the of type /Parameters, for example, %TCP%. An integer in the range from 1024 to 65535. |

| | Warning | An error is not raised when a port number is specified that has been previously reserved for some other purpose. | | |
|----------------|---------|---|---|--|
| | | Errors: | typecheck, rangecheck, configurationerror | |
| Туре | name | (<i>Read-only</i>) This parameter always has a value of /Communications. For the general definition of Type , see Table 3.3 on page 69. | | |
| | | Legal value: | /Communications | |
| | | Errors: | None. | |
| | | Telnet | | |
| | | Telnet gives network users interactive access to and exclusive use of the PostScript interpreter (or emulator). Port 23 is used for Telnet. Telnet is a TCP/IP network service. | | |
| | | Table 3.14Parset | ameters present in the %Telnet% communications parameter | |
| Key | Туре | Semantics | | |
| DelayedOutputC | boolean | For the general definition of DelayedOutputClose , see Table 3.4 on page 76. | | |
| | | Legal values: | true, false | |
| | | Errors: | None. | |
| Enabled | boolean | For the general | definition of Enabled , see Table 3.4 on page 76. | |
| | | Legal values: | true, false | |
| | | Errors: | configurationerror, typecheck | |
| HasNames | boolean | (<i>Read-only</i>) This parameter always has a value of <i>false</i> . For the general definition of HasNames , see Table 3.4 on page 76. | | |
| | | Legal value: | false | |
| | | Errors: | None. | |
| Interpreter | name | For the general | definition of Interpreter , see Table 3.4 on page 76. | |
| | | Legal values: | /PostScript, /AutoSelect, /Diablo630, /EpsonFX850, /HP7475A, /LaserJetIII, /LaserJetIIP, /PCL, /ProprinterXL | |
| | | Errors: | configurationerror, rangecheck, typecheck | |

| On | boolean | For the general definition of On , see Table 3.4 on page 76. | |
|------------------|---------|--|---|
| | | Legal values: | true, false |
| | | Errors: | configurationerror, typecheck |
| PrinterControl | name | For the general | definition of PrinterControl , see Table 3.4 on page 76. |
| | | Legal value: | /PSPrinter, /PJL |
| | | Errors: | configurationerror, rangecheck, typecheck |
| Туре | name | | is parameter always has a value of /Communications. For the on of Type , see Table 3.3 on page 69. |
| | | Legal value: | /Communications |
| | | Errors: | None. |
| | | | mata Deintan |
| | | The Novell Re | mote Printer |
| | | This is an application that is managed by a Novell print server and takes print jobs downloaded from a print server. A remote printer may be shared by many print servers. | |
| | | Table 3.15Paraparameter set | ameters present in the %RemotePrinter% communications |
| Key | Туре | Semantics | |
| DelayedOutputClo | ose | | |
| | boolean | For the general | definition of DelayedOutputClose , see Table 3.4 on page 76. |
| | | Legal values: | true, false |
| | | Errors: | None. |
| Enabled | boolean | For the general | definition of Enabled , see Table 3.4 on page 76. |
| | | Legal values: | true, false |
| | | Errors: | configurationerror, typecheck |

| Filtering | name | For the general definition of Filtering , see Table 3.4 on page 76. Filtering allows for transport of data not initially intended for this network protocol. For example, if the host environment thought it was transmitting data over a parallel interface, such as LPT of a PC, and the printer is connected through a network interface, Filtering would need to be set to /InterpreterBased. | |
|----------------|---------|--|---|
| | | Legal values: | /InterpreterBased, /None |
| | | Errors: | configurationerror, rangecheck, typecheck |
| HasNames | boolean | | is parameter always has a value of <i>false</i> . For the general sNames , see Table 3.4 on page 76. |
| | | Legal value: | false |
| | | Errors: | None. |
| Interpreter | name | For the general | definition of Interpreter, see Table 3.4 on page 76. |
| | | Legal values: | /PostScript, /AutoSelect, /Diablo630, /EpsonFX850, /HP7475A, /LaserJetIII, /LaserJetIIP, /PCL, /ProprinterXL |
| | | Errors: | configurationerror, rangecheck, typecheck |
| On | boolean | For the general | definition of On , see Table 3.4 on page 76. |
| | | Legal values: | true, false |
| | | Errors: | configurationerror, typecheck |
| PrinterControl | name | For the general | definition of PrinterControl , see Table 3.4 on page 76. |
| | | Legal value: | /PSPrinter, /PJL |
| | | Errors: c | onfigurationerror, rangecheck, typecheck |
| Туре | | • | is parameter always has a value of /Communications. For the on of Type , see Table 3.3 on page 69. |
| | | Legal value: | /Communications |
| | | Errors: None. | |

The Novell Print Server

This is the application that communicates with Novell file servers to download print jobs from the print queues. A print server may communicate with multiple file servers and access multiple print queues.

| Key | Туре | Semantics | |
|-----------------|----------------|---|--|
| DelayedOutputCl | ose boolean | For the general | definition of DelayedOutputClose , see Table 3.4 on page 76. |
| | | Legal values: | true, false |
| | | Errors: | None. |
| Enabled | boolean | For the general | definition of Enabled , see Table 3.4 on page 76. |
| | | Legal values: | true, false |
| | | Errors: | configurationerror, typecheck |
| Filtering | name | For the general definition of Filtering , see Table 3.4 on page 76. Filtering allows for transport of data not initially intended for this network protocol For example, if the host environment thought it was transmitting data over parallel interface, such as LPT of a PC, and the printer is connected through network interface, Filtering would need to be set to /InterpreterBased. | |
| | | Legal values: | /InterpreterBased, /None |
| | | Errors: | configurationerror, rangecheck, typecheck |
| HasNames | boolean | blean (<i>Read-only</i>) This parameter always has a value of <i>false</i> . For the definition of HasNames , see Table 3.4 on page 76. | |
| | | Legal value: | false |
| | | Errors: | None. |
| Interpreter | name | The For the general definition of Interpreter , see Table 3.4 on page 76. | |
| | | Legal values: | /PostScript, /AutoSelect, /Diablo630, /EpsonFX850, /HP7475A, /LaserJetIII, /LaserJetIIP, /PCL, /ProprinterXL |
| | | Errors: | configurationerror, rangecheck, typecheck |
| LoginPassword | string | uses to gain acc | meter specifies the password that the print server application sess to the job queue. Setting this parameter to the empty that no password has been specified. The value of this |

Table 3.16 Parameters present in the %PrintServer% communications parameter set

| | | parameter returned by the currentdevparams operator is the string (INVALID) regardless of what the password is set to. Attempts to set the LoginPassword to the string (INVALID) will be ignored. | | |
|-----------------|---------|--|--|--|
| | | Legal values: | A string of up to 32 characters. | |
| | | Errors: | limitcheck, typecheck | |
| On | boolean | For the general | definition of On , see Table 3.4 on page 76. | |
| | | Legal values: | true, false | |
| | | Errors: | configurationerror, typecheck | |
| PreferredServer | string | (<i>Read-write</i>) PreferredServer is the name of the fileserver that the PrintServer attempts to attach to in order to service queues. The validity of the PreferredServer name is not checked; the value is passed directly to the nearest fileserver for routing request. Novell 3.x fileserver names are limited to 47 characters; spaces and the characters " $* + , \backslash / $; := <>? [] are illegal. Novel 4.x limits the parameter length to 64 characters. Spaces are legal but not desirable. Novell 4.x converts spaces to underscores. | | |
| | Note | We do not convert spaces, and spaces may not work on Novell 3.x. | | |
| | | Legal values: | A string of up to 64 characters. The default is an empty string. | |
| | | Errors: | typecheck, limitcheck | |
| PrinterControl | name | For the general | definition of PrinterControl , see Table 3.4 on page 76. | |
| | | Legal value: | /PSPrinter, /PJL | |
| | | Errors: | configurationerror, rangecheck, typecheck | |
| Туре | | (<i>Read-only</i>) This parameter always has a value of /Communications. For the general definition of Type , see Table 3.3 on page 69. | | |
| | | Legal value: | /Communications | |
| | | Errors: | None. | |

Parameter Sets that Correspond to Various Network Services

This section covers the device parameter sets of type /Parameters that control various network services. The services are known as SNMP and Syslog.

Local Area Transport

The Local Area Transport (LAT) protocol is used primarily for communication between hosts and terminal servers. Often, these terminal servers have a printing device attached, making it possible to print from a given set of hosts to a particular set of printers on a local area network. The parameters in Table 3.17 on page 110 describe values germaine to the LAT protocol when used inside a printing device.

| Key | Туре | Semantics | |
|---------------|---------------------------|--|--|
| DelayedOutpu | t Close boolean | For the general definition of DelayedOutputClose , see Table 3.4 on p | |
| | | Legal values: | true, false |
| | | Errors: | None. |
| Enabled | boolean | For the general | definition of Enabled , see Table 3.4 on page 76. |
| | | Legal values: | true, false |
| | | Errors: | configurationerror, typecheck |
| Filtering | name | For the general definition of Filtering , see Table 3.4 on page 76. Filt allows for transport of data not initially intended for this network pr For example, if the host environment thought it was transmitting dat parallel interface, such as LPT of a PC, and the printer is connected t network interface, Filtering would need to be set to /InterpreterBase | |
| | | Legal values: | /InterpreterBased, /None |
| | | Errors: | configurationerror, rangecheck, typecheck |
| Groups string | | A group is defir groups in a strir | defines the groups allowed to access a device (printer device). ned as an integer value in the range 0-255. Designate multiple ng using a space as a delimiter; designate a range of groups or example, (3-8 200 145-160). The default value is 0, which access. |
| | | Legal values: | 0 to 255 |
| | | Errors: | rangecheck |

 Table 3.17 Parameters present in the %LAT% communications parameter set

| HasNames | boolean | (<i>Read-only</i>) This parameter always has a value of <i>false</i> . For the general definition of HasNames , see Table 3.4 on page 76. | | |
|----------------|---------|---|---|--|
| | | Legal value: | false | |
| | | Errors: | None. | |
| Interpreter | name | For the general | definition of Interpreter , see Table 3.4 on page 76. | |
| | | Legal values: | /PostScript, /AutoSelect, /Diablo630, /EpsonFX850, /HP7475A, /LaserJetIII, /LaserJetIIP, /PCL, /ProprinterXL | |
| | | Errors: | configurationerror, rangecheck, typecheck | |
| KeepaliveTimer | integer | - | specifies the interval at which the circuit layer exchanges ssages to maintain circuits when no session traffic is present. | |
| | | Legal values: | 10 to 180 seconds | |
| | | Errors: | rangecheck | |
| MulticastTimer | integer | This parameter specifies the interval at which directory service advertisements (SAs) are multicast to advertise the printer's service. | | |
| | | Legal values: | 10 to 1 80 seconds | |
| | | Errors: | rangecheck | |
| On | boolean | For the general | definition of On , see Table 3.4 on page 76. | |
| | | Legal values: | true, false | |
| | | Errors: | configurationerror, typecheck | |
| Physical | string | (<i>Read-only</i>) This parameter specifies the physical layer over which LAT is accessed. The string is set to a device parameter set corresponding to a physical communications medium, such as the string (%EthernetPhysical%). A network layer parameter set can be associated with one and only one physical layer parameter set by the Physical parameter. | | |
| | | Legal values: | A string of 32 or fewer non-null characters which specifies a physical layer. | |
| | | Errors: | None. | |

| PrinterControl | name | For the general definition of PrinterControl , see Table 3.4 on page 76. | | |
|-----------------|---------|--|---|--|
| | | Legal value: | /PSPrinter, /PJL | |
| | | Errors: | configurationerror, rangecheck, typecheck | |
| RetransmitTimer | integer | This parameter specifies the interval at which the circuit layer retransmi unacknowledged messages. | | |
| | | Legal values: | 1 to 10 seconds | |
| | | Errors: | rangecheck | |
| RetransmitLimit | integer | This parameter specifies the number of retransmissions that will be attempted before a circuit is declared dead. | | |
| | | Legal values: | 4 to 120 | |
| | | Errors: | rangecheck | |
| Туре | name | (<i>Read-only</i>) This parameter always has a value of /Communications. For the general definition of Type , see Table 3.3 on page 69. | | |
| | | Legal value: | /Communications | |
| | | Errors: | None. | |
| | | | | |

SNMP

SNMP (Simple Network Management Protocol) provides a means for the system administrator to query for information about the unit. The information that can be queried is driven by a database called a Management Information Base (MIB). Refer to "A Simple Network Management Protocol" for details about SNMP⁴. It is not a communications port for PostScript language jobs, thus the parameter set is of type /Parameters. The parameters listed in Table 3.18 on page 113 are those SNMP parameters that need to be accessible from the PostScript language. These are the only parameters that are changeable from an environment separate from SNMP (the net-work side). The rules about when changes take effect to each parameter within this parameter set are described in Table 3.18 on page 113.

^{4.} Case, Fedor, Schoffstall, and Davin, "A Simple Network Management Protocol," Request for Comments 1157, DDN Network Information Center, SRI International, May 1990.

| Key | Туре | Semantics | | |
|-------------|--------|---|--|--|
| PrivateHost | string | This parameter is a single node address (refer to Table 3.11 on page 98) per protocol of a host that is able to set those SNMP variables that can be written; an empty string indicates that no host has access. The empty string is the usual default value so that the unit will need to have this parameter explicitly set via the PostScript operator setdevparams prior to using SNMP. | | |
| | | Legal values: | An empty string or a string (of 49 or fewer non-null characters) which specifies up to one node address per protocol separated by the ASCII blank character. | |
| | | Errors: | typecheck, rangecheck, limitcheck | |
| SysContact | string | | is to use the name and phone number or address of the person the unit. Changes to this parameter take effect immediately. | |
| | | Legal value: | A string of 32 or fewer non-null characters. | |
| | | Errors: | typecheck, limitcheck | |
| SysLocation | string | Location of the raster output device unit. Changes to this parameter take effect immediately. | | |
| | | Legal value: | A string of 32 or fewer non-null characters. | |
| | | Errors: | typecheck, limitcheck | |
| SysName | string | | ster output device unit (expected by SNMP). Changes to this effect immediately. | |
| | | Legal value: | A string of 32 or fewer non-null characters. | |
| | | Errors: | typecheck, limitcheck | |
| TrapHost | string | This parameter is a list of one or more (<i>node-address/community</i>) pairs for each protocol with a host that is able to receive traps. Refer to Table 3.11 on page 98 for the syntax of a node address. A slash is used as a delimiter between the <i>node-address</i> and the <i>community</i> string. The ASCII blank is used to separate each pair in the list. The <i>community</i> string portion is case insensitive. An empty string indicates that no traps are being sent to the host. Here are some example <i>community</i> strings: | | |
| | | public | | |
| | | • proxy | | |
| | | private | | |

| Table 3.18 | Parameters | present | in the | %SNMP% | parameter set |
|------------|------------|---------|--------|--------|---------------|
|------------|------------|---------|--------|--------|---------------|

| | | - | e value (130.248.224.46/public) is an IP address for a trap public community. | |
|---------|--------|---|---|--|
| | | The empty string is the usual default value so that the unit will nee this parameter explicitly set via the PostScript operator setdevpara to using the trap host facility. | | |
| | | Legal values: | An empty string or a string which specifies one or more (<i>node-address/community</i>) pairs separated by the ASCII blank character. | |
| | | Errors: | typecheck, rangecheck, limitcheck | |
| Туре | name | | is parameter always has a value of /Parameters. For the on of Type , see Table 3.3 on page 69. | |
| | | Legal value: | /Parameters | |
| | | Errors: | None. | |
| | Sy | | | |
| | | LogPriority val Most of the mer any other pertin for %Syslog% i | ing facility that sends log messages back to a UNIX host. The lue indicates which log messages will be seen by the host. ssages contain network-specific information, but may include nent information the unit wishes to convey. Communication is via the UDP (User Datagram Protocol) transport layer. parameter set do not take effect until the unit is reinitialized. | |
| | | Table 3.19 Par | ameters present in the %Syslog% parameter set | |
| Key | Туре | Semantics | | |
| LogHost | string | This string contains an IP address for a host that receives Syslog messages from the unit. An empty string indicates that no Syslog messages are to be sent by the unit. A null string implies that Syslog messages are disabled. | | |
| | | Legal values: | An empty string or a string (of 15 or fewer non-null characters) which specifies a legal IP address. An IP address is of the form $N.N.N.N$ where each N is a decimal number in the range 0 to 255. Trying to use an IP address equal to 0.0.0, 255.255.255.255 or $N.N.N.255$ will result in a rangecheck error. | |
| | | Errors: | typecheck, limitcheck | |

| LogPriority | integer | This parameter designates which logging messages are to be sent of Syslog host. All logging messages associated with the specified Lc and those of higher priority (smaller numbers are higher priority) a The following is a list, from the BSD (Berkeley Software Distributi and SunOS [™] convention, of priorities and their corresponding means | | |
|-------------|---------|---|---|--|
| | | 0 1 | Jnit is no longer usable. | |
| | | | Messages indicating immediate action is needed on the part of a system administrator. | |
| | | 2 0 | Critical error messages. | |
| | | 3 H | Error messages. | |
| | | 4 V | Varning messages. | |
| | | 5 N | Normal but significant conditions. | |
| | | 6 I | nformational messages. | |
| | | 7 I | Debugging messages. | |
| | | Legal values: | An integer in the range from 0 to 7. | |
| | | Errors: | typecheck, rangecheck | |
| Туре | | | is parameter always has a value of /Parameters. For the on of Type , see Table 3.3 on page 69. | |
| | | Legal value: | /Parameters | |
| | | Errors: | None. | |
| | | Communication | ons Parameter Sets Which Correspond to ol Layers | |

This section describes the device parameter sets of type /Parameters that control the transport, network, data link and physical layers of the TCP/IP or IPX/SPX protocol services.

ТСР

TCP stands for Transmission Control Protocol and is the transport layer responsible for reliable data transfer by guaranteeing message delivery and reception. It is a connection-oriented protocol. If a packet is lost, it will be retransmitted. Changes to parameters in the TCP set do not take effect until the unit is reinitialized.

| Key | Туре | Semantics | |
|------------------------|---------|---|--|
| On | boolean | A value of <i>true</i> Otherwise it is o | means that the TCP protocol is activated at boot time. off. |
| | | Legal values: | true, false |
| | | Errors: | configurationerror, typecheck |
| ReceiveWindowS | ize | | |
| | integer | throughput. Thi for use by the ne established whe | eccive window size is a means of tuning the code for optima s setting is enacted at boot time, when memory is allocated etwork communications software. The actual window size is n the connection is opened and may be smaller than this s in order to accommodate the host's expectations. |
| | | Legal values: | An integer in the range from 1024 to 65535. |
| | | Errors: | typecheck, rangecheck |
| SendWindowSize integer | | throughput. Thi for use by the ne established whe | send window size is a means of tuning the code for optimal s setting is enacted at boot time, when memory is allocated etwork communications software. The actual window size is n the connection is opened and may be smaller than this s in order to accommodate the host's expectations. |
| | | Legal values: | An integer in the range from 1024 to 65535. |
| | | Errors: | typecheck, rangecheck |
| Type name | | • | is parameter always has a value of /Parameters. For the on of Type , see Table 3.3 on page 69. |
| | | | |
| | | Legal value: | /Parameters |

Table 3.20 Parameters present in the %TCP% parameter set

UDP is a connectionless (or datagram) protocol used in the TCP/IP networking suite. When using UDP with a peer host, there is no need for "handshaking" prior to communication. UDP packets are sent without any guarantee of delivery and may arrive at the destination in any order.

| | | | anelers present in the 700D1 70 parameter set | |
|------------------|----------|--|--|--|
| Key | Туре | Semantics | | |
| Checksum | boolean | This boolean specifies whether checksum values will be inserted in our packets formed by the software. The default should be <i>true</i> . | | |
| | | Legal values: | true, false | |
| | | Errors: | configurationerror, typecheck | |
| On | boolean | A value of <i>true</i> Otherwise it is o | means that the UDP protocol is activated at boot time. | |
| | | Legal values: | true, false | |
| | | Errors: | configurationerror, typecheck | |
| Туре | | | s parameter always has a value of /Parameters. For the on of Type , see Table 3.3 on page 69. | |
| | | Legal value: | /Parameters | |
| | | Errors: | None. | |
| | | IP | | |
| | | IP stands for Internet Protocol and is the network layer responsible for routing messages to their destinations. This layer decides which physical interface is to send outgoing messages and which transport layer is to receive incoming message. Changes to parameters in the IP set do not take effect until the unit is reinitialized. | | |
| | | Table 3.22 Pare | ameters present in the %IP% parameter set | |
| Key | Туре | Semantics | | |
| BroadcastAddress | s string | This parameter is the broadcast address mask used when broadcasting messages to the local network. BroadcastAddress shall reflect the current broadcast address mask in use by the unit. In order to "set" the BroadcastAddress explicitly and have it take effect the next time the unit initialized, you must have IPAddressDynamic set to false when issuing setdevparams. | | |
| | Note | NetworkMask g warning to the i | Address is not legal with respect to the IPAddress and given, it shall be changed to a value that is legal with no user. For example, suppose the IPAddress is 134.14.15.16 astAddress is 134.14.255.255. If the user changes | |

 Table 3.21
 Parameters present in the %UDP% parameter set

IPAddress to 134.15.15.16 without explicitly changing the *BroadcastAddress*, the *BroadcastAddress* shall automatically be changed to 134.15.255.255.

Legal values: A string of 15 or fewer non-null characters that specifies a legal **BroadcastAddress**. A **BroadcastAddress** is of the form *N.N.N.N* where each *N* is a decimal number in the range 0 to 255.

Errors: limitcheck, typecheck, rangecheck

GatewayAddress string This parameter contains the (destination-address/gateway-address) pairs to other networks. The empty string specifies that dynamic routing, if available in the product, shall be enabled. In accordance with the route command, a GatewayAddress is fully defined here as a *destination-address* and a gateway-address. The slash is used as a delimiter between the two subfields. Multiple address pairs can be specified and are separated by a space delimiter. The number of (destination-address/gateway-address) pairs is implementation-dependent. In accordance with the route command, a destination-address is defined as specifying the network address. A valid network address varies according to the class. A class A network address requires the first field be non-zero. The others may be zero (for a net with no subnets), or contain subnet address information. A class B network address requires the first two fields to be non-zero. A class C network address requires the first three fields to be non-zero. A network address of 0.0.0.0 is a special case used by default if no previous network address matches the desired target IP address. If multiple entries have the same address, then the earlier entry will be ignored. GatewayAddress shall reflect the current (destination address/gateway-address) pairs to other networks in use by the unit. The GatewayAddress parameter may be "set" explicitly at any time. It will only take effect upon unit initialization, and then only if the IPAddressDynamic parameter is set to false via setdevparams. If **IPAddressDynamic** is set to true at unit initialization time, the GatewayAddress parameter will not take effect. The routing information will be gathered via dynamic routing using a RIP (Routing Information Protocol) request to the network. The default should be the empty string, implying dynamic routing.

Legal values: An empty string or a string which specifies one or more legal (*destination-address/gateway address*) pairs. The maximum length of the string is 32*n* - 1, where *n* is the number of (*destination-address/gateway-address*) pairs. The value *n* is product-specific. These addresses are Internet Protocol addresses of the form *N.N.N.* where each *N* is a decimal number in the range

0 to 255. Loopback addresses (127.*N*.*N*.*N*) and broadcast addresses (*N*.*N*.255) are illegal for either the destination or gateway part of the pair.

Errors: limitcheck, typecheck, rangecheck

IPAddress string This is a unique string which represents the Internet Protocol address of the unit. The Internet Protocol address is mapped directly to the lowest physical address by which the unit is known (for example, EthernetAddress if Physical is %EthernetPhysical%). IPAddress shall reflect the current IP address in use by the unit. In order to "set" the IPAddress explicitly and have it take effect the next time the unit is initialized, you must have IPAddressDynamic set to *false* when issuing setdevparams. The default should be an empty string, which implies that the IP protocol layer is not active.

Note Whenever **IPAddressDynamic** is true, **currentdevparams** will return a value for the parameter **IPAddress** that has been determined by a BOOTP or RARP sequence during boot up. Changing the **IPAddress** parameter to some other value via **setdevparams** has the effect of changing the user explicit value which is only used if **IPAddressDynamic** is false. **currentdevparams** will return the user explicit value of **IPAddress** only when **IPAddressDynamic** is false.

Legal values: An empty string or a string (of 15 or fewer non-null characters) which specifies a legal IP address. An IP address is of the form *N.N.N.N* where each *N* is a decimal number in the range 0 to 255 (trying to set an IP address equal to 0.0.0.0, 255.255.255, 127.*N.N.N, N.N.N.O, N.N.*255 or any address whose first field is in the range 224 to 255 will result in a **rangecheck** error).

Errors: limitcheck, typecheck, rangecheck

IPAddressDynamic

boolean A value of true indicates that the **IPAddress** is obtained by a BOOTP or RARP (reverse address resolution protocol) sequence during boot up. The value of false means that the **IPAddress** must be explicitly set by a PostScript language job via **setdevparams** in order for connections to be made on the local network. The default value is usually false.

Legal values: *true*, *false*

Errors: typecheck

NetworkMask string This parameter indicates which fields of the IPAddress designate the network portion of the IP address and which designate the node portion. For example, the value 255.255.0 is a NetworkMask for a class B network

| | | with subnets. The NetworkMask is used to determine if a certain IP address on the same network as the unit. NetworkMask will reflect the current network mask in use by the unit. In order to "set" the NetworkMask explicitly and have it take effect the next time the unit is initialized, you make the IPAddressDynamic set to <i>false</i> when issuing setdevparams . | | |
|----------|---------|---|---|--|
| | | to appropriately | s is set to <i>true</i> , the GatewayAddress parameter should be set r legal values since dynamic routing is not always reliable s is received via RARP. | |
| | Note | If NetworkMask is set to a value that is not legal when compared to the <i>IPAddress</i> , the NetworkMask will be changed to a value that is legal with warning to the user. For example, if a class B <i>IPAddress</i> is given with a cA network mask, the NetworkMask shall be changed to the default class network mask. The default class A network mask is 255.0.0.0. The defaul class B network mask is 255.255.0.0. The default class C network mask 255.255.255.0. No subnets are accounted for in these default network mask mask mathematical set of the s | | |
| | | Legal values: | A string of 15 or fewer non-null characters which specifies a legal IP mask. IP masks are of the form $N.N.N.N$ where each N is a decimal number in the range 0 to 255. | |
| | | Errors: | limitcheck, typecheck | |
| On | boolean | A value of <i>true</i> Otherwise it ren | means that the IP protocol layer is activated at boot time. nains off. | |
| | | Legal values: | true, false | |
| | | Errors: | configurationerror, typecheck | |
| Physical | string | (<i>Read-only</i>) This parameter specifies the physical layer over which IP is accessed. The string is set to a device parameter set corresponding to a physical communications medium, such as the string (%EthernetPhysical? A network layer parameter set can be associated with one and only one physical layer parameter set by the Physical parameter. | | |
| | | Legal values: | A string of 32 or fewer non-null characters which specifies a physical layer. | |
| | | Errors: | None. | |

TransmitEncapsulation

| either an 802.2 Ethernet II hea | This parameter specifies the transmit encapsulation type. /SNAP indicates either an 802.2 header or an 802.5 header with a SNAP header. /DIX indicates Ethernet II headers. The default value should be /DIX for Ethernet. The default value is (and can reasonably only be) /SNAP for TokenRing. | |
|--|--|--|
| Legal values: | Legal values: /SNAP, /DIX | |
| Errors: | typecheck | |
| of connection (| ues have been introduced to eliminate dependencies on the type (Ethernet or TokenRing) used. Legal values in the 2016 ere /802.3-2-SNAP, /DIX and /802.5-2-SNAP. | |
| (<i>Read-only</i>) This parameter always has a value of /Parameters. For the general definition of Type , see Table 3.3 on page 69. | | |
| Legal value: | /Parameters | |
| Errors: | None. | |
| t | either an 802.2 Ethernet II hea default value is Legal values: Errors: These new valu of connection (Supplement we ene (Read-only) Th general definit: Legal value: | |

Sequenced Packet Exchange (SPX) Protocol

SPX is the Novell Netware connection oriented protocol. When using SPX to communicate with a peer host, there is "handshaking" before the connection is ready. The delivery of SPX packets are expected to be acknowledged to guarantee delivery and packets arrive in sequence at the destination. Unlike TCP, it does not provide a sliding window functionality for flow control.

| Table 3.23 | Parameters present | in the | %SPX% parameter set |
|------------|--------------------|--------|---------------------|
|------------|--------------------|--------|---------------------|

| Key | Туре | Semantics | |
|-----|---------|---|-------------------------------|
| On | boolean | A value of <i>true</i> means that the SPX protocol is activated at boot time. Otherwise it is off. | |
| | | Legal values: | true, false |
| | | Errors: | configurationerror, typecheck |

ReceiveWindowSize

| int | teger | Specifying the receive window size is a means of tuning the code for optimal throughput. This setting is enacted at boot time, when memory is allocated for use by the network communications software. The actual window size is established when the connection is opened and may be smaller than this parameter states in order to accommodate the host's expectations. | |
|--------|--|--|---|
| | | Legal values: | An integer in the range from 1024 to 59392. |
| | | Errors: | typecheck, rangecheck |
| Type n | name (<i>Read-only</i>) This parameter always has a value of general definition of Type , see Table 3.3 on page | | s parameter always has a value of /Parameters. For the n of Type , see Table 3.3 on page 69. |
| | | Legal value: | /Parameters |
| | Errors: None. | | None. |

Internetwork Packet Exchange (IPX) Protocol

IPX is the Novell Netware connectionless (or datagram) protocol. When using IPX with a peer host, there is no need for "handshaking" prior to communication. IPX packets are sent without any guarantee of delivery and may arrive at the destination in any order. Netware broadcasting is done using IPX.

 Table 3.24
 Parameters present in the %IPX% parameter set

| Key | Туре | Semantics | |
|----------|---------|---|---------------|
| Checksum | boolean | This boolean specifies whether checksum values will be inserted in outg packets formed by the software. The default should be <i>true</i> . | |
| | | Legal values: | true, false |
| | | Errors: | None. |
| HopCount | integer | (<i>Read-write</i>) This parameter specifies the maximum number of routers the print server will go through in trying to attach to fileservers while looking for queues to service. The preferred value is the smallest value needed to reach all of the printer's servers. A count of 15 is defined as trying to reach all reachable servers; a count of 16 is defined as unreachable. If the PreferredServer parameter is set, HopCount is ignored unless the PreferredServer is unreachable. A negative value or a value larger than 15 will default to 15. | |
| | | Legal values: | 0 through 15. |
| | | Errors: | typecheck |

| (<i>Read-only</i>) This parameter identifies the network in which the unit is located. The concatenation of the NetworkAddress and the Novell Node Number will uniquely identify the unit on the network. The Novell Node Number is derived from the Media Access Control (MAC) address of the networking media. For Ethernet, the Novell Node Number is the EthernetAddress parameter of the %EthernetPhysical% set. The NetworkAddress is obtained from the Novell file server on the local net upon booting the printer. | |
|--|---|
| Legal values: | An empty string or a string (of 8 or fewer non-null characters) which specifies a legal Novell network address. A Novell network address is of the form <i>XXXXXXXX</i> where each <i>X</i> represents a digit in hexadecimal in the range 0 to F. |
| Errors: | None. |
| A value of <i>true</i> means that the IPX protocol layer is activated at boot time. Otherwise it remains off. | |
| Legal values: | true, false |
| Errors: | configurationerror, typecheck |
| (<i>Read-only</i>) This parameter specifies the physical layer over which IPX is accessed. The string is set to a device parameter set corresponding to a physical communications medium, such as the string (%EthernetPhysical%) A network layer parameter set can be associated with one and only one physical layer parameter set by the Physical parameter. | |
| Legal values: | A string of 32 or fewer non-null characters which specifies a physical layer. |
| Errors: | None. |
| | |
| This parameter specifies the transmit encapsulation type. /NO_SNAP indicates either an 802.2 or 802.5 header without a SNAP header. /SNAP indicates either an 802.2 or 802.5 header with a SNAP header. The default value should be /802.3 when Physical is %EthernetPhysical% and /NO_SNAP when Physical is %TokenRingPhysical%. /DIX and /802.3 are applicable only to Ethernet. The default value is 802.3. /DIX indicates Ethernet Version II. /Adaptive indicates that, by the nature of the interaction between host and printer, an encapsulation format to use in responses to the host can be derived at boot time.The value of this parameter is checked solely for legality; it is not checked for applicability. The relationships between the values of TransmitEncapsulation , Physical , /EthernetPhysical, and /TokenRingPhysical are as follows: | |
| | located. The co Number will un Number is deriv networking med EthernetAddre upon booting th Legal values: Errors: A value of <i>true</i> Otherwise it ren Legal values: Errors: (<i>Read-only</i>) Th accessed. The s physical commu A network laye physical layer p Legal values: Errors: This parameter indicates either value should be /NO_SNAP who applicable only Ethernet Versio between host ar host can be deri for legality; it is |

| | | Novell FrameType | | TransmitEncapsulation | Physical | |
|------|------|---|---------|---|--|--|
| | | Ethernet_802.3 | | 802.3 | /EthernetPhysical | |
| | | Ethernet_802.2 | | NO_SNAP | /EthernetPhysical | |
| | | TOKEN_RING | | NO_SNAP | /TokenRingPhysical | |
| | | Ethernet_SNAP | | SNAP | /EthernetPhysical | |
| | | TOKEN_RING_SNAP | | SNAP | /TokenRingPhysical | |
| | | Ethernet_II | | DIX | /EthernetPhysical | |
| | | Any | | Adaptive | /EthernetPhysical or /TokenRingPhysical | |
| | Note | Legal values: Errors: These new value | typeche | | Adaptivel | |
| | | | | ult the 2016 Supplement f | | |
| Туре | name | e (<i>Read-only</i>) This parameter always has a value of /Para general definition of Type , see Table 3.3 on page 69. | | | | |
| | | Legal value: | /Parame | ters | | |
| | | Errors: | None. | | | |
| | | EthernetPhysic | | | | |
| | | | - | device parameter set corr | | |
| | | Ethernet connector and its | | s associated hardware and the data link layer | | |

Ethernet connector and its associated hardware and the data link layer software which handles events from this device. Changes to parameters in this set do not take effect until the unit is reinitialized.

 Table 3.25
 Parameters present in the %EthernetPhysical% parameter set

| Key | Туре | Semantics | | |
|-----------------|--------|---|--------------------------|--|
| ConnectorType | name | (<i>Read-only</i>) This parameter indicates which Ethernet connector type is being used. | | |
| | | Legal values: | /RJ45, /BNC, /AUI, /AAUI | |
| | | Errors: | None. | |
| EthernetAddress | string | (<i>Read-only</i>) This parameter returns a unique string that represents the Ethernet address of the unit. The string is of the form (<i>XX</i> : <i>XX</i> | | |

| | Note | When using Novell, the Ethernet address is also known as the Novell Node Number. | |
|---------|---------|--|---|
| | | Legal values: | A string of 17 characters representing a legal Ethernet address. |
| | | Errors: | None. |
| Name | string | | is parameter specifies the mnemonic name, such as (le0) for erface unit 0" or (so0) for "Sonic chip interface unit 0", for erface used. |
| | | Legal values: | Any string of 16 or fewer non-null characters. |
| | | Errors: | None. |
| On | boolean | A value of <i>true</i> Otherwise it rer | means that the Ethernet channel is enabled at boot time. nains off. |
| | | Legal values: | true, false |
| | | Errors: | configurationerror, typecheck |
| Туре | name | - | is parameter always has a value of /Parameters. For the on of Type , see Table 3.3 on page 69. |
| | | Legal value: | /Parameters |
| | | Errors: | None. |
| | | TokenRingPhysical | |
| | | Token Ring con software which | gPhysical% device parameter set corresponds to a physical nector and its associated hardware and the data link layer handles events from this device. Changes to parameters in ake effect until the unit is reinitialized. |
| | | Table 3.26 Parent | ameters present in the %TokenRingPhysical% parameter set |
| Key | Туре | Semantics | |
| Address | string | Ethernet addres | is parameter returns a unique string that represents the s of the unit. The string is of the form (<i>XX</i> : <i>XX</i> : <i>XX</i> : <i>XX</i> : <i>XX</i> : <i>XX</i>), presents a digit in hexadecimal. |
| | | Legal values: | A string of 17 characters representing a legal token ring address. |
| | | Errors: | None. |

| Bridging | name | Bridging, on the token ring, can be done in several different ways. When this parameter is set to /Transparent, this implies a transparent bridging where the entire "universe" is one large single ring structure and all identities are unique. When set to /SourceRoute, routing is done via specifying an explicit path including the ring identification, RIF. When set to /Adaptive, the software will automatically recognize the routing style and respond in kind (either as a one-time determination or when processing each connection). | | |
|---------------|---------|---|---|--|
| | | Legal values: | /Transparent, /SourceRoute, /Adaptive | |
| | | Errors: | configurationerror, typecheck | |
| ConnectorType | name | (<i>Read-only</i>) The being used. | is parameter indicates which TokenRing connector type is | |
| | | Legal values: | /RJ45, /DB9, /MAU | |
| | | Errors: | None. | |
| Name | string | (<i>Read-only</i>) This parameter specifies the mnemonic name, such as (le0) for "Lance chip interface unit 0" or (so0) for "Sonic chip interface unit 0", for the Token Ring interface used. | | |
| | | Legal values: | Any string of 16 or fewer non-null characters. | |
| | | Errors: | None. | |
| On | boolean | A value of <i>true</i> Otherwise it rer | means that the Token Ring channel is enabled at boot time. nains off. | |
| | | Legal values: | true, false | |
| | | Errors: | configurationerror, typecheck | |
| Speed | integer | This parameter per second. | indicates the speed at which the ring is operated, in megabits | |
| | | Legal values: | 4, 16 | |
| | | Errors: | configurationerror, typecheck | |
| Туре | name | • | is parameter always has a value of /Parameters. For the on of Type , see Table 3.3 on page 69. | |
| | | Legal value: | /Parameters | |
| | | Errors: | None. | |

3.5.3 File System Parameters

Semantics

Туре

Key

Parameters Present in Parameter Sets of Type /FileSystem

Table 3.27 lists the parameters common to device sets of type /FileSystem.

 Table 3.27
 Parameters common to device sets of type /FileSystem

| • | | | | | | |
|-----------|---------|--|--|--|--|--|
| HasNames | boolean | the parameter so parameter has a | is parameter indicates whether the device represented by et supports named files. If the device is not mounted, this a value of <i>false</i> . This is defined only in device parameter sets eSystem or /Communications. | | | |
| | | Legal values: | true, false | | | |
| | | Errors: | None. | | | |
| | | Disk, Cartridg | e, ROM and RAM Parameter Tables | | | |
| | | 3.29 on page 13 The name "%ro non-removable the current RAN | age 127 contains a list of the current disk parameters. Table 32 contains a list of the current cartridge or ROM parameters. m%" is used instead of "%cartridge%" for a cartridge that is and non-writeable. Table 3.30 on page 134 contains a list of M file system parameters. The name "%ram%" is used for a is writeable and stored in some form of RAM. | | | |
| | | setdevparams , value but not as | rs to their access by language operators (for example, , currentdevparams). A <i>read-only</i> parameter can change the result of invoking setdevparams . Changes to parameters stem take place immediately. | | | |
| | | In Table 3.28 on page 127, Table 3.29 on page 132, and Table 3.30 on page 134, it should be understood that a page is a unit of storage whose size is file-system-dependent. | | | | |
| | | Table 3.28 Parameters present in %disk% (/FileSystem) devices | | | | |
| Key | Туре | Semantics | | | | |
| BlockSize | integer | page (for the log page for a cartri | is parameter indicates the disk/cartridge formatting size of a gical and physical size of the media). The formatting size of a idge is 1 byte per block. The formatting size of a page for a Adobe file system is 1024 bytes per block. | | | |
| | | Legal values: | A positive integer, typically 1024. | | | |
| | | Errors: None. | | | | |
| | | | | | | |

| Bus | string | (<i>Read-only</i>) With the Adobe storage device implementation, Bus will indicate the name of the bus on which this disk resides. This parameter is in the form of a string that can be used as input to setdevparams or currentdevparams to get bus parameters. | | |
|------------------|---------|--|--|--|
| | | Legal values: | %Scsi%, %ScsiB%, %ScsiC%, %Ide%, %IdeB%, %IdeC%, and so forth. | |
| | | Errors: | None. | |
| Free | integer | (<i>Read-only</i>) This parameter indicates the amount of free space available on the media for the device in <i>pages</i> , where the <i>page</i> size is indicated by the parameter BlockSize . This parameter is valid only if the device is mounted (that is, Mounted is set to <i>true</i>). A value of 0 indicates that either the device is not mounted or the media is completely full. | | |
| | | Legal values: | 0 or any positive integer. | |
| | | Errors: | None. | |
| HasNames | boolean | (<i>Read-only</i>) This parameter indicates whether the device supports named files. This parameter is valid only if the device is mounted (that is, Mounte is set to <i>true</i>). If the device is not mounted, this parameter has a value of <i>fal</i> . | | |
| | | Legal values: | true, false | |
| | | Errors: | None. | |
| InitializeAction | integer | This parameter are valid values | s for disks: | |
| | | | Indicates no action and is the value returned when the parameter is read. | |
| | | : : : | Indicates that the current file system (if any) is to be deleted and a new one of size LogicalSize created (the media is assumed to have been formatted already). The device must first be mounted; otherwise an ioerror will result. For more information, see LogicalSize . | |
| | | (| Reformats the entire media before creating a new file system of size LogicalSize . The Interleave parameter also plays a role in how the media is to be formatted. See Interleave below for details. | |

| | | | Or greater has the same effect as the value 2 and also carries out product-dependent actions, which typically consist of reformatting the disk and running integrity tests before creating the file system. Some devices can have additional parameters that serve as arguments to InitializeAction . |
|------------|---------|--|--|
| | | Legal values: | Any non-negative integer. |
| | | Errors: | ioerror |
| Interleave | integer | disk in a way t parameter is us | f Interleave is to arrange logically contiguous sectors on the hat is most efficient for the system using that disk. This sed only when the media is being formatted (refer to n , described above). |
| | | a disk. If the fi and so on, it is 1. In this case from the disk, consume the fi | assume there are 16 sectors going around a single track on rst sector has a logical number of 1, the second 2, the third 3 referred to as "1 to 1 interleave" and the value of Interleave is the system must be very fast in order to be able to take data one sector immediately after another. If the system fails to rst sector in time for the second sector, the system has to wait ution of the disk to get the next sector. This can give very poor |
| | | 2, the fifth has able to consum for the next log value of Interl numbers and it data off the dis | or has a logical number of 1, the third has a logical number of a logical number of 3 and so on, the system will need to be the the current sector while the head passes over a sector in time gical sector. This is referred to as "2 to 1 interleave" and the eave is 2. The sectors in between are used for higher logical t takes a minimum of two revolutions to get an entire track's sk. In this example, the second physical sector on the disk teen logical sectors 1 and 2 and it would be logical number 9. |
| | | has a logical n interleave shou information du difficult to dete the job accessi | to 1 interleave" has an Interleave value of 3 and the first sector umber of 1, the fourth one of 2 and so on. Normally, the ald be set to a value that allows the software to use the uring the time between sectors, but not waste any time. It is ermine what the proper value is and it is highly dependent on ng the disk. Some drives provide buffering for a full track of drives, "1 to 1 interleave" is almost always most efficient. |
| | | Legal values: | Any positive integer; the legality of the value is disk-dependent. |
| | | Errors: | ioerror |

| LogicalSize | integer | When set, this parameter specifies the size of the file system to be created and is used as an argument to the action carried out by InitializeAction . If LogicalSize is 0, InitializeAction uses a default size that is normally the size of the entire media within the device. For more information, see InitializeAction . | | |
|--------------|---------|---|---|--|
| | | When queried, this parameter indicates the <i>current</i> size of the file system on the device in <i>pages</i> , where the <i>page</i> size is indicated by the parameter BlockSize . A value of 0 indicates that the device is not mounted. | | |
| | | If LogicalSize is set with a certain value and then the device is reformatted, a query of LogicalSize should return the value that was set. However, if the parameter is queried at any time before the media within the device is reformatted, it may return a different value from what was set because it may return the <i>current</i> size. | | |
| | | Legal values: | Any non-negative integer or 0. The value of LogicalSize must be less than or equal to the value of PhysicalSize . | |
| | | Errors: | rangecheck, typecheck | |
| Mounted | boolean | If this parameter is set to <i>true</i> , the system attempts to mount the device. If set to <i>false</i> , the system attempts to dismount the device. Mounting a device makes it known to the system and makes it at least readable, depending on the nature of the device. A device will not mount successfully if it does not contain a valid file system. | | |
| | | When queried, the return value indicates whether the device is <i>currently</i> mounted. Obtain the result of an attempted mount by querying Mounted immediately after setting it. | | |
| | | | a configurationerror if it is set to <i>true</i> and mounting fails, or <i>se</i> and dismounting fails. | |
| | | Legal values: | true, false | |
| | | Errors: | configurationerror, typecheck, ioerror | |
| PhysicalSize | integer | (<i>Read-only</i>) This parameter indicates the size of the media in <i>pages</i> , where the <i>page</i> size is indicated by the parameter BlockSize . This parameter is only valid when the device is mounted (that is, Mounted is set to <i>true</i>). A value o 0 indicates that the device is not mounted. | | |
| | | Legal values: | Any non-negative integer or 0. | |
| | | Errors: | None. | |

| PrepareAction | integer | This parameter specifies an action to prepare the underlying filesystem for a specific purpose. Valid values are: | |
|---------------|---------|--|--|
| | | 0 | Indicates no action is to be performed (no-op). |
| | | 1 | Causes a product-specific action to load system files. In one case, these files support older versions of Adobe Japanese typefaces. On a writable file system, these system files enable older versions of the Japanese Font Downloader utility to work correctly. |
| | Note | - | on and PrepareAction are set in the same invocation of the actions performed by InitializeAction precede those repareAction. |
| | | Legal values: | 0, 1 |
| | | Errors: | rangecheck, ioerror |
| Removable | boolean | media. Dependi Mounted to <i>fals</i> | is parameter indicates whether the device supports removable ng on how the removable media device operates, setting se will either eject the media or allow its removal. When the removed, it cannot be mounted again until it is re-inserted. |
| | | Legal values: | true, false |
| | | Errors: | None. |
| Searchable | boolean | system operatio See section 3.8. | indicates whether the device participates in searches in file ns that have specified a file name without specifying a device. 2, "Named Files," of the <i>PostScript Language Reference</i> <i>I Edition</i> for more information. |
| | Note | - | oport removable media (on some products) will initially have to false. Searchable must be explicitly set to true to have the ned. |
| | | Legal values: | true, false |
| | | Errors: | None. |
| SearchOrder | integer | This parameter indicates the priority at which the device participates when searching for a file in operations where no device has been specified. A lower integer indicates a higher priority. This parameter is ignored if the Searchable parameter is <i>false</i> . | |
| | | Legal values: | Any non-negative integer. |
| | | Errors: | None. |

| Туре | name | (<i>Read-only</i>) This parameter always has a value of /FileSystem. For the general definition of Type , see Table 3.3 on page 69. | |
|---------------|---------|--|---|
| | | Legal value: | /FileSystem |
| | | Errors: | None. |
| Writeable | boolean | (<i>Writeable, but only during a mount</i>) This parameter indicates whether the files on the device can be open for write access. This parameter can be set to <i>true</i> or <i>false</i> only during a mount (that is, when Mounted is being set to <i>true</i> in a call to setdevparams) and only if the media is not write-protected. If the media is already write-protected, this parameter is a constant equal to <i>false</i> . When the device is not mounted, this parameter indicates whether or not the drive will support writeable media. | |
| | | Legal values: | true, false |
| | | Errors: | None. |
| | | Table 3.29 lists (/FileSystem) de | the parameters present in %cartridge% and %rom% evices. |
| | | Table 3.29Paradevices | ameters present in %cartridge% or %rom% (/FileSystem) |
| Key | Туре | Semantics | |
| BlockSize | integer | (<i>Read-only</i>) For 127. | the general definition of BlockSize , see Table 3.28 on page |
| | | Legal values: | Any non-zero positive integer (typically 1). |
| | | Errors: | None. |
| CartridgeID | integer | (<i>Read-only</i>) This parameter indicates an ID that uniquely identifies this cartridge on a product. CartridgeID is used by the interpreter to determine if a cartridge has been removed from a slot and a different cartridge inserted. | |
| | | Legal values: | Any integer. |
| | | Errors: | None. |
| CartridgeType | integer | (<i>Read-only</i>) This parameter indicates the category classification of the cartridge. This classification is a registry maintained by Adobe. | |
| | | Legal values: | Any integer. |
| | | Errors: | None. |

| Free | integer | (Read-only) For | the general definition of Free , see Table 3.28 on page 127. |
|------------------|---------|------------------------------------|--|
| | | Legal values: | Any non-negative integer or 0. |
| | | Errors: | None. |
| HasNames | boolean | (<i>Read-only</i>) For 127. | the general definition of HasNames , see Table 3.27 on page |
| | | Legal values: | true, false |
| | | Errors: | None. |
| InitializeAction | integer | - | specifies an action for initializing the device. The following for writeable cartridges (setting InitializeAction for a read as no effect): |
| | | | ndicates no action and is the value returned when the parameter is read. |
| | | | Reformats the entire media and then creates a new file ystem using the full size of the cartridge. |
| | | Legal values: | 0 or 1. |
| | | Errors: | ioerror |
| LogicalSize | integer | For the general | definition of LogicalSize , see Table 3.28 on page 127. |
| | | Legal values: | Any non-negative integer or 0. The value of LogicalSize must be less than or equal to the value of PhysicalSize . |
| | | Errors: | rangecheck, typecheck |
| Mounted | boolean | For the general | definition of Mounted , see Table 3.28 on page 127. |
| | | Legal values: | true, false |
| | | Errors: | configurationerror, typecheck |
| PhysicalSize | integer | (<i>Read-only</i>) For page 127. | the general definition of PhysicalSize , see Table 3.28 on |
| | | Legal values: | Any non-negative integer or 0. |
| | | Errors: | None. |

| Removable | boolean | (<i>Read-only</i>) For the general definition of Removable , see Table 3.28 on page 127. | |
|-------------|---------|--|--|
| | | Legal values: | true, false |
| | | Errors: | None. |
| Searchable | boolean | For the general | definition of Searchable , see Table 3.28 on page 127. |
| | | Legal values: | true, false |
| | | Errors: | None. |
| SearchOrder | integer | For the general | definition of SearchOrder , see Table 3.28 on page 127. |
| | | Legal values: | Any non-negative integer. |
| | | Errors: | None. |
| Туре | name | (<i>Read-only</i>) This parameter always has a value of /FileSystem. For the general definition of Type , see Table 3.3 on page 69. | |
| | | Legal value: | /FileSystem |
| | | Errors: | None. |
| Writeable | boolean | (<i>Writeable</i> , <i>but only during a mount</i>) For the general definition of Writeable , see Table 3.28. | |
| | | Legal values: | true, false |
| | | Errors: | None. |
| | | Table 3.30 lists | the parameters present in %ram% (/FileSystem) devices. |

| Table 3 30 | Parameters present in %ram% (/FileSystem) devices |
|------------|---|
| Table 3.30 | Farameters present in /oram/o (/FileSystem) devices |

| Key | Туре | Semantics | | |
|-----------|---------|-------------------------------|---|--|
| BlockSize | integer | (<i>Read-only</i>) For 127. | (<i>Read-only</i>) For the general definition of BlockSize , see Table 3.28 on page 127. | |
| | | Legal values: | Any non-zero positive integer (typically 1). | |
| | | Errors: | None. | |

| Free | integer | (<i>Read-only</i>) For the general definition of Free , see Table 3.28 on page 127. | |
|------------------|---------|---|---|
| | | Legal values: | Any non-negative integer or 0. |
| | | Errors: | None. |
| HasNames | boolean | (<i>Read-only</i>) For 127. | the general definition of HasNames , see Table 3.27 on page |
| | | Legal values: | true, false |
| | | Errors: | None. |
| InitializeAction | integer | - | specifies an action for initializing the device. The following for writeable file systems in RAM: |
| | | | ndicates no action and is the value returned when the arameter is read. |
| | | | Reformats the entire media and then creates a new file ystem using the full size of the cartridge. |
| | | Legal values: | 0 or 1. |
| | | Errors: | ioerror |
| LogicalSize | integer | For the general definition of LogicalSize , see Table 3.28 on page 127. The setting of LogicalSize when InitializeAction is processed designates the amount of memory the user wants to allocate to the %ram% file system. Actual allocation may be less and may not exceed the value of PhysicalSize . | |
| | | Legal values: | Any non-negative integer or 0. The value of LogicalSize must be less than or equal to the value of PhysicalSize . |
| | | Errors: | rangecheck, typecheck |
| Mounted | boolean | For the general | definition of Mounted , see Table 3.28 on page 127. |
| | | Legal values: | true, false |
| | | Errors: | configurationerror, typecheck |
| PhysicalSize | integer | page 127. The v | the general definition of PhysicalSize , see Table 3.28 on alue of PhysicalSize is set to the maximum allowable size of system. The user may designate a smaller allocation using the |
| | | LogicalSize par | |
| | | | |

| Searchable | boolean | For the general | definition of Searchable , see Table 3.28 on page 127. |
|-------------|---------|--|---|
| | | Legal values: | true, false |
| | | Errors: | None. |
| SearchOrder | integer | For the general | definition of SearchOrder , see Table 3.28 on page 127. |
| | | Legal values: | Any non-negative integer. |
| | | Errors: | None. |
| Туре | name | (<i>Read-only</i>) This parameter always has a value of /FileSystem. For the general definition of Type , see Table 3.3 on page 69. | |
| | | Legal value: | /FileSystem |
| | | Errors: | None. |
| Writeable | boolean | (<i>Writeable</i> , <i>but</i> see Table 3.28. | only during a mount) For the general definition of Writeable , |
| | | Legal values: | true, false |
| | | Errors: | None. |

3.5.4 %os% Device Parameters

The %os% device parameter set is present only in Display PostScript products or in other products which are UNIX-based. It is not present in printers. Since the UNIX file system is an entity separate from PostScript, most of the %os% parameter set has constant, read-only values. A minimal description set of parameters is provided primarily for consistency with other types of file systems. Table 3.31 lists the parameters present in the %os% parameter sets.

 Table 3.31
 Parameters present in the %os% parameter sets

| Key | Туре | Semantics | | |
|----------|---------|--------------|---|--|
| HasNames | boolean | • | (<i>Read-only</i>) This parameter always returns a value of <i>true</i> . For the general definition of HasNames , see Table 3.27 on page 127. | |
| | | Legal value: | true | |
| | | Errors: | None. | |

| InitializeAction | integer | (<i>Read-only</i>) This parameter always returns a value of 0. For the general definition of InitializeAction , see Table 3.28 on page 127. | |
|------------------|---------|--|---|
| | | Legal value: | 0 |
| | | Errors: | None. |
| Mounted | boolean | • | is parameter always returns a value of <i>true</i> . For the general bunted , see Table 3.28 on page 127. |
| | | Legal value: | true |
| | | Errors: | typecheck |
| Removable | boolean | • | is parameter always returns a value of <i>false</i> . For the general movable , see Table 3.28 on page 127. |
| | | Legal value: | false |
| | | Errors: | None. |
| Searchable | boolean | • | is parameter always returns a value of <i>true</i> . For the general parchable , see Table 3.28 on page 127. |
| | | Legal values: | true, false |
| | | Errors: | None. |
| SearchOrder | integer | This parameter <i>initially</i> returns a value of 2. For the general definition of SearchOrder , see Table 3.28 on page 127. | |
| | | Legal values: | Any non-negative integer. |
| | | Errors: | None. |
| Туре | name | • | is parameter always returns a value of /FileSystem. For the on of Type , see Table 3.3 on page 69. |
| | | Legal value: | /FileSystem |
| | | Errors: | None. |
| Writeable | boolean | (<i>Read-only</i>) This parameter always returns a value of <i>true</i> . For the general definition of Writeable , see Table 3.28 on page 127. | |
| | | Legal value: | true |
| | | Errors: | None. |

3.5.5 SCSI Bus Parameter Set

The parameters in Table 3.32 on page 138 are used to configure the SCSI bus. The (%Scsi%) parameter set is always present in a printer that has a SCSI bus, even if no devices are present on the SCSI bus. If more than one SCSI bus is present, the first is called %Scsi%, the second %ScsiB%, the third %ScsiC% and so on. Changes to SCSI parameters do not take effect until the next time the system is initialized.

| Key | Туре | Semantics | |
|--------------------------|---------|---|--|
| BootDelay [†] | integer | This parameter indicates how long the disk I/O driver should wait (in seconds) during system initialization for the disk to spin up, before determining that a disk is not present or not responding. A value of 0 means that there is no waiting for the disk to spin up. You should set this parameter in accordance with the characteristics of the disk attached to the printer. | |
| | | Legal values: 0 or any positive integer. | |
| | | Errors: None. | |
| CheckParity | boolean | This parameter indicates if parity on the SCSI bus is to be checked. The default value is usually <i>true</i> . | |
| | Warning | Setting CheckParity to true on products that do not support parity checking would be unwise. Refer to the individual product addendum for information on whether or not a given product can do this checking. | |
| | | Legal values: true, false | |
| | | Errors: None. | |
| InitiatorId [†] | integer | This parameter is the address on the SCSI bus used by the printer when it serves as initiator. The default value is usually 7. | |
| | | Legal values: Any integer in the range 0 to 7. | |
| | | Errors: configurationerror | |
| Poll† | integer | This parameter is a bit-encoded specification of which addresses on the SCSI bus should be polled by the printer when it looks for disks during system initialization. For example, a 1 in bit 0 means poll for %disk0%. Any bits in this mask which correspond to addresses that are used as the printer's InitiatorId or TargetId , as the InitiatorId for other hosts on the bus, or as the TargetId of peripherals belonging to other hosts on the bus should be set to 0 (meaning "do not poll"). If the bit is set to poll the address corresponding to the printer's InitiatorId or Target Id , a configurationerror is generated. If the | |

 Table 3.32
 Parameters present in the %Scsi% parameter sets

| | | bit is set to poll an address that shouldn't be polled, anomalies may occur on the bus. Poll is expressed as an integer bit mask in the range 0 to 254 (never 255 since all bits cannot be on—one bit must be reserved for InitiatorId). The default value is usually 127 (7F in hexadecimal). | |
|-----------|---------|--|---|
| | | Legal values: | An integer bit mask in the range 0 to 254. |
| | | Errors: | configurationerror |
| TargetId* | integer | - | is the SCSI bus address reserved by the printer for use as the communications channel. This address may be the same as |
| | | Legal values: | An integer in the range 0 to 7. |
| | | Errors: | configurationerror |
| Туре | name | (<i>Read only</i>) This parameter always has a value of /Parameters. For the general definition of Type , see Table 3.3 on page 69. | |
| | | Legal value: | /Parameters |
| | | Errors: | None. |
| | | * = present only | when ScsiComm is used on the bus |
| | | [†] = present only | when disks are present on the bus |
| | | | |

3.5.6 IDE Bus Parameter Set

The parameters in Table 3.33 on page 140 are used to configure the IDE bus. The (%lde%) parameter set is always present in a printer that has an IDE bus, even if no devices are present on the IDE bus. If more than one IDE bus is present, the first is called %lde%, the second %ldeB%, the third %ldeC% and so on. Changes to IDE parameters do not take effect until the next time the system is initialized.

| Key | Туре | Semantics | |
|--------------------------------|---------|---|--|
| BootDelay [†] | integer | This parameter indicates how long the disk I/O driver should wait (in seconds) during system initialization for the disk to spin up, before determining that a disk is not present or not responding. A value of 0 means that there is no waiting for the disk to spin up. You should set this parameter in accordance with the characteristics of the disk attached to the printer. Legal values: 0 or any positive integer. | |
| | | Errors: None. | |
| Poll [†] integ | | This parameter is a bit-encoded specification of which addresses on the IDE bus should be polled by the printer when it looks for disks during system initialization. For example, a 1 in bit 0 means poll for %disk0%. Poll is expressed as an integer bit mask in the range 0 to 3. | |
| | | Legal values: An integer bit mask in the range 0 to 3. | |
| | | Errors: configurationerror | |
| Туре | name | (<i>Read only</i>) This parameter always has a value of /Parameters. For the general definition of Type , see Table 3.3 on page 69. | |
| | | Legal value: /Parameters | |
| | | Errors: None. | |
| | | † = present only when disks are present on the bus | |
| | 3.5.7 | Engine Device Parameters | |
| | | Table 3.34 on page 140 lists the parameters associated with the engine device. | |
| | | Table 3.34 Parameters present in the %Engine% parameter set | |
| Key | Туре | Semantics | |
| | | | |

 Table 3.33 Parameters present in the %Ide% parameter sets

BSizeStandard name This parameter assists the engine in determining the physical dimensions of the paper when B4 or B5 paper is selected. There are two choices for the value of **BSizeStandard**:

| /ISO: ISO is the abbreviation for the International Standards Organization, |
|--|
| which is the international body that defines the "metric" paper sizes (A4, A3, |
| B5, B4, B3 and so forth). These are the paper sizes used in Europe and much |
| of the rest of the world. The table below lists the dimensions for the B4 and |
| B5 paper sizes as defined by ISO: |

| Paper Size | Dimensions |
|------------|--|
| B4 | 250 x 353 mm. or 709 x 1001 default units. |
| B5 | 176 x 250 mm. or 499 x 709 default units. |

/JIS: JIS is the abbreviation for the Japanese Institute for Standardization, the national body which specifies standards for use in the country of Japan. Japan also uses the standard "A" paper sizes. However, they use a slightly different definition of the "B" paper sizes. The table below lists the dimensions for the B4 and B5 paper sizes for JIS:

| Paper Size | Dimensions |
|------------|--|
| B4 | 257 x 364 mm. or 729 x 1032 default units. |
| B5 | 182 x 257 mm. or 516 x 729 default units. |

Note In the above tables, a "default unit" denotes 1/72 of an inch.

Legal values: /ISO, /JIS

Errors: rangecheck

Darkness real This parameter controls the overall lightness or darkness of the rendered page on a monochrome device. This parameter does not affect the frame buffer, nor does it have any computational overhead. Legal values are real numbers from 0.0 through 1.0. A value of 0.0 means minimum darkness, 1.0 means maximum darkness. This option is provided in some products whose marking hardware allows software control of colorant application. The default value is product-dependent.

Legal values: Real numbers in the range 0.0 to 1.0, inclusive.

Errors: rangecheck

DarknessBlackrealThis parameter controls the overall lightness or darkness of the black color on
a rendered page produced on a device with multiple toner stations. (See
Darkness for a complete description.)

Legal values: Real numbers in the range 0.0 to 1.0 inclusive.

Errors: rangecheck

| DarknessCyan | real | This parameter controls the overall lightness or darkness of the cyan color on a rendered page. (See Darkness for a complete description.) | |
|-----------------|---------|--|--|
| | | Legal values: | Real numbers in the range 0.0 to 1.0 inclusive. |
| | | Errors: | rangecheck |
| DarknessMagenta | real | - | controls the overall lightness or darkness of the magenta color age. (See Darkness for a complete description.) |
| | | Legal values: | Real numbers in the range 0.0 to 1.0 inclusive. |
| | | Errors: | rangecheck |
| DarknessYellow | real | This parameter controls the overall lightness or darkness of the yellow color on a rendered page. (See Darkness for a complete description.) | |
| | | Legal values: | Real numbers in the range 0.0 to 1.0 inclusive. |
| | | Errors: | rangecheck |
| PageCount | integer | This parameter is a count of all pages fed by the engine. The count includes all of the pages successfully printed as well as the pages that were jammed or spoiled. The value of PageCount is determined by querying the engine. | |
| | | Legal values: | Any non-negative integer or 0. |
| | | Errors: | typecheck |
| TimeToStandby | integer | After the specified number of minutes, the engine will go into a "standby" mode, in which it stops trying to keep itself ready to print a page; that is, it stops keeping its fuser hot. The next time the controller sends a feed or prefeed command, the engine will enter the "warming up" state until it is ready to print. The range of acceptable values for TimetoStandby are product-specific. An unallowed value is rounded to the nearest allowed value. Specifying a value of 0 for this parameter has the effect of never letting the printer enter the "standby" mode. | |
| | | Legal values: | Product-specific. Typically an integer in the range $0 - 720$. |
| | | Errors: | rangecheck |
| Туре | name | - | is parameter always has a value of /Parameters. For the on of Type , see Table 3.3 on page 69. |
| | | Legal value: | /Parameters |
| | | Errors: | None. |

3.5.8 Console Device Parameters

The %Console% device parameter set provides a means of setting and controlling characteristics of the operator console of an output device which includes the PostScript language. The keys currently defined in this set provide an extensible way of selecting the natural language (for example, English, Japanese) in which information will be displayed on the operator console. Table 3.35 on page 143 lists the parameters associated with the console device.

| Key | Туре | Semantics | | |
|---------|------|---|--|--|
| CharSet | name | This parameter specifies the name of a character set. This may be either the name of a standard character set or a vendor specific character set. If it is a standard character set, the name will designate the standard (and where applicable, the variant within the standard); for example, ISO-646-ISV (for ASCII). If it is vendor specific, then the name should designate the vendor and the identification of the character set used by that vendor; for example, IBM-Codepage-550. Because the same character set may be known by several names (for example, ASCII and ISO-646-ISV), aliases are allowed for character set names; that is, the same character set may be designated by more than one name. | | |
| | | Legal values: | | |
| | | /ASCII This is the same as ISO-646-IRV except for the "\$." | | |
| | | /ISO-646-ISV This is ASCII with a currency symbol instead of "\$." | | |
| | | /ISO-8859-1 This is the ISO 8-bit Latin-1 characters set. | | |
| | | /Adobe-Japan1-0 This is the CID-keyed Japanese character collection. | | |
| | | Errors: rangecheck | | |
| Country | name | This parameter indirectly specifies the dialect of the language by referring to the country in which the dialect is used. The country is indicated using a name which is a two character country code from the ISO 3166 Standard (these codes represent the names of countries). | | |
| | | Legal values: (source - ISO 3166) | | |
| | | Value Meaning | | |
| | | /AR Argentina | | |
| | | /AU Australia | | |

| Table 3.35 | Parameters press | ent in the %Consol | e% parameter set |
|------------|------------------|--------------------|------------------|
|------------|------------------|--------------------|------------------|

| /BE | Belgium |
|-----|------------------------------------|
| /BO | Bolivia |
| /BR | Brazil |
| /CA | Canada |
| /CL | Chile |
| /CN | Peoples Republic of China |
| /TW | Taiwan |
| /CO | Columbia |
| /CS | Czechoslovakia (probably obsolete) |
| /DK | Denmark |
| /EC | Ecuador |
| /FI | Finland |
| /FR | France |
| /DE | Germany |
| /GR | Greece |
| /HU | Hungary |
| /IN | India |
| /ID | Indonesia |
| /IE | Ireland |
| /IL | Israel |
| /IT | Italy |
| /JP | Japan |
| /LU | Luxembourg |
| /MX | Mexico |
| /NL | Netherlands (Holland) |
| /NZ | New Zealand |
| /NO | Norway |
| /PK | Pakistan |
| /PA | Panama |
| /PY | Paraguay |
| /PE | Peru |
| /PH | Philippines |
| /PL | Poland |

| | | /PT | Portugal |
|----------|------|--------------|--|
| | | /SA | Saudi Arabia |
| | | /ZA | South Africa |
| | | /ES | Spain |
| | | /SE | Sweden |
| | | /GB | United Kingdom (England, Wales, Scotland, N. Ireland) |
| | | /US | United States |
| | | /SU | Soviet Union (probably obsolete) |
| | | /VE | Venezuela |
| | | Errors: | typecheck |
| Language | name | - | er specifies a name which is a two character language code from Standard, Code for the representation of names of languages. |
| | | Legal values | : (source - ISO 639) |
| | | Value | Meaning |
| | | /CS | Czech |
| | | /DA | Danish |
| | | /DE | German |
| | | /EL | Greek |
| | | /EN | English |
| | | /FI | Finnish |
| | | /FR | French |
| | | /GA | Irish |
| | | /HU | Hungarian |
| | | /IT | Italian |
| | | /IW | Hebrew |
| | | /JA | Japanese |
| | | /KO | Korean |
| | | /NL | Dutch |
| | | /NO | Norwegian |
| | | /PL | Polish |
| | | /PT | Portuguese |
| | | /RU | Russian |
| | | /SK | Slovak |
| | | | |

| | | /SV | Swedish |
|------|------|--------------|---|
| | | /ZH | Chinese |
| | | Errors: | rangecheck |
| Туре | name | • | This parameter always has a value of /Parameters. For the tion of Type , see Table 3.3 on page 69. |
| | | Legal value: | /Parameters |
| | | Errors: | None. |

3.5.9 Emulator Parameters

An emulator is an alternative interpreter for the input stream. Some PostScript printers have the ability to emulate other printers. The **Interpreter** device parameter (described in Table 3.4 on page 76) specifies what rules a printer will use to interpret the stream of input characters in order to make marks on the page. If the value of the **Interpreter** parameter is something other than /PostScript, the printer is being asked to emulate the functions of some other printer.

For example, the Diablo[®]630 is a daisy wheel printer which has very limited capabilities for putting marks on a page. The input stream is code for characters; the printer assumes one character to follow another until a carriage return or line feed is reached.

Thus, to emulate a Diablo630 printer, the code:

(%Serial%) <</Interpreter /Diablo630 /Protocol /Raw>> setdevparams

gives Diablo630-like functionality to the serial input channel on a PostScript printer that has a Diablo630 emulator. This functionality is invoked at the next job boundary.

The LaserJet 4 emulator, the LaserJet III emulator, the LaserJet IIP emulator, the color version of the HP7475A plotter emulator, and the Diablo630 emulator have parameters that allow the user to specify default values. The emulator parameters can be set with the **setdevparams** operator and read with the **currentdevparams** operator. The LaserJet 4 emulator has a device parameter set called %PCL% that breaks the tradition of naming these sets using the emulator name.

Tables 3.36 through 3.40 describe the parameters for the LaserJet 4 emulator, the LaserJet III emulator, the LaserJet IIP emulator, the color version of the HP7475A plotter emulator, and the Diablo630 emulator.

Table 3.36 describes the parameters for the LaserJet 4 emulator.

| Key | Туре | Semantics | |
|--------------|--------------------|---|--|
| MaxPermanent | Storage integer | This parameter specifies the maximum amount of memory to be dedicated for use by the PCL emulator. | |
| | | Legal values: Product-dependent integer. | |
| | | Errors: rangecheck, typecheck | |
| Туре | name | (<i>Read-only</i>) Type has the value of Emulator. For the general definition of Type , see Table 3.3 on page 69. | |
| | | Legal value: /Emulator | |
| | | Errors: None. | |
| | | Table 3.37 describes the parameters for the LaserJet III emulator. | |
| | | Table 3.37 Parameters present for the %LaserJetIII% device(LaserJet III emulator) | |
| Key | Туре | Semantics | |
| Copies | integer | This parameter specifies the default number of copies of a document to be printed. | |
| Duplex | integer | This parameter sets the initial state of duplexing within a PCL job for printers which are capable of duplex operation. Language commands within the print stream can override the setting of this parameter. Acceptable values for Duplex are listed below. | |
| | | Simplex. Long-edge binding duplex. Short-edge binding duplex. | |
| | | The default value for Duplex is 0, which means that duplexing is not performed. | |
| FontFixed | boolean | If <i>true</i> , a fixed pitch font (for example, Courier) is requested. If it is <i>false</i> , a proportional spaced font is requested. | |
| FontHeight | integer | | |

 Table 3.36 Parameters present for the %PCL% device (LaserJet 4 emulator)

| FontItalic | boolean | If <i>true</i> , an italic or oblique font is requested. | | |
|---------------|---------|---|---|--|
| FontNumber | integer | This parameter selects the default font within the current FontSource . Applicable values are determined based upon the FontSource and the number of fonts that are available from that font source. Use font numbers found printed on the font sample page. If a FontNumber is specified that is outside the range, the value 0 is used instead. | | |
| FontPitch | integer | This is the number of characters-per-inch for mono-space scalable fonts. The value is multiplied by 100 to avoid floating-point representations. Thus, to select a 12-pitch font, use the value 1200. This parameter is only used by the PCL5 interpreter if the font specified by the combination FontSource and FontNumber is scalable and mono-space. | | |
| FontSource | integer | This parameter se | elects the source of | f the desired font. |
| | | 0 Int | ternal font. | |
| | | | ownloaded font. | |
| | | -1 Us is wh and | sed when the defau used, then the defau hich uses the param | It font is not to be selected. If the -1 value ult font is selected via an obsolete method neters FontFixed , FontItalic , FontWeight f it is not -1, these four parameters are not ault font. |
| | | This value is the equivalent of the Symbol Set code. The applicable values are described in Hewlett-Packard manuals. Note that this value is only consulted if the font specified by the combination FontSource and FontNumber is an unbound font. There are 35 legal values. | | |
| FontSymbolSet | integer | described in Hew if the font specified | vlett-Packard manu ied by the combinat | als. Note that this value is only consulted tion FontSource and FontNumber is an |
| FontSymbolSet | integer | described in Hew if the font specific unbound font. The 4 | vlett-Packard manu ied by the combinat | als. Note that this value is only consulted tion FontSource and FontNumber is an lues. OD (ISO-60 Norweg) |
| FontSymbolSet | integer | described in Hew if the font specific unbound font. Th 4 6 | vlett-Packard manu ied by the combinat | als. Note that this value is only consulted tion FontSource and FontNumber is an lues. OD (ISO-60 Norweg) OF (ISO-25 French) |
| FontSymbolSet | integer | described in Hew if the font specific unbound font. Th 4 6 7 | vlett-Packard manu ied by the combinat | als. Note that this value is only consulted tion FontSource and FontNumber is an lues. OD (ISO-60 Norweg) OF (ISO-25 French) OG (German) |
| FontSymbolSet | integer | described in Hew if the font specific unbound font. Th 4 6 7 9 | vlett-Packard manu ied by the combinat here are 35 legal va | als. Note that this value is only consulted tion FontSource and FontNumber is an lues. OD (ISO-60 Norweg) OF (ISO-25 French) OG (German) OI (ISO-15 Italian) |
| FontSymbolSet | integer | described in Hew if the font specific unbound font. Th 4 6 7 9 11 | vlett-Packard manu ied by the combinat here are 35 legal va | als. Note that this value is only consulted tion FontSource and FontNumber is an lues. OD (ISO-60 Norweg) OF (ISO-25 French) OG (German) OI (ISO-15 Italian) OK (ISO-14 JISASCII) |
| FontSymbolSet | integer | described in Hew if the font specific unbound font. Th 4 6 7 9 11 14 | vlett-Packard manu ied by the combinat here are 35 legal va | als. Note that this value is only consulted tion FontSource and FontNumber is an lues. OD (ISO-60 Norweg) OF (ISO-25 French) OG (German) OI (ISO-15 Italian) OK (ISO-14 JISASCII) ON (ECMA-94 Latin 1) |
| FontSymbolSet | integer | described in Hew if the font specific unbound font. Th 4 6 7 9 11 | vlett-Packard manu ied by the combinat here are 35 legal va | als. Note that this value is only consulted tion FontSource and FontNumber is an lues. OD (ISO-60 Norweg) OF (ISO-25 French) OG (German) OI (ISO-15 Italian) OK (ISO-14 JISASCII) |
| FontSymbolSet | integer | described in Hew if the font specific unbound font. Th 4 6 7 9 11 14 14 | vlett-Packard manu ied by the combinat here are 35 legal va | als. Note that this value is only consulted tion FontSource and FontNumber is an lues. OD (ISO-60 Norweg) OF (ISO-25 French) OG (German) OI (ISO-15 Italian) OK (ISO-15 Italian) OK (ISO-14 JISASCII) ON (ECMA-94 Latin 1) OS (ISO-11 Swedish) |
| FontSymbolSet | integer | described in Hew if the font specific unbound font. Th 4 6 7 9 11 14 19 21 | vlett-Packard manu ied by the combinat here are 35 legal va | als. Note that this value is only consulted tion FontSource and FontNumber is an lues. OD (ISO-60 Norweg) OF (ISO-25 French) OG (German) OI (ISO-15 Italian) OK (ISO-14 JISASCII) ON (ECMA-94 Latin 1) OS (ISO-11 Swedish) OU (ISO-6 ASCII) |
| FontSymbolSet | integer | described in Hew if the font specific unbound font. Th 4 6 7 9 11 14 19 21 36 37 38 | vlett-Packard manu ied by the combinat here are 35 legal va | als. Note that this value is only consulted tion FontSource and FontNumber is an lues. OD (ISO-60 Norweg) OF (ISO-25 French) OG (German) OI (ISO-15 Italian) OK (ISO-15 Italian) OK (ISO-14 JISASCII) ON (ECMA-94 Latin 1) OS (ISO-11 Swedish) OU (ISO-6 ASCII) 1D (ISO-61 Norweg) 1E (ISO-4 UK) 1F (ISO-69 French) |
| FontSymbolSet | integer | described in Hew if the font specific unbound font. Th 4 6 7 9 11 14 19 21 36 37 38 39 | vlett-Packard manu ied by the combinat here are 35 legal va | als. Note that this value is only consulted tion FontSource and FontNumber is an lues. OD (ISO-60 Norweg) OF (ISO-25 French) OG (German) OI (ISO-15 Italian) OK (ISO-15 Italian) OK (ISO-14 JISASCII) ON (ECMA-94 Latin 1) OS (ISO-11 Swedish) OU (ISO-6 ASCII) 1D (ISO-61 Norweg) 1E (ISO-69 French) 1G (ISO21 German) |
| FontSymbolSet | integer | described in Hew if the font specific unbound font. Th 4 6 7 9 11 14 19 21 36 37 38 39 51 | vlett-Packard manu ied by the combinat here are 35 legal va | als. Note that this value is only consulted tion FontSource and FontNumber is an lues. OD (ISO-60 Norweg) OF (ISO-25 French) OG (German) OI (ISO-15 Italian) OK (ISO-15 Italian) OK (ISO-14 JISASCII) ON (ECMA-94 Latin 1) OS (ISO-11 Swedish) OU (ISO-6 ASCII) 1D (ISO-61 Norweg) 1E (ISO-61 Norweg) 1E (ISO-4 UK) 1F (ISO-69 French) 1G (ISO21 German) 1S (Spanish) |
| FontSymbolSet | integer | described in Hew if the font specific unbound font. Th 4 6 7 9 11 14 19 21 36 37 38 39 51 53 | vlett-Packard manu ied by the combinat here are 35 legal va | als. Note that this value is only consulted tion FontSource and FontNumber is an lues. OD (ISO-60 Norweg) OF (ISO-25 French) OG (German) OI (ISO-15 Italian) OK (ISO-15 Italian) OK (ISO-14 JISASCII) ON (ECMA-94 Latin 1) OS (ISO-11 Swedish) OU (ISO-6 ASCII) 1D (ISO-61 Norweg) 1E (ISO-4 UK) 1F (ISO-69 French) 1G (ISO21 German) 1S (Spanish) 1U (Legal) |
| FontSymbolSet | integer | described in Hew if the font specific unbound font. Th 4 6 7 9 11 14 19 21 36 37 38 39 51 53 75 | vlett-Packard manu ied by the combinat here are 35 legal va | als. Note that this value is only consulted tion FontSource and FontNumber is an lues. OD (ISO-60 Norweg) OF (ISO-25 French) OG (German) OI (ISO-15 Italian) OK (ISO-15 Italian) OK (ISO-14 JISASCII) ON (ECMA-94 Latin 1) OS (ISO-11 Swedish) OU (ISO-6 ASCII) 1D (ISO-61 Norweg) 1E (ISO-4 UK) 1F (ISO-69 French) 1G (ISO21 German) 1S (Spanish) 1U (Legal) 2K (ISO -57 Chinese) |
| FontSymbolSet | integer | described in Hew if the font specific unbound font. Th 4 6 7 9 11 14 19 21 36 37 38 39 51 53 75 83 | vlett-Packard manu led by the combinat here are 35 legal va | als. Note that this value is only consulted tion FontSource and FontNumber is an lues. OD (ISO-60 Norweg) OF (ISO-25 French) OG (German) OI (ISO-15 Italian) OK (ISO-15 Italian) OK (ISO-14 JISASCII) ON (ECMA-94 Latin 1) OS (ISO-11 Swedish) OU (ISO-6 ASCII) 1D (ISO-61 Norweg) 1E (ISO-4 UK) 1F (ISO-69 French) 1G (ISO21 German) 1S (Spanish) 1U (Legal) 2K (ISO -57 Chinese) 2S (ISO-17 Spanish) |
| FontSymbolSet | integer | described in Hew if the font specific unbound font. Th 4 6 7 9 11 14 19 21 36 37 38 39 51 53 75 83 85 | vlett-Packard manu led by the combinat here are 35 legal va | als. Note that this value is only consulted tion FontSource and FontNumber is an lues. OD (ISO-60 Norweg) OF (ISO-25 French) OG (German) OI (ISO-15 Italian) OK (ISO-15 Italian) OK (ISO-14 JISASCII) ON (ECMA-94 Latin 1) OS (ISO-11 Swedish) OU (ISO-6 ASCII) 1D (ISO-61 Norweg) 1E (ISO-4 UK) 1F (ISO-69 French) 1G (ISO21 German) 1S (Spanish) 1U (Legal) 2K (ISO -57 Chinese) 2S (ISO-17 Spanish) 2U (ISO-2 IRV) |
| FontSymbolSet | integer | described in Hew if the font specific unbound font. Th 4 6 7 9 11 14 19 21 36 37 38 39 51 53 75 83 85 11 | vlett-Packard manu ied by the combinat here are 35 legal va | als. Note that this value is only consulted tion FontSource and FontNumber is an lues. OD (ISO-60 Norweg) OF (ISO-25 French) OG (German) OI (ISO-15 Italian) OK (ISO-15 Italian) OK (ISO-14 JISASCII) ON (ECMA-94 Latin 1) OS (ISO-11 Swedish) OU (ISO-6 ASCII) 1D (ISO-61 Norweg) 1E (ISO-4 UK) 1F (ISO-69 French) 1G (ISO21 German) 1S (Spanish) 1U (Legal) 2K (ISO -57 Chinese) 2S (ISO-17 Spanish) 2U (ISO-2 IRV) 3S (ISO-10 Swedish) |
| FontSymbolSet | integer | described in Hew if the font specific unbound font. Th 4 6 7 9 11 14 19 21 36 37 38 39 51 53 75 83 85 | vlett-Packard manu ned by the combinat nere are 35 legal va | als. Note that this value is only consulted tion FontSource and FontNumber is an lues. OD (ISO-60 Norweg) OF (ISO-25 French) OG (German) OI (ISO-15 Italian) OK (ISO-15 Italian) OK (ISO-14 JISASCII) ON (ECMA-94 Latin 1) OS (ISO-11 Swedish) OU (ISO-6 ASCII) 1D (ISO-61 Norweg) 1E (ISO-4 UK) 1F (ISO-69 French) 1G (ISO21 German) 1S (Spanish) 1U (Legal) 2K (ISO -57 Chinese) 2S (ISO-17 Spanish) 2U (ISO-2 IRV) |

| | | | 179 | 5S (ISO-84 Portug) | | |
|---|---------|---|---------------------------|---|--|--|
| | | | 202 | 6J (Microsoft® Pub) | | |
| | | | 205 | 6M (Corel VENTURA TM Math) | | |
| | | | 211 | 6S (ISO-85 Spanish) | | |
| | | | 234 | 7J (Desktop) | | |
| | | | 269 | 8M (Math-8) | | |
| | | | 277 | 8U (Roman-8) | | |
| | | | 309 | 9U (Windows TM) | | |
| | | | 330 | 10J (PS-Text) | | |
| | | | 341 | 10U (PC-8 US) | | |
| | | | 373 | 11U (PC-8 DN) | | |
| | | | 405 | 12U (PC-850) | | |
| | | | 426 | 13J (Ventura Intl) | | |
| | | | 458 | 14J (Ventura US) | | |
| | | | 501 | 15U (PiFont) | | |
| FontTypeface | integer | This parame | ter describes the type | eface (for example, Times, Helvetica, | | |
| ,,,,,,,,,,,,,,,,,,,,,,,,,,,,,,,,,,,,,,, | 8 | - | | ch can be up to 16 bits) comes from a table | | |
| | | , | Hewlett-Packard. | | | |
| | | published by | The wheth -1 dekard. | | | |
| FontWeight | integer | This value 1 | petween -7 and +7 d | escribes the "weight" or "holdness" of the | | |
| rontweight | integer | This value, between -7 and +7, describes the "weight" or "boldness" of the font7 is very light and +7 is very bold. | | | | |
| | | Tolit / is very light and + / is very bold. | | | | |
| Landscane | boolean | If <i>true</i> the d | efault orientation of | the page is landscape unless otherwise | | |
| • | | | | fault orientation of the page is landscape unless otherwise the PCL description of the page. | | |
| | | specified in | ule FCL description | or the page. | | |
| LineWrap | boolean | If true long | lines wron to the new | t line. If false long lines are truncated | | |
| спетар | boolean | If <i>true</i> , long lines wrap to the next line. If <i>false</i> , long lines are truncated. | | | | |
| MaxLJMemory | integer | This narame | ter specifies the max | imum amount of memory that the emulator | | |
| maxeementery | integer | - | - | for to store downloaded fonts and macros. | | |
| | | | | | | |
| | | | - | ne emulator will acquire memory at the | | |
| | | - | | eter's memory needs, such as VM or the font | | |
| | | | - | d to the nearest multiple of a memory block | | |
| | | size (8192 b | ytes). | | | |
| | | | | | | |
| PaperSize | integer | - | | e to be used within the PCL job. This | | |
| | | parameter ha | as results similar to the | he "paper size command" ([Esc]&l#A) | | |
| | | within the P | CL5 language. | | | |
| | | | | | | |
| | | The PaperS | ize parameter can sp | ecify any of the supported page sizes | | |
| | | available to | the LaserJet III print | er. In addition, there is a special value, -1 , | | |
| | | which mean | s "unspecified." This | allows the printer to draw paper from the | | |
| | | default slot. | The paper sizes avai | able to the LaserJet III printer and their | | |
| | | | nteger values are liste | _ | | |
| | | | J and | | | |
| | | Value | Paper Size | Dimensions (in default units) | | |
| | | -1 | Unspecified | Default slot | | |
| | | 1 | Executive | 522 x 756 | | |
| | | | | | | |
| | | 2 | Letter | 612 x 792 | | |

| | Note | 3Legal $612 \ge 1008$ 26A4 $595 \ge 842$ 80Monarch Envelope $279 \ge 540$ 81Com-10 Envelope $297 \ge 684$ 90International DL Envelope $312 \ge 624$ 91International C5 Envelope459 ≥ 649 In the above tables, a "default unit" denotes 1/72 of an inch.The default value of PaperSize is -1, indicating "unspecified," the default tray. | |
|-----------------------------------|----------------------------|--|--|
| TopMargin | integer | Amount of white space at the top of the page, specified in IPU ($1/7200$ inch). The default is 3600 ($1/2$ inch). | |
| Туре | name | Type has the value of /Emulator. For the general definition of Type , see Table 3.3 on page 69. | |
| VMI | integer | This parameter specifies the space between lines of text in 1/7200 inch units. | |
| WaitTimeout | integer | This parameter specifies the wait time-out (in seconds) after which a page is ejected. The default is 30. | |
| | | Table 3.38 describes the parameters for LaserJet IIP emulator. | |
| | | | |
| | | Table 3.38 Parameters present for the %LaserJetIIP% device (LaserJet IIP emulator) | |
| Кеу | Туре | | |
| Key Copies | <i>Type</i> integer | emulator) | |
| | | emulator) Semantics This parameter specifies the default number of copies of a document to be | |
| Copies | integer | emulator) Semantics This parameter specifies the default number of copies of a document to be printed. If true, a fixed pitch font is requested. If it is false, a proportional spaced font | |
| Copies FontFixed | integer boolean | emulator) Semantics This parameter specifies the default number of copies of a document to be printed. If true, a fixed pitch font is requested. If it is false, a proportional spaced font is requested. | |
| Copies FontFixed FontHeight | integer boolean real | emulator) Semantics This parameter specifies the default number of copies of a document to be printed. If true, a fixed pitch font is requested. If it is false, a proportional spaced font is requested. This parameter specifies the desired font height in 1/72 of an inch units. | |

| FontTypeface | integer | The value of FontTypeface is the number assigned to a particular font (for example, Times, Helvetica, Palatino). The integer value (which can be up to 16 bits) comes from a table published by Hewlett-Packard. | |
|--------------|---------|---|--|
| FontWeight | integer | This parameter specifies the "weight" or "boldness" of desired font. The parameter ranges from -7 to +7, where -7 is very light and +7 is very bold. | |
| Landscape | boolean | If <i>true</i> , the initial orientation of the page is landscape instead of portrait. | |
| LinesPerInch | real | This parameter specifies the default value for the "vertical motion index." This determines the interline spacing (and hence the number of lines on the page). | |
| ManualFeed | boolean | See section 4.11.3 of the <i>PostScript Language Reference Manual</i> , Second Edition. | |
| MaxLJMemory | integer | This parameter allows the user to limit the amount of memory that the LaserJet IIP emulator will use for its needs. This limit is important because the emulator will acquire memory at the expense of the PostScript interpreter's memory needs, such as VM or the font cache. Within a given emulation job, the LaserJet IIP emulator will use temporary memory in excess of MaxLJMemory to hold fonts and macros. | |
| Туре | name | Type has the value of /Emulator. For the general definition of Type , see Table 3.3 on page 69. | |
| WaitTimeout | integer | The value of WaitTimeout (in seconds) is used by the LaserJet IIP emulator as the minimum amount of time the emulator will wait for additional incoming characters before declaring the job finished. A value of 0 indicates to the emulator that it should wait forever. The parameter typically has a default value of 30. | |
| | | Table 3.39 describes the parameters for the color version of the HP7475A plotter emulator. | |
| | | Table 3.39 Parameters present for the color version of the %HP7475A%device (HP7475A plotter emulator) | |
| Key | Туре | Semantics | |
| ColorSetup | string | This parameter allows the user to change the default pen color. The ColorSetup parameter is a string which contains a list of numbers. There must be a multiple of five numbers in the string. Each set of five specifies the pen number (integer), width of the pen's line in millimeters (real), the red color value (real, between 0 and 1.0), the green color value (real, between 0 | |

and 1.0), and the blue color value (real, between 0 and 1.0).

| Type name | | Type has the value of /Emulator. For the general definition of Type , see Table 3.3 on page 69. | | |
|--------------|---------|---|--|--|
| | | Table 3.40 describes the parameters for the Diablo630 emulator. | | |
| | | Table 3.40 Parameters present for the %Diablo630% device (Diablo630emulator) | | |
| Key | Туре | Semantics | | |
| AutoLF | boolean | If <i>true</i> , automatic line feeding is specified. | | |
| BoldFontName | name | This parameter specifies the name of the PostScript language font used for boldface printing when ECS is <i>false</i> . | | |
| ECS | boolean | If <i>true</i> , the printer emulates the IBM PC Graphics ECS (extended character set) print wheel. If <i>false</i> , the printer emulates the 96-character plastic print wheel. | | |
| ECSDataWidth | integer | Selects 7- or 8-bit data when ECS is <i>true</i> . | | |
| Pitch | integer | The font width and initial HMI (Horizontal Motion Index) is determined from Pitch . Pitch can have a value of 10, 12 or 15. Any other value will result in a rangecheck error. | | |
| RegFontName | name | This parameter specifies the name of the PostScript language font used for regular printing when ECS is <i>false</i> . | | |
| Туре | name | Type has the value of /Emulator. For the general definition of Type , see Table 3.3 on page 69. | | |

3.6 The Fax Environment Interface

This section describes the facilities available for setting, controlling and examining the fax environment shared by all jobs and all users connected to the fax printer. These facilities fall into two categories: fax device parameters and administrative resources.

3.6.1 Fax Device Parameters

Several device settings can be established that control various aspects of the facsimile transmission and receipt. These are stored within the fax printer in non-volatile memory. They persist through multiple fax jobs and are consistent across multiple users connected to a fax printer. These device settings are accessed by means of the %Fax% and %Calendar% device parameter sets which are accessed through the **currentdevparams** and **setdevparams** operators (see 3.5, "Device Parameters).

3.6.2 The %Fax% Device

The %Fax% device is used to control the general, global operation of the fax capability of the fax printer. The semantics of the various parameters in the %Fax% device parameter set are described in Table 3.41 on page 153.

| Table 3.41 | Parameters pres | ent in the %Fax% | 6 parameter set |
|------------|-------------------------|------------------|-----------------|
| 14510 0111 | I di di lici ci s pi es | | o paramerer ser |

| Key | Туре | Semantics | |
|-------------------|---------|--|--|
| ActivityReport | boolean | n If <i>true</i> , then an activity report is printed automatically whenever the activit buffer is full. If <i>false</i> , then no activity report is printed automatically. Printio of the report does not clear the recorded information; the oldest entries are overwritten with new entries. Reports may always be generated by reques from the host computer (see also section 5.8.1, "Administrative Resources The default is <i>false</i> . | |
| | | Legal values: | true, false |
| | | Errors: | typecheck |
| DefaultCaptionOn | boolean | - | determines whether the default page caption routine will on the fax pages. The default value is <i>true</i> . |
| | | Legal values: | true, false |
| | | Errors: | typecheck |
| DefaultConfirmOn | boolean | - | determines whether confirmation reports are produced by the res. The default value is <i>true</i> . |
| | | Legal values: | true, false |
| | | Errors: | typecheck |
| DefaultCoversOn | boolean | - | determines whether the default page cover procedure should the cover pages. The default value is <i>true</i> . |
| | | Legal values: | true, false |
| | | Errors: | typecheck |
| DefaultResolution | integer | of this paramete | FaxType in the FaxOptions dictionary is <i>null</i> , then the value or determines the resolution of the raster fax being prepared. It ue of 0 or 1; 1 is the default and specifies to use fine ITU ton. |
| | | Legal values: | 0, 1 |
| | | Errors: | rangecheck, typecheck |

| DefaultRetryCount in | teger | This integer parameter is the number of retries attempted if the value of MaxRetries in the options dictionary is <i>null</i> . It must be in the range of 0 to 100 inclusive. The default value is 0. | |
|-----------------------------------|--------|---|---|
| | | Legal values: | Any integer in the range of 0 to 100 inclusive. |
| | | Errors: | rangecheck, typecheck |
| DefaultRetryInterval in | teger | used as the num | in the options dictionary has a value of <i>null</i> , this value is ber of minutes to wait between retries. It has a default value e in the range of 1 to 60 . |
| | | Legal values: | Any positive integer in the range of 1 to 60. |
| | | Errors: | rangecheck, typecheck |
| DialingPrefix s | string | jobs before send may find a numb access code or to | s parameter is prepended to all dialing strings supplied by fax ling those strings to the modem's autodialer. This parameter ber of uses, for example to contain a long distance carrier to contain a string ("t") to always select tone dialing. The for this parameter is the empty string. |
| | | Legal values: | Any string up to 50 characters in length. |
| | | Errors: | rangecheck, typecheck |
| DialToneWaitPeriod | teger | At the onset of a | lialing, and whenever a "w" is encountered in the dialing |
| 111 | iteger | string, the fax pr maximum numb | rinter waits for a dial tone. This parameter indicates the ber of seconds to wait each time. If no dial tone is heard od of time, the wait is considered a failure. The default value |
| | | Legal values: | Any positive integer in the range of 1 to 10. |
| | | Errors: | rangecheck, typecheck |
| Group3Adjustment in | teger | This parameter of printing. | determines how received raster faxes are processed for |
| | | mode). If the res medium, a conti | uses the received raster to be upsampled 2-to-3 (for fine sulting image is too long to fit on one page of the selected nuation page will be printed containing the remainder of the it is at least 1/10 inch long. The medium is selected using y 5. |

A value of 1 invokes a method that treats the raster as if it were 300x300 dpi (for fine raster data). The net effect of this is that pages are printed at approximately two thirds original size with no continuation pages—even for legal on letter. The default medium for the **FaxReceived** device is used.

The default value is 2. A value of 2 causes the raster to be scaled for best fit on a single page that is selected using **PageSize Policy** 5. Halftones may be severely marred by this technique.

Values of 10001 and above are used to invoke a user-programmable procedure. The procedure **ProgrammableGroup3Adjustments** contained in the writeable **ProcSet** instance **FaxDefaultProcs** is called. When this procedure is called, a dictionary on the dictionary stack contains the following entries describing the raster needing to be printed:

| firstNonblank | Integer line number of first non-blank line in the raster data. |
|---------------|---|
| lastNonBlank | Integer line number of last non-blank line. |
| nRows | Integer number of scan lines in the raster data. |
| highres | Boolean saying whether the raster data is in fine mode or not. |
| strm | A file object that may be read to obtain the raster data. |

| | | Legal values: | Any integer in the range of 0 to 20000. |
|---------------|--------|--|---|
| | | Errors: | rangecheck, typecheck |
| ID | string | Provides the string by which the fax machine identifies itself to other fax machines. It is usually set to the company name or the telephone number of the line to which the machine is attached. The string can have up to 20 characters and is defined according to the 1988 CCITT fax protocol. | |
| | | Legal values: | A string of up to 20 characters. |
| | | Errors: | limitcheck, typecheck |
| LocalLanguage | string | This parameter provides the name of the natural language to use when printing transmission reports and activity logs. The default is (English). The other values supported by all version 2014 (or greater) products with fax support are (Dutch), (French), (German), (Italian) and (Spanish). Translation dictionaries for other languages may also be loaded into the printer. When a | |

| | not present, the | report is to be generated, if a translation dictionary for the named language is not present, the one for English will be used. For more information on translation dictionaries see section 5.8.2. | | |
|----------------------------|---|--|--|--|
| | Legal values: | A string of up to 50 characters. | | |
| | Errors: | limitcheck, typecheck | | |
| MaxFaxBuffer intege | This parameter sets an upper bound on the number of bytes of printer RAM that may be used for incoming and outgoing fax data. It is only relevant if StorageDevice has a value of (%ram%). This is only an upper limit; no space is set aside based on this parameter's value. The minimum value for MaxFaxBuffer is 350000. The default and maximum values are product specific and may be a function of the actual amount of memory in the fax printer. | | | |
| | Legal values: | Product-dependent. | | |
| | Errors: | rangecheck, typecheck | | |
| PostScriptPassword strin | authorized to se particular mach from certain oth exists. It has a n returned by the always shown a PostScriptPas When a telepho willing to accep <i>true</i>), the sendin the receiver) us passed to the fa value with its o If the encrypted take place. If th accept the Post telephone conn RevertToRaste | is used by the receiving machine to determine if the sender is end PostScript language programs. In certain situations, a tine may only want to receive PostScript language programs her machines. For this reason, the PostScriptPassword maximum length of 32 characters. Its current value is not currentdevparams operator. Instead the string (INVALID) is as the value associated with this key. Attempts to set the sword to the string (INVALID) will be ignored. one connection is established and the receiving machine is of PostScript language files (that is, ReceivePostScript is ng machine is asked to encrypt some arbitrary value (issued by ing the PostScriptPassword from the options dictionary exsendps operator. The receiver then encrypts the arbitrary wn PostScriptPassword and compares the encrypted results. It results match, the PostScript language file transmission can be encrypted results do not match, the receiver refuses to Script language file transmission from the sender and the ection is broken. Depending upon the value of er in the FaxOptions dictionary of the sender, the sending r may not revert to a raster image fax transmission at this | | |
| | point. | | | |
| | value in the rec received in Pos | This password mechanism can be sidestepped if the PostScriptPassword value in the receiving machine is the empty string. In this case, all jobs received in PostScript language form are accepted (if the value of ReceivePostScript is <i>true</i>). However, when they are run, attempts to change | | |

| | | system or device parameters will fail unless accompanied with a password equal to the SystemParamsPassword . If the SystemParamsPassword is not set, attempts to change system or device parameters will fail. Those jobs will also not be able to generate outbound faxes themselves or to access any of the FaxAdminOps facilities. | | |
|---------------------------|---------|--|---|--|
| | | Legal values: | A string of up to 32 characters. | |
| | | Errors: | invalidaccess, limitcheck, typecheck | |
| ProtocolVersion | string | (<i>Read only</i>) This parameter reports the version number of the T.30 fax code present in the printer. | | |
| | | Legal values: | string | |
| | | Errors: | None. | |
| ReceivePostScript boolean | | If <i>true</i> , the machine is willing to receive and execute fax jobs that are PostScript language files. This is the default. If <i>false</i> , then any attempt to send PostScript language files to this machine is rejected. Only faxes in ITU compressed raster form are accepted. | | |
| | | Legal values: | true, false | |
| | | Errors: | typecheck | |
| Rings | integer | In order to allow a telephone to be shared by the fax printer and a person printer needs to let the phone ring several times to give the person time t answer. If the phone is not shared, it is desirable for the printer to answe phone as quickly as possible. The integer value supplied with this key determines how many rings of the telephone are to be ignored before the printer answers. For example if the value is 2 the printer will attempt to answer the phone just after the second ring. | | |
| | | Legal values: | Any integer in the range of 1 to 10. | |
| | | Errors: | rangecheck, typecheck | |
| ServiceEnable integer | | This parameter acts as the master on-off control for fax send and receive functions. The parameter takes an integer value with these meanings: | | |
| | | 1 S 2 R | ax completely disabled. end only enabled. ecceive only enabled. Both send and receive enabled. | |

| | | The default value is 3. If receive is not enabled, then the ringing phone will not be answered. If send is not enabled, then execution of faxsendps or any execution of setpagedevice that attempts to establish a /Fax OutputDevice will fail and a PostScript ioerror will be raised. | | |
|---------------|---------|--|--|--|
| | | Legal values: | | |
| | | Errors: | rangecheck, typecheck | |
| Speaker | integer | - | controls the use of the speaker associated with the fax e of the speaker is determined by an integer code: | |
| | | 0 C | Off at all times. | |
| | | | On until a connection is established, 10-20 seconds. On at all times. | |
| | | | te is 1 which allows a human to monitor connections being ransmissions and receptions. | |
| | | Legal values: | 0, 1, or 2 | |
| | | Errors: | rangecheck, typecheck | |
| StorageDevice | string | received fax dat printed, and to h raster) before it means that print as a disk), a par | designates the name of the storage device used to hold a (either PostScript language files or raster) before it is hold outgoing fax data (either PostScript language files or is transmitted. The default is a value of (%ram%) which ter RAM is to be used. For devices other than %ram% (such ameter set must exist and the parameters Mounted and be defined and set to <i>true</i> . | |
| | | If there is a disk on the fax printer, setting this parameter to its name (for example, (%disk0%)) will mean that the disk is used for storage. Because there is typically more space available on disk than in RAM, this will mean that longer faxes can be received and that longer faxes can be transmitted with just one phone call. Changes to this parameter do not take effect until the fax printer is power-cycled or rebooted. | | |
| | | Legal values: | String name of any writeable storage device. | |
| | | Errors: | ioerror, limitcheck | |
| Туре | name | • | s parameter always has a value of /Parameters. For the on of Type , see Table 3.3 on page 69. | |
| | | Legal value: | /Parameters | |
| | | Errors: | None. | |

WaitForDialTone boolean This parameter designates whether the fax printer will wait for a dial tone before it starts to dial. If WaitForDialTone is *false*, the call is dialed regardless of whether a dial tone is heard. If WaitForDialTone is *true*, then the fax printer will listen (for up to DialToneWaitPeriod seconds) for a dial tone. If one is heard, dialing will start. If one is not heard, then the call is considered a failure similar to a busy signal (that is, the retry count is decremented and so forth). The default value is *true*.

Legal values: *true*, *false*

Errors: typecheck

3.6.3 The %FaxJobs% Device

Received faxes, transmission reports and certain other fax related print jobs are presented to the I/O serializer on an internal channel known as /FaxJobs. The %FaxJobs% parameter set can be used to control back channel messages from such jobs. Table 3.42 lists the parameters present in the %FaxJobs% parameter set.

| Key | | Туре | Semantics |
|-------------|---------|---|--|
| Enabled | boolean | This parameter must have the value of <i>true</i> for back channel messages to be generated on the device specified by the OutputDevice parameter. Enabled has a default value of <i>true</i> . | |
| | | Legal values: | true, false |
| | | Errors: | typecheck |
| Interpreter | name | (Read only) Thi | s parameter always has a value of /PostScript. |
| | | Legal values: | /PostScript |
| | | Errors: | None. |
| On | boolean | n This parameter must have the value of <i>true</i> for back channel messi- generated on the device specified by the OutputDevice parameter, default value of this parameter is <i>true</i> . | |
| | | Legal values: | true, false |
| | | Errors: | typecheck |

 Table 3.42
 Parameters present in the %FaxJobs% parameter set

| OutputDevice | string | This parameter is used to give the name of the communication device to be used for back channel messages (for example, %SerialB% or %ScsiComm%). If this string does not contain the name of such a device, then the system default back channel will be used. The default value of this parameter is (). | | |
|----------------|---------|--|--|--|
| | | Legal values: | String of up to 32 characters. | |
| | | Errors: | typecheck, rangecheck | |
| PrinterControl | name | (Read only) Thi | s parameter always has a value of /PSPrinter. | |
| | | Legal values: | /PSPrinter | |
| | | Errors: | None. | |
| Туре | name | (Read only) Thi | s parameter always has a value of /Communications. | |
| | | Legal values: | /Communications | |
| | | Errors: | None. | |
| | 3.6.4 | The %Calendar% Device The fax printer has a battery powered time-of-day clock that is used to | | |
| | | provide the time for cover sheets and scheduling fax transmissions. This clock must be set once initially, and then twice a year to follow daylight savings time. | | |
| | | The string (%Calendar%) identifies the calendar device and the entries in the dictionary describe the local date and time. The entries in the dictionary are described in Table 3.43 on page 160. | | |
| | | Table 3.43 Parameters present in the %Calendar% parameter set | | |
| Key | Туре | Semantics | | |
| Day | integer | This parameter represents the day of the month. | | |
| | | Legal values: | An integer in the range of 1 to 31. | |
| | | Errors: | rangecheck | |
| Hour | integer | This parameter | represents the hour. | |
| | | Legal values: | An integer in the range of 0 to 23. | |
| | | Errors: | rangecheck | |

| Minute | integer | This parameter represents the minute. | |
|---------|---------|--|--|
| | | Legal values: | An integer in the range of 0 to 59. |
| | | Errors: | rangecheck |
| Month | integer | This parameter | represents the month. |
| | | Legal values: | An integer in the range of 1 to 12. |
| | | Errors: | rangecheck |
| Running | boolean | This parameter turns the clock off and on. When turning the clock on (setting the value to <i>true</i>), the time elements should also be set at the same time in order to avoid a rangecheck error. | |
| | | | be on in order to set the time. If the clock is turned off (to power) or is assumed to be inaccurate, the time returned is 00:00:00. |
| | | Legal values: | true, false |
| | | Errors: | rangecheck |
| Second | integer | This parameter | represents the second. |
| | | Legal values: | An integer in the range 0 to 59. |
| | | Errors: | rangecheck |
| Year | integer | This parameter represents the year. The value of this parameter returned by currentdevparams , has special significance. If it is non-zero and in the rang 1980 to 2079, then it represents the year. If it is 0, then the clock is either turned off (to preserve battery power) or is assumed to be inaccurate. | |
| | | Legal values: | An integer in the range 1980 to 2079. |
| | | | |

CHAPTER **4**

Resources

In Level 2, PostScript language objects such as fonts, patterns, filters and so on can be managed as open-ended collections of resources grouped into categories. A resource is requested by giving the resource category and name. If the resource does not reside in VM, the resource management mechanism loads it from an external source, such as a disk, a ROM cartridge, or a network file server. Named resources are discussed in section 3.9, "Named Resources," in the *PostScript Language Reference Manual, Second Edition*.

The resources listed in Tables 4.1, 4.2, and 4.3 are typically present in all implementations of PostScript language version 2015 and later.

4.1 Regular Resources

Regular resources, listed in Table 4.1, are resources whose instances are ordinary, useful objects, such as font or halftone dictionaries.

| Category name | Instances |
|---------------|--|
| CIDFont | Only some products will have instances defined. These will mainly be products for Japanese and other Asian markets. |
| СМар | Only some products will have instances defined. These will mainly be products for Japanese and other Asian markets. |
| Font | Product-specific. A product with 35 fonts might list: AvantGarde-Book AvantGarde-BookOblique AvantGarde-Demi AvantGarde-DemiOblique Bookman-Demi Bookman-DemiItalic Bookman-Light |

 Table 4.1 Regular resources

| | Courier Courier-Bold Courier-BoldOblique Courier-Oblique Helvetica Helvetica-Bold Helvetica-BoldOblique Helvetica-BoldOblique Helvetica-Narrow-Bold Helvetica-Narrow-Bold Helvetica-Narrow-Bold Helvetica-Narrow-Bold Helvetica-Narrow-Bold Helvetica-Narrow-Bold Helvetica-Narrow-Bold NewCenturySchlbk-Bol NewCenturySchlbk-Bol NewCenturySchlbk-Bol NewCenturySchlbk-Bol NewCenturySchlbk-Bol NewCenturySchlbk-Rou Palatino-Bold Palatino-Bold Palatino-Bold Palatino-Bold Palatino-Roman Symbol Times-Bold Times-Bold Times-Roman ZapfChancery-Medium ZapfDingbats | ue d dItalic ic man |
|----------------|---|--|
| Encoding | ISOLatin1Encoding | StandardEncoding |
| Form | No instances defined. | - |
| Pattern | No instances defined. | |
| ProcSet | Test StartPage FaxOps FaxAdminOps FaxDefaultProcs ColorRendering | See section 2.2.3. See section 5.8.1. See sections 2.3.5 and 5.8.2. See section 5.4. |
| ColorSpace | No instances defined. | |
| Halftone | DefaultHalftone | |
| ColorRendering | DefaultColorRenderin | g |

| OutputDevice | Default Fax See section 4.4, "Acce Capability Information | Printer FaxReceived ssing Product Page Device " |
|-----------------|--|--|
| HWOptions | See section 4.5, "Accel Information." | ssing Product Hardware Options |
| Localization | See section 4.6, "Acce Languages Supported | ssing Information on Natural by the Product." |
| ControlLanguage | See section 4.7, "Accel Interpreted by the Proc | ssing Information on Languages luct." |
| PDL | See section 4.7, "Accel Interpreted by the Proc | ssing Information on Languages luct." |

4.2 Implicit Resources

Implicit resources, listed in Table 4.2, are resources whose instances are not objects, but which represent some built-in capability of the PostScript interpreter.

| Category name | Instances | |
|------------------|-----------------|--------------------|
| Filter | ASCII85Decode | ASCII85Encode |
| | ASCIIHexDecode | ASCIIHexEncode |
| | CCITTFaxDecode | CCITTFaxEncode |
| | DCTDecode | DCTEncode |
| | LZWDecode | LZWEncode |
| | NullEncode | RunLengthDecode |
| | RunLengthEncode | SubFileDecode |
| ColorSpaceFamily | CIEBasedA | CIEBasedABC |
| | CIEBasedDEF | CIEBasedDEFG |
| | DeviceCMYK | DeviceGray |
| | DeviceRGB | Indexed |
| | Pattern | Separation |
| Emulator | LaserJetIII | LaserJetIIP |
| | HP7475A | Diablo630 |
| | EpsonFX850 | ProprinterXL |
| IODevice | %Serial% | %Serial_NV% |
| | | %Serial_Pending% |
| | %Parallel% | %Parallel_NV% |
| | | %Parallel_Pending% |
| | %ScsiComm% | %ScsiComm_NV% |
| | | %ScsiComm_Pending% |
| | %LocalTalk% | %LocalTalk_NV% |

 Table 4.2 Resources whose instances are implicit

| | | %LocalTalk_Pending% |
|--------------------------|---------------------------------------|---|
| | %EtherTalk% | %EtherTalk_Pending% %EtherTalk_Pending% |
| | %LPR% | %LPR_NV% %LPR_Pending% |
| | %AppSocket% | %AppSocket_NV% %AppSocket_Pending% |
| | %Telnet% | %Telnet_Pending% |
| | %RemotePrinter% | %RemotePrinter_NV% %RemotePrinter_Pending% |
| | %PrintServer% | %PrintServer_NV% %PrintServer_Pending% |
| | %LAT% | - |
| | %SNMP% | |
| | %SysLog% | |
| | %TCP% | |
| | %UDP% | |
| | %IP% | |
| | %SPX% | |
| | %IPX% | |
| | %EthernetPhysical% | |
| | %TokenRingPhysical | % |
| | %disk0%%diskn% | |
| | %cartridge% | |
| | %rom% | |
| | %ram% | |
| | %os% | |
| | %Engine% | |
| | %Console% | |
| | %Scsi% | |
| | %lde% | |
| | %Fax% | |
| | %FaxJobs% | |
| | %Calendar% | |
| | %PCL% | |
| | %LaserJetIII% | |
| | %LaserJetIIP% | |
| | %Diablo630% %HP7475A% | |
| | | |
| ColorRenderingTy | be 1 2, 3, 4, 5, 6, 7, 8, 9 | |
| FMapType | | |
| FontType | 0, 1, 3, 4, 5, 6, 9, 10, 1 | 1, 32, 42 |
| FormType HalftoneType | 1, 2, 3, 4, 5, 6, 9, 10, 10 | 00 |
| | | |
| | 1 | |
| PatternType | 1 | |

4.3 Resources Used to Define New Resources

Resources used in defining new resources, listed in Table 4.3, can be used to create new resource categories, each containing an independent collection of named instances. This is accomplished through a level of recursion in the resource machinery itself.

| Category name | Instances | |
|---------------|-----------------------|---------------------|
| Category | Category | ColorRendering |
| | ColorRenderingType | ColorSpace |
| | ColorSpaceFamily | Emulator |
| | Encoding | Filter |
| | FMарТуре | Font |
| | FontType | Form |
| | FormType | Generic |
| | Halftone | HalftoneType |
| | HWOptions | ImageType |
| | IODevice | OutputDevicePattern |
| | PatternType | ProcSet |
| Generic | No instances defined. | |

 Table 4.3 Resources used in defining new resource categories

4.4 Accessing Product Page Device Capability Information

The resource category **OutputDevice** has been added to perform the following tasks:

- Enable applications to query product capabilities directly.
- Maintain functional equivalence with Level 1 (where page size capability information was present through enumeration of **letter**, **legal**, **a4** or other keys in **userdict**).

The resource category **OutputDevice** is present in interpreters starting with version 2011. This category contains one instance for each **OutputDevice** value that **setpagedevice** can accept for that product. Each instance of this resource category should be a valid key of the page device parameter **OutputDevice**. Products that do not contain the **OutputDevice** page device key — that is, products that have only one possible page device output device — have a single instance for the **OutputDevice** category. This single instance may be **Default** or any product-specific name.

The value of each instance of the **OutputDevice** category is a dictionary that contains key-value pairs describing certain capabilities of that particular output device, such as the possible page sizes or the possible resolutions. This

dictionary does not represent the current state of the PostScript product; it simply provides a static list of some of the possible capabilities of the product. Over time, Adobe is likely to define new entries in this dictionary to reflect added capabilities. In 2015 products and later, the entries listed in Table 4.4 are typically present.

Table 4.4 Description of keys present in an instance of the category

 OutputDevice

| Key | Value |
|-------------------|---|
| HWResolution | Array of HWResolution values that can be supported by the product. |
| | Each element within the array can be either an array of two numbers indicating a discrete HWResolution support or an array of four numbers [x1 y1 x2 y2] indicating that the range of hardware resolutions between [x1 y1] and [x2 y2] is supported. Redundant values may be present. |
| ManualSize | Array of page sizes for the product that can be fed manually. |
| | Each element can be either an array of two numbers indicating a discrete page size supported or an array of four numbers $[x1 y1 x2 y2]$ indicating that the range of page sizes between $[x1 y1]$ and $[x2 y2]$ is supported. Redundant values may be present. In a product that does not support the ManualFeed page device parameter, the array of page sizes should have no entries. |
| PageSize | Array of page sizes for the product that can be fed automatically (assuming appropriate media are installed). |
| | Each element can be either an array of two numbers indicating a discrete page size supported or an array of four numbers [x1 y1 x2 y2] indicating that the range of page sizes between [x1 y1] and [x2 y2] is supported. Redundant values may be present. |
| ProcessColorModel | Array of names or strings that indicate the possible colorant models that can be chosen on the product. |
| | An element in the array can be one of the following values: /DeviceGray, /DeviceRGB, /DeviceCMYK, /DeviceCMY and /DeviceRGBK. |

4.5 Accessing Product Hardware Options Information

The resource category **HWOptions** has been added for the purpose of enumerating those special hardware options that are currently present on a product. The hardware options that are special do not have any other PostScript language facility for indicating that they are present in other than this resource category. For example, a given product might have the ability to support Adobe's PixelBurstTM coprocessor. If the coprocessor is not currently installed on the product, the **HWOptions** resource would not list **PixelBurst**. When the coprocessor is installed on a given product, **PixelBurst** would appear in the **HWOptions** dictionary. This resource category is optional. Refer to the *PostScript Language Addendum* for the product you are concerned with for complete details of the hardware options available.

Some possible instances of the **HWOptions** resource category are listed in Table 4.5.

| Instance name | Object type | Value(s) |
|------------------|-------------|---------------------------|
| Fax | string | (USModem) (WorldModem) |
| Clock | string | (TODClock) |
| PixelBurst | string | Version information |
| ColorBurst | string | Version information |
| Type1Coprocessor | string | Version information |
| | | |

 Table 4.5 Possible instances of the HWOptions resource category

4.6 Accessing Information on Natural Languages Supported by the Product

The resource category **Localization** has been added to allow an application or printer driver some means of determining which natural languages (for example, English, Japanese and German) are supported by a given product. The resources in this category are dictionaries which have (at least) the keys, **Language**, **Country** and **CharSet**; or in short, each dictionary has the localization keys in the %Console% device parameter set (see section 3.5.8, "Console Device Parameters," on page 143). Each such dictionary represents a legal combination of the values for those keys. It is expected that only a sparse subset of the set of all possible combinations will be supported on any given printer. For example, today one is likely to find the entire category consists of just the combinations:

<</Language /EN /Country /US /CharSet /ISO-646-ISV>> <</Language /JA /Country null /CharSet /JIS-...>>

Here, /EN is the code for English, /JA is the code for Japanese, /US is the code for the United States, and the *null* value is used to indicate that no dialect is identified for Japanese. For a complete list of values for Language, Country and CharSet, see Table 3.35 on page page 143.

Each instance in the **Localization** resource category shall have a unique name. The names need not be chosen according to a particular scheme. Although no naming scheme is required, the following discussion is presented to suggest possibilities for naming the instances (dictionaries) that make up the **Localization** resource category.

One scheme for naming the instances is to construct a composite name for the instance based on concatenating the three names in the dictionary separated by hyphens. Thus the two above dictionaries would be named as follows:

/EN-US-ISO-646-ISV /JA--JIS...

This approach provides a name that is indicative of the information in the dictionary.

Another alternative, which could be used in place of or in combination with the above scheme is to provide descriptive names for the dictionaries. Thus the above dictionaries might be named as follows:

/AmericanEnglish /Japanese

The above naming scheme provides a simple way to change the language. Using either of the above naming schemes (but choosing the second scheme for the example below) the following PostScript code changes the language to Japanese:

%set the console to the Japanese localization (%Console%) /Japanese /Localization findresource setdevparams

Note If the **SystemParamsPassword** is set, you will need to put the **Password** key in the dictionary as well, or run this bit of code as a system administration unencapsulated job. See section 3.1, "Two Kinds of Unencapsulated Jobs," for details.

4.7 Accessing Information on Languages Interpreted by the Product

The resource category **PDL** has been added to allow an application or printer driver to determine which Page Description Language (PDL) interpreters are available on a given PostScript product. Similarly, the resource category **ControlLanguage** has been added to allow an application or printer driver to determine which control languages are available on a given PostScript product.

These resource categories are present on interpreters starting with version 2015. Each category contains an instance for each language selector available on the PostScript product.

A page description language describes how marks are placed onto media. A control language specifies how the environment and parameter sets and values are configured and determines how jobs are identified. The control language choice also determines the format of printer generated messages on the back channel.

The value of each instance of both the **PDL** category and the **ControlLanguage** category is a dictionary that contains key-value pairs describing one of the languages supported on some channel on the PostScript product. It is possible that Adobe may add new entries to these dictionaries to further identify the language. In 2015 products and later, the entries listed in Table 4.6 are typically present. Table 4.7 gives possible instances of the **PDL** resource category and Table 4.8 gives possible contents of the **ControlLanguage** resource category.

The value of a **Selector** key in a **PDL** category instance corresponds to one of the legal values of the **Interpreter** key in a parameter set of type /Communications. Selectors in the **ControlLanguage** category can be used as the value of the **PrinterControl** key in a parameter set of type /Communications. The value of such keys are set using the **setdevparams** operator.

.

.

c . 1

DD

| Table 4.6 | Description of keys p | resent in an instan | ice of the categories PDL |
|-----------|-----------------------|---------------------|---------------------------|
| and Cont | olLanguage | | |
| | orEuriguage | | |
| | | | |

| Key | Туре | Value |
|----------------|--------|---|
| Selector | name | The name used to select that particular PDL or ControlLanguage interpreter, such as /PostScript or /LaserJetIII. This same name is used as the name of any parameter set associated with the interpreter. This key is required. |
| LanguageFamily | string | A string that specifies a family of language levels and versions, such as PostScript or PCL. This key is required. |
| LanguageLevel | string | A string that specifies what level of the language family is present. This can be a level identifier for languages that have an established leveling, such as 2 (PostScript Level 2) or 5e (PCL 5e), or it can be a product name where no independent level naming system exists. Where no variant of the family exists, this key may be omitted or the associated string may be empty. |

. .

C 1

| LanguageVersion string | A string that describes the particular version for which the above level of the language family has been implemented. This value is typically a microcode version identifier, such as 2015.101, but it could be a product name, such as LaserJet 4si. If there is no relevant version identifier, this key may be omitted or the associated string may be empty. | | |
|------------------------|--|--|--|
| | Table 4.7 gives possible instances of the PDL resource category. | | |
| | Table 4.7 Possible instances of the PDL resource category | | |
| Instance name | Key values | | |
| PostScript | If Selector is /PostScript, then LanguageFamily is (PostScript), LanguageLevel is (2) and LanguageVersion is (2015.101). | | |
| PCL | If Selector is /LaserJetIII, then LanguageFamily is (PCL) and LanguageLevel is (5). | | |
| PCL | If Selector is /PCL, then LanguageFamily is (PCL), LanguageLevel is (5e and LanguageVersion is (LaserJet4). | | |
| HPGL | If Selector is /HP7475A, then LanguageFamily is (HPGL) and LanguageLevel is (7475A). | | |
| AutoSelect | If Selector is /AutoSelect, then LanguageFamily is (AutoSelect) and LanguageVersion is (2015.101). | | |
| HexDump | If Selector is /HexDump, then LanguageFamily is (HexDump). | | |
| ProPrinter | If Selector is /ProprinterXL, then LanguageFamily is (PPDS) and LanguageLevel is (XL). | | |
| EpsonGL | If Selector is /EpsonFX850, then LanguageFamily is (EpsonGL) and LanguageLevel is (FX850). | | |
| Diablo | If Selector is /Diablo630, then LanguageFamily is (Diablo) and LanguageLevel is (630). | | |
| | Table 4.8 gives possible contents of the ControlLanguage resource category. | | |
| | Table 4.8 Possible instances of the ControlLanguage resource category | | |
| Instance name | Key values | | |
| PostScript | If Selector is /PSPrinter, then LanguageFamily is (PSPrinter) and LanguageVersion is (2015.101). | | |

If **Selector** is /PJL, then **LanguageFamily** is (PJL) and **LanguageLevel** is (LaserJet4) or (LaserJet4si).

CHAPTER 5

Other Extensions to PostScript Language Level 2

Since the publishing of the *Postscript Language Reference Manual, Second Edition*, there have been and potentially will continue to be extensions to the Level 2 PostScript language. This chapter lists those extensions for versions through 2015.

5.1 Changes to the Halftone Dictionaries

The following section details changes which have been made to the PostScript Level 2 halftone dictionaries.

5.1.1 Changes Affecting All Halftone Types

The following entry was added to the halftone dictionaries of Types 1 through 5.

| Table 5.1 | New dictionary | entry for all | halftone types |
|-----------|----------------|---------------|----------------|
|-----------|----------------|---------------|----------------|

| Key | Туре | Semantics |
|---------|----------------|---|
| Halfton | eName | |
| | name or string | (Optional) If present, supplies the name of the halftone dictionary to |
| | | findcolorrendering for it to determine which color rendering dictionary |
| | | (CRD) to use. The HalftoneName key is used by the GetHalftoneName procedure that is part of the ColorRendering procest. |
| | 5.2 | New Halftone Dictionaries |
| | | |
| | | The following halftone dictionaries have been added to the Level 2 PostScript language. |
| | 5.2.1 | Type 6 Halftone Dictionary |
| | | This section describes the Type 6 halftone dictionary. For more information |
| | | about the concepts and terms used below, see "Halftones," section 6.4 of the |
| | | PostScript Language Reference Manual, Second Edition. |

The Type 6 halftone dictionary defines a halftone screen directly by specifying a threshold array at device resolution. This is similar to a Type 3 halftone dictionary, but the threshold array is obtained from a file instead of a string object. This allows threshold arrays to be larger than 65535 bytes (the implementation limit for strings); smaller threshold arrays can also be defined this way.

When presented with a Type 6 halftone dictionary, **sethalftone** reads *width x height* characters from the **Thresholds** file and saves the resulting threshold array in internal storage. The file must supply sufficient data; if it ends prematurely, a **rangecheck** error is raised.

When the current halftone is a Type 6 halftone dictionary, **currenthalftone** returns a halftone dictionary whose **Thresholds** file can be used to access the contents of the current threshold array just as if it were a read-only file. (That is, the **Thresholds** file object returned by **currenthalftone** is different from the one that was given to **sethalftone**.) This file treats the contents of the current threshold array as a circular buffer that can be read repeatedly; it will never reach end-of-file.

Table 5.2 lists the entries in a Type 6 halftone dictionary.

| Key | Туре | Semantics |
|--------------------|-----------------|--|
| HalftoneName na | ame or string | (<i>Optional</i>) If present, supplies the name of the halftone dictionary. See Table 5.1 for more information. |
| HalftoneType | integer | (<i>Required</i>) Must be 6. |
| Height | integer | (Required) Height of the threshold array, in pixels. |
| Thresholds | file | (<i>Required</i>) When sethalftone is used to make a Type 6 halftone dictionary the current dictionary, the next width x height characters are read from the file referenced by <i>file</i> and become the current threshold array. So <i>file</i> must reference a file open for read or read/write access at the time sethalftone is called. The <i>file</i> object can, of course, be the one returned by the currentfile operator. In that case, the next width x height characters are read from the input stream and saved as a threshold array. Also, sethalftone closes <i>file</i> if it encounters an EOF and leaves it open otherwise. |
| TransferFunction | on procedure | (<i>Optional</i>) If present, overrides the transfer function specified by settransfer or setcolortransfer . Required in a Type 6 halftone dictionary that is used as an element of a Type 5 halftone dictionary for a non-primary color component. |

 Table 5.2 Entries in a Type 6 halftone dictionary

5.2.2 Type 9 Halftone Dictionary

This section describes the Type 9 halftone dictionary. For more information about the concepts and terms used below, see "Halftones," section 6.4 of the *PostScript Language Reference Manual, Second Edition.*

The Type 9 halftone dictionary specifies a halftone whose data is proprietary. This type of halftone will be present only in those products whose manufacturers have specifically requested this type of support. If it is not present, attempting to set a Type 9 halftone will result in a PostScript error. It is not possible for PostScript language code to gain any information about contents or appearance of a Type 9 halftone. As a general rule, an application should not explicitly attempt to set a Type 9 halftone. If one is present, it will usually be the default halftone; consequently, any printing that an application does will take advantage of it (unless the application performs its own **sethalftone** call, of course). If it is important to determine whether a Type 9 halftone is being used, check the **HalftoneType** key for the dictionary returned by **currenthalftone**.

Table 5.3 lists the entries in a Type 9 halftone dictionary.

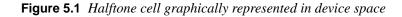
| Table | 5.3 | Entries | in a T | Гуре 9 | halftone | dictionary |
|-------|-----|---------|--------|--------|----------|------------|
|-------|-----|---------|--------|--------|----------|------------|

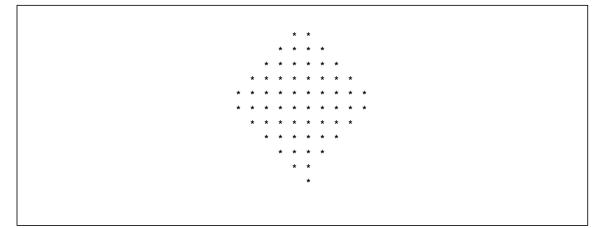
| Key | Туре | Semantics |
|--------------|--------------|--|
| HalftoneName | | |
| nan | ne or string | (<i>Optional</i>) If present, supplies the name of the halftone dictionary. See Table 5.1 for more information. |
| HalftoneType | integer | (<i>Required</i>) Must be 9. |
| | 5.2.3 | Type 10 Halftone Dictionary |
| | | This section describes the Type 10 halftone dictionary. For more information about the concepts and terms used below, see "Halftones," section 6.4 of the <i>PostScript Language Reference Manual, Second Edition.</i> |
| | | The Type 10 halftone dictionary can be used to specify a threshold array that represents a halftone cell with a non-zero screen angle. Either the Type 3 or Type 6 halftone dictionary can be used to specify a threshold array representing a zero-angle halftone cell, but there is no provision for other angles. Zero-angle halftone cells are easy to specify because they line up nicely with scan lines and because it is not difficult to determine where a |

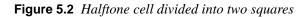
Width

sampled point goes. The Type 10 halftone applies a simple transformation to the halftone cell that converts it into two squares, thus making it easier to specify non-zero angle cells.

Figure 5.1 and Figure 5.2 both illustrate a halftone at 300 dpi with a frequency of 38.4 and an angle of 50.2 degrees. Figure 5.1 shows how this halftone cell can be graphically represented in device space; each asterisk is an (x,y) coordinate in device space that is mapped to a specific location in the threshold array. Figure 5.2 shows how this cell can be divided into two squares.







If the two squares and the original halftone cell are tiled across device space, the area to the right of the upper square exactly maps into the empty area of the lower square, and the area to the right of the lower square exactly maps into the empty area of the upper square, as Figure 5.3 illustrates.

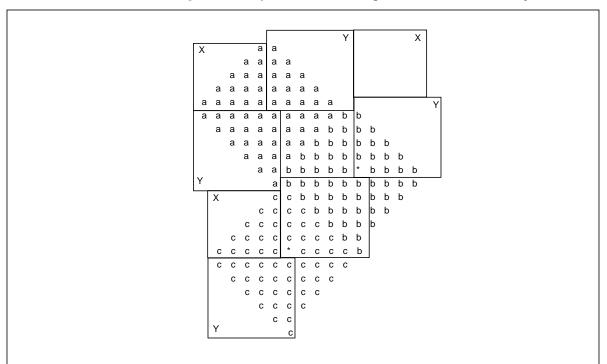


Figure 5.3 Halftone cell and two squares tiled across device space

Any halftone cell will map into two squares in this fashion. The length of one side of the upper X square will equal the distance along the x axis from a point in one halftone cell to the corresponding point in the adjacent cell (the asterisks in Figure 5.3 show two such corresponding points). The length of the lower Y square will equal the distance along the y axis between the same points.

Looking at this the other way around, a halftone constructed from two squares X and Y (as described above) will have a frequency

frequency =
$$\frac{\text{resolution}}{\sqrt{X^2 + Y^2}}$$

and an angle

angle =
$$\operatorname{atan}\left(\frac{Y}{X}\right)$$

The two squares are much easier to handle and store than the original cell, yet the squares contain the same information. In addition, the squares can be easily mapped into the internal representation used for all rendering.

Table 5.4 lists the entries in a Type 10 halftone dictionary.

| Key | Туре | Semantics |
|--------------|-----------------|--|
| HalftoneName | aname or string | (<i>Optional</i>) If present supplies the name of the halftone dictionary. See Table 5.1 for more information. |
| HalftoneType | integer | (Required) Must be 10. |
| Xsquare | integer | (Required) Length of one side of the upper square. |
| Ysquare | integer | (Required) Length of one side of the lower square. |
| Thresholds | string or file | (<i>Required</i>) Threshold values, specified as either a <i>string</i> or <i>file</i> object, like Type 3 or Type 6 halftones, respectively, and obeying the same rules. If it is a <i>string</i> , it must be Xsquare * Xsquare + Ysquare * Ysquare bytes in length. If it is a <i>file</i> , the stream must contain at least that many bytes (like Type 6 halftones, it is not necessary for a stream to reach the end-of-file precisely after the requisite number of bytes). In either case, Thresholds is ordered with the Xsquare square first. The order of pixels is the same as for a sampled image mapped directly onto device space, with the first sample at device coordinates (0,0) and with <i>x</i> coordinates changing faster than <i>y</i> coordinates. Note that this is the same ordering used by Type 3 and Type 6 threshold arrays. The Ysquare data immediately follows the Xsquare data and is laid out in the same fashion. currenthalftone will return the original dictionary if the value of Thresholds is a <i>string</i> (like a Type 3 halftone). If the Thresholds value in the original dictionary is a <i>file</i> , it will be replaced by a new <i>file</i> linked to that threshold array (like a Type 6 halftone) in the dictionary returned by currenthalftone . |

 Table 5.4 Entries in a Type 10 halftone dictionary

Type 100 Halftone Dictionary

The Type 100 halftone dictionary is almost the same as a Type 9 dictionary, with the exception that the designer of the dictionary may include additional keys. These keys may be used by the printer firmware to specify different halftones under different circumstances. Like a Type 9 halftone, it is impossible for PostScript language code to determine anything about the contents or appearance of the Type 100 halftone. While any optional keys will be visible in the dictionary returned by **currenthalftone**, there is no way to know what they control or what permissible values are. As a result, an application should not explicitly attempt to set a Type 100 halftone. If it is important to determine whether a Type 100 halftone is being used, check the **HalftoneType** key of the dictionary returned by **currenthalftone**.

| Key | Туре | Semantics |
|--------------------------------|----------|---|
| HalftoneName name or string | | (<i>Optional</i>) If present, supplies the name of the halftone dictionary. See Table 5.1 for more information. |
| HalftoneType | integer | (Required) Must be 100. |
| other | any type | (Optional) Product-specific. |

Table 5.5 Required entries in a Type 100 halftone dictionary

5.3 New Font Types

The following new font types have been added to the Level 2 PostScript language.

5.3.1 Type 32 Font Dictionary

A Type 32 font dictionary is a means for managing device resolution bitmap characters that have been rendered on the host computer prior to transmission to the PostScript interpreter. The host application or driver downloads the bitmaps into the PostScript font cache and manages those characters directly.

This method is a space- and time-efficient alternative to the traditional one for defining fonts as Type 3, where Type 3 **BuildChar** procedure renders the bitmaps using the **imagemask** operator.

For correct results, the host application or driver is required to know certain device-dependent details of the target device, including the resolution and orientation of device space and capacity of the font cache. Therefore, use of Type 32 fonts is appropriate only for attached printers that are under direct control of host software. They are not suitable in a PostScript language document that is intended to be portable.

The primary characteristics of Type 32 fonts include the following:

- Type 32 fonts print with bitmaps of characters and only those glyphs found in the document are rendered and incrementally downloaded to the printer.
- With Type 32 fonts, the host performs rendering based on the resolution of the printer.
- Type 32 fonts occupy storage in the cache only. They do not use VM. Please note that Type 32 fonts differ in this way from Type 3 fonts which utilize storage in the cache and in VM.

Type 32 fonts are character identifier (CID) fonts. For more information • on CID fonts, see section 5.6, "CID Font Format," on page 194. Type 32 fonts, though they are host-generated, are compatible with all PostScript printers despite differences in printer resolution and/or printer orientation, as is true with all Adobe fonts and PostScript files. Type 32 fonts can also be rotated and/or scaled. Note Rotation and scaling do cause deterioration in the printed image quality of *Type 32 bitmap fonts in the same way that they deteriorate the quality of Type* 3 fonts. Some restrictions apply to Type 32 fonts. In general, embedded encapsulated PostScript (EPS) files and other PostScript code inserted by pass-through in the driver cannot refer to Type 32 fonts defined in the enclosing document. (This restriction is directly due to the limitations of incremental downloading.) Additionally, one cannot perform any transformations that require accessing outline definitions with a Type 32 font. This means that operations like stroking the outline, shadowing and clipping with charpath must be performed in the driver or application prior to downloading. A Type 32 font dictionary must contain the following entries. Note Other entries not listed in the table below that are specific to Type 1 fonts (for example, Metrics, Metrics2, CDevProc and PaintType) are not applicable to Type 32 fonts and are ignored.
 Table 5.6 Entries in a Type 32 font dictionary

| Key | Туре | Semantics |
|-------------|---------|--|
| CIDFontType | integer | (<i>Required</i>) Must be 4. |
| FontMatrix | array | (<i>Required</i>) Transforms the character coordinate system to the user coordinate system. For more information, see Table 5.1 on page 266 of the <i>PostScript Language Reference Manual, Second Edition</i> . In the case of a Type 32 font, the FontMatrix should be the inverse of the transformation from default user space to device space of the device for which the bitmap is designed to be used. |
| | | Initially, the translation components of this matrix should be zero. Positioning of the individual glyph bitmaps is accomplished via metric information provided while defining each glyph. For more information, see the definition of the addglyph operator below on page 183. |
| FontBBox | array | Font bounding box. For more information on FontBBox , see Table 5.2 on page 266 of the <i>PostScript Language Reference Manual, Second Edition</i> . |

New Type 32 Operators

FontType

The **addglyph** operator performs incremental downloading for Type 32 fonts. The **addglyph** operator is defined in /BitmapFontInit **ProcSet** rather than in **systemdict**.

addglyph metric bitmap cid type32font addglyph —

inserts or replaces a Type 32 glyph. The **addglyph** operator installs an image string *bitmap* of a character identified by *cid* to the font cache for the *type32font*. If the old character exists, the old one will be replaced by the new one.

The *metric* operand must be a 6- or 10-number array [w0x w0y llx lly urx ury] or [w0x w0y llx lly urx ury w1x w1y vx vy], respectively, where the elements of the array represent the following:

| (w0x, w0y) | The width (in real numbers) of the character in writing mode 0. |
|------------|---|
| (llx, lly) | The lower-left corner of the character bounding box, in character space relative to the character origin; integers only. The difference $(urx - llx)$ must equal the number of columns in the bitmap. The difference $(ury - lly)$ must equal the number of rows in the bitmap. |
| (urx, ury) | The upper-right corner of the character bounding box; integers only. The difference (urx - llx) must equal the number of columns in the bitmap. The difference $(ury - lly)$ must equal the number of rows in the bitmap. |
| (w1x, w1y) | Width of the characters in writing mode 1; real numbers. |
| (vx, vy) | Origin 1 relative to origin 0; real numbers. For more information, see Figure 5.6 on page 273 of the <i>PostScript Language Reference</i> <i>Manual, Second Edition.</i> |

The *bitmap* operand consists of the bitmap data. The bitmap representation is identical to the normal PostScript image representation for a 1-bit per pixel image. Logically, this image is painted in character space with the (0, 0) corner of the image coinciding with (*llx*, *lly*) in character space.

The cid operand specifies an integer character identifier (CID).

The type32 font operand specifies the Type 32 font.

The coordinate system in which metrics and image data are interpreted is character space. When characters are shown at the CTM for which the font was designed, the complete transformation from character space to device space is the identity one-to-one. Thus, the image is treated as a device-resolution bitmap, positioned with the image space origin at (llx, lly) relative to **currentpoint**.

Errors: stackunderflow, typecheck, rangecheck, limitcheck, invalidfont

A **rangecheck** error occurs if the *urx* is less than *llx*, *ury* is less than *lly*, or the image dimensions implied by these values are inconsistent with the length of the bitmap string.

A **limitcheck** error occurs if the glyph cannot be placed in the font cache, either because it is too large or because the cache is full.

An invalidfont error occurs if the specified font is not Type 32.

removeall type32font removeall —

removes glyphs defined for the font type32font.

The deleted glyphs are removed from the font cache immediately. They may continue to occupy memory until all pages on which those glyphs were used have been printed.

Errors: invalidfont, rangecheck, typecheck, stackunderflow

An **invalidfont** error occurs if the specified font is not Type 32.

removeglyphs firstcid lastcid type32font removeglyphs --

removes all glyphs identified by CID between *firstcid* and *lastcid*, inclusive in the font *type32font*.

The deleted glyphs are removed from the font cache immediately. They may continue to occupy memory until all pages on which those glyphs were used have been printed.

Errors: invalidfont, rangecheck, typecheck, stackunderflow

An invalidfont error occurs if the specified font is not Type 32.

A **rangecheck** error occurs if *lastcid* is less than *firstcid* or if these numbers are outside the valid range of CIDs (0 to 65535). However, no error arises from references to nonexistent glyphs.

Behavior of Painting Operators with Type 32 Fonts

At the time **show** is executed, the font machinery checks to see if the concatenation of the **FontMatrix** (including prior **makefont** transformation if any) and of the CTM is the identity, disregarding translation.

If the catenation of **FontMatrix** and the CTM is identity, the bitmap that was defined by **addglyph** is painted directly on the current page. If not, the bitmap is used as an image source and is painted on the current page with the suitable transformation, as if by the **imagemask** operator. However, if so, the font machinery consults the CMap again for a notdef CID; if the CMap is not present, the font machinery resorts to CID 0. All CID fonts must define a glyph for CID 0 or else an **invalidfont** error will occur. These rules regarding **show** and non-existent glyphs apply to all types of CID fonts.

The charpath operator produces an empty path.

5.3.2 Type 42 Font Dictionary

PostScript interpreters can now optionally include support for font Type 42. The Type 42 font format is a TrueTypeTM font with a PostScript language wrapper to make it conform to the PostScript language font model. A printer driver can distinguish a product that supports font Type 42 by using the PostScript Printer Description (PPD) file to extract the appropriate query. The query looks at the resource instance **FontType** to see if Type 42 is supported. Refer to the **FontType** instance in Table 4.2 on page 165. For more information about the Adobe Type 42 font format, refer to technical note #5012 titled *The Type 42 Font Format Specification*, available from Adobe Developer Support.

The TrueType font format was originally developed by Apple Computer, and is currently supported by the Macintosh[®] and Windows 3.1 operating environments. Prior to the PostScript language version 2013, documents containing TrueType fonts could only be sent to PostScript interpreters in one of two ways. On products that supported 680X0-class controllers, the TrueType rasterizer could be downloaded prior to processing the TrueType document. Otherwise the TrueType font had to be converted into a PostScript language Type 1 or Type 3 font. Both of these methods have disadvantages: the TrueType rasterizer is large and does not work on all platforms, and conversion to Type 1 or Type 3 is not exact.

5.4 CRD Selection Based On Rendering Intent

There is a new method by which color rendering dictionaries (CRDs) can be selected in a device-independent manner in a page description. This selection accounts for the *rendering intent* of the reproduction, the *device setup*, and the current *halftone*.

A rendering intent is information about the rendering of colors in addition to their colorimetric specification. For example, one might want to specify that a scanned image be rendered in a "*pleasing*" manner, much like a photograph, instead of requiring a colorimetric reproduction. Device setup refers to the state of the device. This information is kept in the **pagedevice** dictionary and consists of parameters such as **MediaType** and **HWResolution**. Halftone information is resident in the graphics state.

A new operator has been created for the purpose of selecting CRDs by rendering intent. The new operator is named **findcolorrendering**.

5.4.1 findcolorrendering

A CRD is found using the **findcolorrendering** operator. This operator is not a standard part of PostScript Level 2. Applications, printer drivers and utilities should test to see if it is *known* on any product prior to trying to use it. It is not meant for use with PostScript Level 1 interpreters.

The syntax of the findcolorrendering operator is:

findcolorrendering renderingintent findcolorrendering crdname bool

renderingintent is a name or string specifying the rendering intent. *crdname* is a name representing a CRD present in the **ColorRendering** resource category. If *bool* is true, *crdname* specifies a CRD present in the **ColorRendering** resource category that matches the desired rendering intent, device setup, and halftone combination. If *bool* is false, a CRD satisfying this combination exactly is not available. In this case, *crdname* specifies a substitution for the desired CRD. In either case, the CRD specified by *crdname* can be instantiated in the graphics state by using **findresource** and **setcolorrendering**.

findcolorrendering should be called after all commands that influence either the halftone or the device setup in order to insure that all parameters that may be considered for selection of a CRD are accounted for correctly.

An example usage of **findcolorrendering** that selects a perceptual CRD is shown here:

```
/findcolorrendering where
{
  % findcolorrendering available
 pop
  /Perceptual findcolorrendering
  {
    % CRD found which satisfies combination of
    % rendering intent, device setup, and halftone
    /ColorRendering findresource setcolorrendering
  } {
    % exact match for CRD not found
    % use it, or find a CRD another way
    % in this example we'll use it if it's
    % not DefaultColorRendering
    dup
    /DefaultColorRendering eq {
      pop
    } {
      /ColorRendering findresource setcolorrendering
    } ifelse
  } ifelse
} {
  % findcolorrendering not available
  % in this example we'll use the current CRD
  % so we do nothing
} ifelse
```

This example first checks for the existence of **findcolorrendering**. If found, it uses **findcolorrendering** to attempt to find a CRD for a perceptual rendering intent. If successful, it installs the CRD in the graphics state. If **findcolorrendering** returns false, there are three possible actions:

- Use the substitution CRD that is returned.
- Pick a different CRD using your own method.
- Leave in the graphics state the currently installed CRD.

In this example, a test first is made to see if **DefaultColorRendering** is returned by **findcolorrendering**. In general, this signifies that a useful substitution was not possible. In this case, the best choice is to leave the graphics state's current CRD installed. Installation of the returned CRD is appropriate if the substitution name is different than **DefaultColorRendering**.

| The current list of rendering intents recognized by Adobe Systems, Inc. is kept with Adobe's Developer Support organization. Note that not all possible rendering intents will be supported by a particular device. In addition, other devices may support additional rendering intents beyond the standard set. This is a product-dependent decision. |
|--|
| There is purposefully a close correspondence between the Adobe rendering intents and the rendering intents of the International Color Committee (ICC) format. This correspondence is a function of the ICC format version number. Contact Adobe's Developer Support organization for more details. |
| The initial list of recognized rendering intents and their descriptions are shown in Table 5.7. |
| Table F. Z. Day Ladar intervalian |

| Rendering Intent | Description |
|----------------------|---|
| AbsoluteColorimetric | Absolute colorimetry is used. For reflection print this means that <i>y</i> of un- printed paper (paper white) is less than 1. A colorimetric reproduction is provided for in-gamut colors. Out-of-gamut colors are mapped to the border of the reproducible gamut. This has the advantage of providing exact color matches from printer to printer. It has the disadvantage of causing colors with <i>y</i> values between the paper's white and 1 to be out-of-gamut. Example usage would be for spot colors where an exact color reproduction is desired. |
| RelativeColorimetric | Relative colorimetry is used. For reflection print this means that <i>y</i> of paper white is taken to be 1. All colorimetric measurements are normalized based on the paper's colorimetry. A colorimetric reproduction is provided for ingamut colors. Out-of-gamut colors are mapped to the border of the reproducible gamut. This has the advantage of providing a larger effective gamut so that bright colors will more likely be in-gamut. It has the disadvantage of sacrificing exact color matches for printers with different paper white points. Example usage would be for spot colors where a color reproduction relative to the paper's white is desired. |
| Saturation | Saturation-relative colorimetry is used. A reproduction in which saturation is emphasized. In-gamut colors may or may not be colorimetric. Example usage would be for business graphics where saturation is the most important attribute of color. |
| Perceptual | Relative colorimetry is used. A reproduction which provides a perceptual or pleasing appearance. This generally means both in- and out-of-gamut colors are modified from their colorimetric representation. Example usage would be for scanned images. |

 Table 5.7 Rendering intent list

5.4.2 Relationship to Graphics State Parameters

Currently the only graphics state parameter that is considered by **findcolorrendering** is the halftone. Other parameters of the graphics state like black generation, undercolor removal, and transfer functions are not accounted for since they do not require per object modification. Halftoning requires such modification.

5.4.3 Inside findcolorrendering

findcolorrendering forms the name of a color rendering dictionary from the rendering intent, the device setup, and the halftone. The resulting name takes the form

renderingintent.devicesetup.halftone

where *renderingintent* is taken verbatim from the *renderingintent* operand, and *devicesetup* and *halftone* are found indirectly through procedures resident in the **ColorRendering** instance of the **ProcSet** resource category. *devicesetup* is returned by a call to the **GetPageDeviceName** procedure in the **ColorRendering ProcSet**. *halftone* is returned by a call to the **GetHalftoneName** procedure in the **ColorRendering** procset. The syntax of **GetPageDeviceName** and **GetHalftoneName** are as follows.

- GetPageDeviceName GetPageDeviceName devicesetup and
 - GetHalftoneName GetHalftoneName halftone

GetPageDeviceName and GetHalftoneName always return a name. If they are unable to return a meaningful name, they return /none. Both GetPageDeviceName and GetHalftoneName may perform a variety of operations in an effort to return a meaningful name. GetPageDeviceName uses as an operand to its name selection process the pagedevice key PageDeviceName (see page 23). Like findcolorrendering itself, PageDeviceName is not available in all PostScript Level 2 implementations. In an analogous manner, GetHalftoneName uses the optional HalftoneName key in the current halftone dictionary. The name selection processes for these two procedures may be as simple as looking for the appropriate name in the appropriate location and returning /none if it is not found. Or it may be considerably more complex. For example, one could analyze the current halftone in terms of angle and frequency to classify it.

If the name formed by the concatenation of rendering intent, device setup, and halftone is not the name of a CRD in the **ColorRendering** resource category, **findcolorrendering** calls **GetSubstituteCRD**. **GetSubstituteCRD** is also located in the **ColorRendering** instance of the **ProcSet** resource category. Its syntax is as follows.

GetSubstituteCRD - renderingintent GetSubstituteCRD crdname

where *renderingintent* is the rendering intent passed to **findcolorrendering**, and *crdname* is the name of a substitution CRD that exists in the **ColorRendering** resource category. When **GetSubstituteCRD** is called, **findcolorrendering** always returns *false* since the desired CRD is not available. **findcolorrendering** returns the CRD returned by **GetSubstituteCRD**. If **findcolorrendering** does not call **GetSubstituteCRD**, it returns *true*. **GetSubstituteCRD** returns **DefaultColorRendering** in the event it cannot generate a meaningful CRD substitution. All PostScript Level 2 interpreters have a CRD named **DefaultColorRendering**.

5.4.4 Modifying the CRD Selection Process

findcolorrendering will reside in **systemdict** for PostScript Level 2 products with ROM versions 2015.100 and beyond. For earlier versions of PostScript Level 2 products, **findcolorrendering** may be downloaded by a utility outside the sever loop, or it may be downloaded on a per job basis. An implementation of **findcolorrendering** and a generic implementation of its associated machinery can be obtained from Adobe's Developer Support organization. However it ends up in the printer, **findcolorrendering** is not meant to be overridden to achieve a modification to the CRD selection process. Its purpose is to delegate portions of this task to **GetPageDeviceName**, **GetHalftoneName**, and **GetSubstituteCRD**.

It is anticipated that **GetPageDeviceName**, **GetHalftoneName**, and **GetSubstituteCRD** may be overridden. In addition, it is anticipated that each procedure's specific implementation will vary from device to device to account for the different resident CRDs.

Adobe supplies a baseline version for **GetPageDeviceName**, **GetHalftoneName**, and **GetSubstituteCRD**. Customizing this baseline version can be done on a product by product basis. This baseline version satisfies the stated requirements for these three procedures as well as providing a template for modifying this selection process.

To aid GetPageDeviceName in returning meaningful device setup information, Adobe has added to the page device dictionary a PageDeviceName key. In general, GetPageDeviceName first looks in the page device dictionary for a PageDeviceName key. This key's value can be set using setpagedevice. If this key is not present or if its value is *null*, GetPageDeviceName constructs a name for the device setup from the current page device parameters, e.g. MediaType, or may simply return /none. This fall-back device setup name construction is device-dependent and undocumented. One can override this fall-back construction by replacing GetPageDeviceName. To aid **GetHalftoneName** in returning meaningful halftone information, Adobe is advocating that generators of halftone dictionaries include a **HalftoneName** key. In general, **GetHalftoneName** first looks in the current halftone dictionary for a **HalftoneName** key. If found, this key's value is returned. If not found, **GetHalftoneName** may analyze the current halftone and attempt to form a name or may simply return /none. This fall-back halftone name construction is device-dependent and undocumented. One can override this fall-back construction by replacing **GetHalftoneName**.

5.5 Synchronizing CRDs and ICC Profiles

International Color Consortium (ICC) profiles on the host and PostScript color rendering dictionaries in the printer can contain identical information for color transformations. To reduce printer memory requirements and PostScript file transmission times for color transformations, ICC profiles on the host and CRDs in the printer should be synchronized.

CRDs should be created with a **CreationDate** entry indicating the date and time of CRD creation or most recent modification. The **CreationDate** entry is optional. This date and time information should correspond to the date and time entry of any *companion* profiles. A companion profile embodies the same transformation, but in a different format — for example, profile versus CRD. Date and time information is available from the profile's header and the **calibrationDateTimeTag**. Even if no companion profile is constructed, date and time information should still be supplied in the CRD.

The optional CRD entry **CreationDate** is a PostScript string whose format closely follows that defined by the international standard Abstract Syntax Notation One (ASN.1), defined in CCITT X.208 or ISO/IEC 8824. This string is of the form:

```
(YYYYMMDDHHmmSSOHH'mm')
```

where:

| YYYY | Year |
|------|-----------------|
| ММ | Month (01-12) |
| DD | Day (01-31) |
| НН | Hour (00-23) |
| mm | Minutes (00-59) |
| SS | Seconds (00-59) |

| 0 | Relationship of local time to Greenwich Mean Time (GMT) (A plus sign $(+)$ indicates that local time is later than GMT, a minus sign $(-)$ indicates that local time is earlier than GMT, and Z indicates that local time is GMT.) |
|-----|--|
| HH | Absolute value of the offset from GMT in hours |
| mm' | Absolute value of the offset from GMT in minutes |

Fields after the year are optional. The default values for day and month are 1; all other numerical fields default to 0. If no GMT information is specified, the relationship of the specified time to GMT is considered to be unknown. Whether or not the time zone is known, the date should be specified based on local time.

Profiles should be extended with the optional ICC tag **crdlnfoTag**. The **crdlnfoTag** tag contains the PostScript-product name to which this profile corresponds and the names of the companion CRDs. (Note that a single profile can generate multiple CRDs.)

The format of **crdInfoTag** is given in Table 5.8.

 Table 5.8 Format of crdInfoTag

| Byte(s) | Content |
|--------------------------|--|
| 0-3 | 'crdi' (0x63726469) type descriptor |
| 4-7 | Reserved, must be set to 0 |
| 8-11 | PostScript-product name character count, including terminating null |
| 12- <i>m</i> -1 | PostScript-product name string in 7-bit ASCII |
| <i>m-m</i> +3 | Rendering intent 0, CRD name character count, including terminating null |
| <i>m</i> +4- <i>n</i> -1 | Rendering intent 0, CRD name string in 7-bit ASCII |
| <i>n-n</i> +3 | Rendering intent 1, CRD name character count, including terminating null |
| <i>n</i> +4- <i>p</i> -1 | Rendering intent 1, CRD name string in 7-bit ASCII |
| <i>p-p</i> +3 | Rendering intent 2, CRD name character count, including terminating null |
| <i>p</i> +4- <i>q</i> -1 | Rendering intent 2, CRD name string in 7-bit ASCII |

| <i>q-q</i> +3 | Rendering intent 3, CRD name character count, including terminating null |
|---------------|--|
| q+4- r | Rendering intent 3, CRD name string in 7-bit ASCII |

If no companion CRD is available for a given profile, then the character count entry is zero and there is no string.

CreationDate and **crdInfoTag** can be synchronized differently depending on whether bidirectional communications are available between the host and the printer and whether the CRD was supplied with the printer or was downloaded from a host in the field.

Bidirectional communication allows the printer to be queried to determine the availability of a given CRD and its associated **CreationDate**. In the absence of bidirectional communications, the list of printer-resident CRDs and their **CreationDate** entries is available through the printer's PPD and the host profile registry.

PPDs currently contain the names of the CRDs that ship with a printer. In the future, the PPD format will be extended to contain the **CreationDate** entry for each CRD. The registry should be updated whenever CRDs are downloaded. The existence and form of the registry may vary between platforms.

There are three cases to consider:

• *CRDs and ICC profiles are made together*. The driver (or application) determines whether it needs to construct and download a CRD for a given profile in the following way.

The driver optionally checks whether the profile corresponds to the printer by comparing the PostScript-product name field in the **crdInfoTag** with the printer's product name. The product name for the printer is obtained from the **product** operator or from the PPD. This comparison limits the selection of profiles to only those appropriate for the given printer.

Based on the desired rendering intent, the driver checks whether the printer has a CRD with the name specified in the **crdlnfoTag**. CRDs are located in the **ColorRendering** resource category. If there is a profile that corresponds to the printer product name, the driver compares the profile's date and time field to the CRD's **CreationDate** key. If the two match, it is not necessary to download the profile because the companion CRD already exists. If no CRD with the name specified in the **crdlnfoTag** is found, then CRDs are generated from ICC profiles, as described below.

- CRDs are generated from ICC profiles and then downloaded. A driver can download CRDs for a particular job, in which case there will be no companion CRDs for this synchronization for subsequent jobs. Alternatively, the driver can make the CRD persistent in the printer by generating a CreationDate entry, updating the registry, and updating the profile to have the correct crdInfoTag.
- *No profile exists for CRDs in the printer.* This situation occurs primarily with existing CRDs that have no companion profiles. Synchronize a companion profile with CRDs as follows:

Use the CRD **CreationDate** field, if available, for the date and time field of the profile.

Alternatively, update the CRD in the printer and registry using the **CreationDate** key corresponding to the date and time field of the new profile.

In either case, **crdInfoTag** must be filled in correctly. Note also that in this case the CRD updates may be volatile to power cycles of the printer. After such power cycles, the registry should be updated.

5.6 CID Font Format

The PostScript language has been extended to support CID-keyed composite fonts, **CIDFont** resources and **CMap** resources.

An instance of a **CIDFont** resource is a dictionary, often called a *CID font*. CID font dictionaries are a new base font Type. These dictionaries allow large collections of character outlines to be stored in one dictionary. The outlines are accessed by an integer *Character Identifier* (CID) rather than by a glyph name or character code.

An instance of a **CMap** resource is a dictionary often called a *CMap*. Encoding information is stored in CMap dictionaries. CMap dictionaries define the mapping from character codes to a font number and a character selector. A character selector is a CID, a character code or a glyph name. Single byte, multi-byte and mixed single and multi-byte encodings are supported.

An additional **FMapType** is now supported with composite fonts. This **FMapType** allows CMap dictionaries to be used to define the encoding and allows CID fonts to be used as base fonts.

For more information, refer to the document *Adobe CMap and CIDFont Files Specification*, dated 11 June 1993, Technical Note 5014, and *Adobe CID-Keyed Font PostScript Language Extensions*, which are both available through Developer Support.

5.6.1 CIDFont and CMap Resource Categories

A **CIDFont** resource instance is a dictionary especially well suited for representing a large set of glyph outlines. The glyph outlines may be defined as Type 1 **CharStrings**, PostScript **BuildGlyph** procedures, or TrueType glyph procedures. An integer character identifier (CID) is used to access glyph outlines in CID fonts. The mapping from CID to a glyph is defined by the registry and ordering information. Different language groups may have the glyphs in a different order. Several registries and glyph orders have been defined for public use.

A **CMap** resource instance is a dictionary that defines mappings from character codes (single or multiple byte) to CIDs or other character selectors and a font number. The CMap is used in conjunction with one or more CID fonts or base fonts. The CIDs it produces can select glyphs from a **CIDFont**; the other selectors (codes or names) can select glyphs from an ordinary base font. The font number selects a font from the **FDepVector** array in a composite font.

A composite font (**FontType** 0) with **FMapType** 9 combines a **CMap** dictionary with one or more CID font or base font dictionaries. The **CMap** entry in the composite font dictionary specifies the CMap, and the **FDepVector** array specifies the CID fonts or base font dictionaries to be used.

The resource operators **resourceforall**, **resourcestatus**, **findresource**, **defineresource**, and **undefineresource** can be used to list, acquire status, find, define, and undefine **CIDFont** or **CMap** resource instances. If the instance is automatically loaded from an external source, it is loaded into global VM. Otherwise it is built in the VM allocation mode active when the **CIDFont** or **CMap** instance is created.

CID font dictionaries can be used with **makefont**, **scalefont**, **selectfont**, **setfont** and **currentfont** operators. However when a CID font is the current font only **glyphshow** is allowed. **glyphshow** will now take as an argument an integer as well as a name object. When the current font is a CID font the integer will be used as the CID to find and show the glyph.

The show operators **show**, **ashow**, **widthshow**, **xshow**, **xyshow**, **stringwidth**, **cshow** and **kshow** are not supported when the current font is a CID font. Also **findfont** or

/Font findresource

cannot be used to load CID fonts into VM, nor will

/Font resourceforall

list CID fonts. The **CIDFont** resource category is independent of the **Font** resource category.

5.6.2 Extensions to Existing Operators

glyphshow name glyphshow int glyphshow -

If the current font is a CID font, then the argument must be an integer object. The integer is used as the CID to find and show the character in the CID font. A **typecheck** error is raised if the element on the stack is an integer and the current dictionary is not a CID font or the current dictionary is a CID font and the object on the stack is not an integer. An **invalidfont** error is raised if **glyphshow** is executed when the current dictionary is a composite font (Type 0).

Errors: invalidaccess, invalidfont, nocurrentpoint, stackunderflow, typecheck

| show ashow widthshow stringwidth stringwidth etc. | If the current for | |
|--|--------------------|--|
| | Errors: | Refer to the Postscript Language Reference |

Manual, Second Edition.

cshow proc string cshow -

To maintain compatibility with existing PostScript files, **cshow** has been modified for composite fonts that contain CID fonts as base fonts. When the base font is a CID font, the code put on the stack for execution of *proc* is the low order 8 bits of the character code from the *string*. The original code is stored in an internal variable. If the *proc* does not change the current font but executes a show operator, the glyph is selected by using the original character code and the root composite font as the current font. For example, if the input string to **cshow** is <2240>, the code on the stack when *proc* is executed would be 40 (hexadecimal). If *proc* put this value into a 1 byte string and did a show, the string <2240> would be used to look up and show the glyph from the root composite font. A **rangecheck** error would occur if *proc* tried to

show a string with a byte other than 40 (hexadecimal). A **rangecheck** error is raised if a show operator executed by *proc* uses a value other than the code on the stack when *proc* is invoked.

Errors: invalidaccess, invalidfont, nocurrentpoint, rangecheck, stackunderflow, typecheck

5.6.3 New Operator

composefont name cmap array composefont font

This operator generates a composite font made from the *cmap* and the fonts or CID fonts listed in the array. The array can contain names or the actual dictionaries. The *cmap* can either be a name or a **CMap** resource instance. The composite font that is created will have an **FMapType** entry set to 9 and a **CMap** entry set to the **CMap** resource instance. The **FDepVector** will be set to the array of fonts or CID fonts. The **Encoding** entry will be set to the identity mapping and will have the same number of elements as the FDepVector. The FontName of the composite font will be set to the name on the stack when **composefont** was executed. A /Font defineresource will be executed by compose font. This will associate the FontName with the font dictionary in the FontDirectory dictionary. This will overwrite any previous definition of a font with the same name. The **composefont** operator will always create a new font dictionary regardless whether one exists that is made from the same CMap and array of fonts. It is recommended that compose font be used to create a composite font and then use findfont to retrieve it from the **FontDirectory**. However, the contents of **FontDirectory** are subject to save and restore. Therefore compose font must be used within the **save restore** before the first use of **findfont**.

Errors: limitcheck, rangecheck, dictfull, invalidfont, stackunderflow, typecheck, invalidaccess

5.7 Additional CIE-Based Color Spaces

Whereas PostScript language versions 2015 and earlier supported only device-dependent CMYK colors, the PostScript language now supports calibrated CMYK colors as well. This new feature is an extension to the CIE-based color spaces described in section 4.8.3 of the *PostScript Language Reference Manual, Second Edition*.

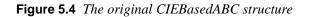
Two New Color Spaces: CIEBasedDEF and CIEBasedDEFG

Two new CIE-based names have been added for use with the **setcolorspace** operator. They are **CIEBasedDEFG** and **CIEBasedDEF**.

CIEBasedDEF and **CIEBasedDEFG** are 3- and 4-component color spaces which extend the Adobe CIE-based color spaces to include other additional color spaces, in particular calibrated CMYK color spaces. The additional color spaces supported as of PostScript language version 2016 include the following:

- CIE 1976 L*u*v and calibrated RGB from scanners, both of which are 3-component color spaces; and
- Calibrated CMYK, which is a 4-component color space.

CIEBasedDEFG and **CIEBasedDEF** are simple pre-extensions to the **CIEBasedABC** color space. The following figure (Figure 5.4) shows how the **CIEBasedABC** color space looked prior to the addition of the **CIEBasedDEF** and **CIEBasedDEFG** pre-extensions.



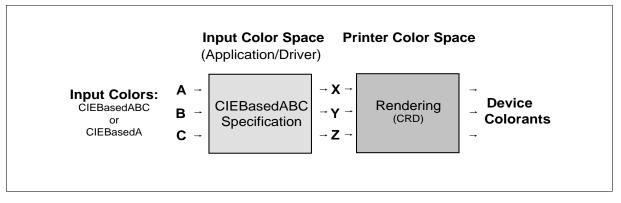


Figure 5.5 shows how the new pre-extension fits with the pre-existing **CIEBasedABC** color spaces.

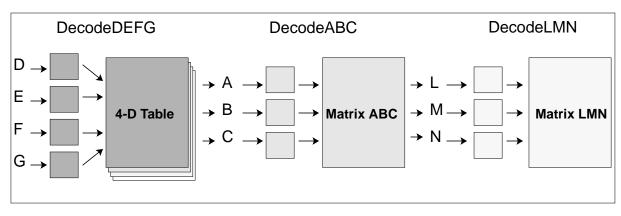


Figure 5.5 The new CIEBasedABC pre-extension

Figure 5.5 represents a 4-component color space transformation. A 3-component color space transformation would be structured identically except that a 3-input/3-output table would function where the 4-input/3-output (4-D) table appears in the diagram above and the procedure **DecodeDEF** would be applied instead of **DecodeDEFG**.

As Figure 5.5 shows, the components of the input colors (D, E, F, G) are first transformed component-wise in the color space pre-extension (**CIEBasedDEFG** specification). This transformation is performed by applying the PostScript language procedure **DecodeDEFG** and the values that procedure yields are used to look-up and interpolate in the multidimensional 4-D table. It is worth noting that 4-D table is mechanistically styled after the multidimensional table of the rendering table of the **colorrendering** dictionary (CRD). The processes generated by **DecodeDEFG** yield the (A, B, C) values. Afterwards, the (A, B, C) values are processed as **CIEBasedABC** values by the color space array (CSA) and passed to the CRD in the normal way as illustrated in Figure 5.4 above and as described in section 4.8.3 of the *PostScript Language Reference Manual, Second Edition*.

The dictionary for **CIEBasedDEFG** is defined as follows in Table 5.9. The dictionary for the **CIEBasedDEF** color space is the same as below except that the inputs are three components. That is, **RangeDEF** and **RangeHIJ** have six array values giving the ranges for three components; **DecodeDEF** is a three-values array; finally, the look-up table, **Table**, is a 3-input/3-output mapping table with corresponding adjustments in its parameters.

After execution of **setcolorspace**, the initial values of D, E, F, and G are 0, unless the range of valid values for a color component does not include 0, in which case the nearest valid value is substituted.

| Key | Туре | Semantics |
|------------|-------|---|
| RangeDEFG | array | (<i>Optional</i>) Array of eight numbers [D0 D1 E0 E1 F0 F1 G0 G1] that specify the range of valid values for the D, E, F and G components of the color space — that is, $D_0 \le D \le D_1$, $E_0 \le E \le E_1$, and so forth. The default value equals [0 1 0 1 0 1]. |
| DecodeDEFG | array | (<i>Optional</i>) Array of four PostScript language procedures [$DD DE DF DG$] that decode the D, E, F and G components of the color space into values H , I , J and K , respectively, that are more suitable for performing a table look-up. Default value is the array of identity procedures [{} {} {} {}. |
| RangeHIJK | array | (<i>Optional</i>) Array of eight numbers [H0 H1 I0 I1 J0 J1 K0 K1] that specify the range of the valid values for the H, I, J and K components of the color space. In other words, $H_0 \le H \le H_1$, $I_0 \le I \le I_1$, and so forth. Default value equals [0 1 0 1 0 1]. |
| Table | array | (<i>Required</i>) Array of the form $[N_{\rm H} N_{\rm I} N_{\rm J} N_{\rm K} table]$ which describes a four- dimensional look-up table that maps colors in the four-dimensional color space with coordinates <i>H</i> , <i>I</i> , <i>J</i> and <i>K</i> into a three-dimensional color space with coordinates <i>A</i> , <i>B</i> and <i>C</i> via table look-up and interpolation. The <i>ABC</i> -space subsequently maps into the CIE 1931 (XYZ)-space using the same process and guided by the same dictionary entries as in the CIEBasedABC color space. Those dictionary entries are in this dictionary. |
| | | The table contains $N_{\rm H} \times N_{\rm I} \times N_{\rm J} \times N_{\rm K}$ entries, each of which consists of 3 values making up an <i>ABC</i> color value. $N_{\rm H}$, $N_{\rm I}$, $N_{\rm J}$ and $N_{\rm K}$ must be integers greater than 1. The entry in the table at coordinates (h, i, j, k) , where $0 <= h < N_{\rm H}$, $0 <= i < N_{\rm I}$, and so forth, contains the color value in the <i>ABC</i> -space that corresponds to the value in the <i>HIJK</i> -space where: |
| | | $H = H_0 + h[(H_1 - H_0) / (N_H - 1)]$ $I = I_0 + i[(I_1 - I_0) / (N_I - 1)]$ $J = J_0 + j[(J_1 - J_0) / (N_J - 1)]$ $K = K_0 + k [(K_1 - K_0) / (N_K - 1)]$ |
| | | where H_0 , H_1 , I_0 and I_1 and so forth are given in the RangeHIJK entry. |
| | | The element <i>table</i> must be an array of $N_{\rm H}$ arrays. Each of those arrays must contain an array of $N_{\rm I}$ strings. Each of those strings must contain 3 x $N_{\rm J}$ x $N_{\rm K}$ characters. The <i>hth</i> array value of the mapping table contains an array whose <i>ith</i> value is the string for which the 3 characters starting at position 3 x (<i>j</i> x $N_{\rm I}$ + <i>k</i>) constitute the table entry location (<i>h</i> , <i>i</i> , <i>j</i> , <i>k</i>). These 3 characters are |

interpreted as color values in the ABC color space, each in the range 0 to 255.

 Table 5.9 Entries in a CIEBasedDEFG color space dictionary

Other entries entry-specific All of the entries required for a **CIEBasedABC** dictionary are also required entries in this type of dictionary. See the **CIEBasedABC** dictionary specification for their details. All of the entries specified as optional for a **CIEBaseABC** dictionary are also optional entries in this type of dictionary. Again, see the **CIEBasedABC** dictionary specification for their details.

5.8 Fax Environment Interface

The section 5.8.1 on page 201 describes changes to the administrative resources in the fax environment; section 5.8.2 on page 209 describes changes to the translations dictionaries in the **FaxDefaultProcs Procset**.

5.8.1 Administrative Resources

Operators have been defined to assist in overseeing the general operation of the fax printer. Job records and telephone connections can be checked with these operators. The operators are available as a Level 2 resource named **FaxAdminOps** in the category **ProcSet**. They may be reached by use of the Level 2 **findresource** operator:

/FaxAdminOps /ProcSet findresource begin

In this example, a dictionary containing the administrative fax operator definitions is placed on the operand stack. The **begin** that follows moves that dictionary to the dictionary stack so that the operators can be executed directly.

Job Records

The fax printer keeps logs on various aspects of all transmitted and received fax jobs. These records can be accessed by using the four operators described below.

deletejobsforall proc deletejobsforall bool

Selectively deletes entries from the logs.

jobsforall proc jobsforall -

Allows programmers to perform other functions besides reports.

reportjoblist proc reportjoblist bool

Prints one or more pages on the printer listing the log entries. This is similar to the activity report which may be generated automatically. For more information, see the %Fax% parameter **ActivityReport** in Table 3.41 on page 153. See also section 2.3.5.

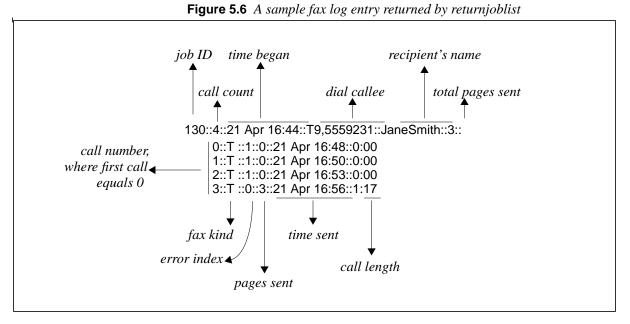
returnjoblist proc returnjoblist bool

Sends an ASCII string to the connected computer made up of individual log entries. The components of each log entry are separated by double colons (::).

Each of the above operators goes through the list of log entries. For each entry, a job dictionary is placed on the operand stack, and then the procedure proc is executed. proc is expected to consume the job dictionary from the operand stack. For **deletejobsforall**, the proc must leave a boolean on the stack indicating whether the log entry should be deleted—*true* means delete. For **reportjoblist** and **returnjoblist**, the proc must leave a boolean on the stack indicating whether the entry is to be included in the report—*true* means it is included. For **jobsforall** the proc should carry out whatever actions it desires and not push a return value on the stack.

Interpreting returnjoblist Output

The following figure illustrates how to interpret the output returned by the **returnjoblist** operator.



In the figure above, the information on the first line comes from the **job** dictionary. Each line that follows summarizes information from the **calls** dictionary.

 Table 5.10 Entries in a fax job dictionary

| Entry | Туре | Semantics |
|------------|--------------------|--|
| CallCount | integer | The value of CallCount indicates the number of calls involved in this transmission; it is also the number of entries in the Calls array. This value is always 1 for received faxes. |
| CalleeID | string | For received faxes, this is empty. For transmitted faxes, this is the string the called machine used to identify itself. This is the station ID which is usually the phone number or company name for the receiving machine. |
| Calls arra | ay of dictionaries | The dictionaries in the Calls array describe the individual calls of the possibly multiple call fax job. The contents of each dictionary in Calls are described in Table 5.11. |
| DialCallee | string | See the description of DialCallee in Table 2.6. |
| EmailDest | string | For sent faxes, this is the RecipientID string from the FaxOptions dictionary. For received faxes, this is the string supplied in Adobe Non-standard Facilities frame, if any. |
| ErrorArray | array of strings | This is an array of strings which describe status conditions. It is indexed by the ErrorIndex entries described in Table 5.11. |
| HostJobID | integer | For transmitted faxes, the value is the same as the one for HostJobID in the FaxOptions dictionary. For faxes received, it is always 0. |

| Jobid | integer | This entry is a unique identifier for this send or receive job. |
|------------------------------------|---------|--|
| ReceiverCapabilities dictionary | | For send jobs, this dictionary contains information about the receiver's abilities as learned during the transmission. For receive jobs, the dictionary is empty. The dictionary has eight entries for send jobs. For a detailed description of the entries in the ReceiverCapabilities dictionary, see Table 5.12. |
| RecipientLanguage | string | For transmitted faxes, the value is the same as was given for RecipientLanguage in the job's FaxOptions dictionary. If this was not specified then the value of the (%Fax%) parameter LocalLanguage (at the time the job was prepared) is given. For received faxes, this string is empty. |
| RecipientName | string | For transmitted faxes, the value of RecipientName is the same as was given in the job's FaxOptions dictionary. If RecipientName in the job's FaxOptions dictionary is <i>null</i> , a non- <i>null</i> value to store in the log is sought according to the scheme described under RecipientName in Table 2.6. For received faxes, this item is not present. |
| RecipientOrg | string | For transmitted faxes, the value of RecipientOrg is the same as was given in the job's FaxOptions dictionary. If RecipientOrg in the job's FaxOptions dictionary is <i>null</i> , a non- <i>null</i> value to store in the log is sought according to the scheme described under RecipientOrg in Table 2.6. For received faxes, this item is not present. |
| RecipientPhone | string | For transmitted faxes, the value of RecipientPhone is the same as was given in the job's FaxOptions dictionary. If RecipientPhone in the job's FaxOptions dictionary is <i>null</i> , a non- <i>null</i> value to store in the log is sought according to the scheme described under RecipientPhone in Table 2.6. |
| SenderName | string | For received faxes, this item is not present. For transmitted faxes, the value of SenderName is the same as was given in the job's FaxOptions dictionary. If SenderName in the job's FaxOptions dictionary is <i>null</i> , a non- <i>null</i> value to store in the log is sought according to the scheme described under SenderName in Table 2.6. |
| SenderOrg | string | For received faxes, this item is not present. For transmitted faxes, the value of SenderOrg is the same as was given in the job's FaxOptions dictionary. If SenderOrg in the job's FaxOptions dictionary is <i>null</i> , a non- <i>null</i> value to store in the log is sought according to the scheme described under SenderOrg in Table 2.6. |
| | | For received faxes, this item is not present. |

| SubAddress | string | For sent faxes, this is the RecipientID string from the FaxOptions dictionary. For received faxes, this is the string sent by the transmitter in the subaddress frame (if any) during the initial protocol negotiations. | | |
|----------------------|------------|---|--|--|
| TimeBegan array o | f integers | This parameter indicates the time when the job was submitted. | | |
| TotalPages | integer | This parameter indicates the sum of all pages imaged or received. | | |
| TotalPagesSent | integer | This parameter indicates the number of pages transmitted (not including cover sheets) or printed. | | |
| | | Table 5.11 details the entries in the Calls dictionary. | | |
| | | Table 5.11 Entries in a Calls dictionary | | |
| Entry | Туре | Semantics | | |
| CallLength | integer | This key designates the length of the call in seconds. | | |
| CoverPagesSent | integer | This key designates a count of the number of cover sheets transmitted in this call; for received faxes this is always 0. | | |
| ECMused | boolean | This key indicates whether the error correcting method was used during transmission. | | |
| ErrorIndex | integer | This key designates the final status for the call. This integer can be used as an index into ErrorArray . | | |
| FaxKind | integer | This key designates the type of fax transmitted or received. The fax type is determined by an integer code: | | |
| | | Group 3 raster transmission. PostScript language file transmission. Group 3 raster reception. PostScript language file reception. | | |
| Format | integer | This key shows what mode of compression was used on the Group 3 data. | | |
| | | 0MH compression.1MR compression.2MMR compression. | | |
| Pages | integer | This key designates the number of pages prepared for this call or received. Compare with the definition of PagesSent . | | |
| PagesSent | integer | This key designates the number of pages actually transmitted or printed. Compare with the definition of Pages . | | |
| Resolution | integer | This key indicates the resolution of the Group 3 data that was transmitted. | | |

| | | Used standard ITU Group 3 resolution. Used fine ITU Group 3 resolution. | |
|----------|-------------------|--|--|
| Speed | integer | This key indicates the transmission speed used during the call. Possible values are 2400, 4800, 7200 and 9600. | |
| TimeSent | array of integers | This key designates the time when the call started. Table 5.12 details the entries found in the ReceiverCapabilities dictionary of | |

Table 5.12 details the entries found in the **ReceiverCapabilities** dictionary of the fax job dictionary described in Table 5.10.

 Table 5.12 Entries in a ReceiverCapabilities dictionary

| Key | Туре | Semantics |
|-----------------|---------|---|
| UnlimitedLength | boolean | Can do unlimited length pages. |
| MRCapable | boolean | Understands modified read (MR) compression. |
| MMRCapable | boolean | Understands modified modified read (MMR) compression. |
| ECMCapable | boolean | Supports error correction mode (ECM). |
| PSFTCapable | boolean | Supports PostScript file transmission. |

tryphone

The **tryphone** operator allows diagnosis of the attachment to the telephone system. The operator takes two arguments and returns a string:

tryphone string int tryphone string

The *string* object is the telephone number to be dialed in the test. The telephone number must be in the same format as described under **DialCallee** in Table 2.6. The input integer *int* is a code indicating the kind of test to be performed. If *int* is 0, **tryphone** will wait until a dial tone is detected after dialing the string. If *int* is 1, **tryphone** will wait until it receives a handshake from the remote fax machine. The returned *string* indicates the results of the test. If *string* is (Heard fax machine), then the handshake with the remote fax machine was successful (and the phone connection was dropped politely with no data transmission). Other *string* values indicate the results of the test. The strings that may be returned are listed below.

(Heard fax machine.) (Heard dial tone.) (No dial tone.) The **tryphone** operator will raise a PostScript language **ioerror** if fax transmission is not enabled (see **ServiceEnable** in Table 3.41 on page 153) or if the fax hardware is not properly installed.

Job Queues

Two operators in the **FaxAdminOps ProcSet** instance may be used to examine the status of incoming and outgoing faxes which are currently in process or have recently finished being sent or received. They are as follows.

transmitjobsforall proc transmitjobsforall -

This operator goes through all transmit jobs that the fax printer is aware of. For each job it composes a dictionary describing the state of that job, pushes the dictionary on the stack and calls the *proc*. The *proc* is free to do whatever it wishes, but must end up removing the dictionary from the stack. In the group of jobs that the operator enumerates will be

- all finished transmit jobs which still have records in the non-volatile log storage;
- jobs waiting to be transmitted because they have asked for delayed transmission, are waiting to retry, or simply have not had their turn yet on the phone;
- the job currently using the modem if it is a transmit job.

Refer to Table 5.13 for details on the dictionary created by **transmitjobsforall**.

receivejobsforall proc receivejobsforall

This operator goes through all received jobs that the fax printer is aware of. For each job it composes a dictionary describing the state of that job, pushes the dictionary on the stack and calls the proc. The proc is free to do whatever it wishes, but must end up removing the dictionary from the stack. In the group of jobs that the operator enumerates will be

- all finished receive jobs which still have records in the non-volatile log storage;
- jobs waiting to be printed;
- the job currently using the modem if it is a receive job.

Refer to Table 5.14 for details on the dictionary created by **receivejobsforall**.

Dictionaries are generated by the two **FaxAdminOps ProcSet** operators **receivejobsforall** and **transmitjobsforall**. The following two tables detail those dictionaries.

| Table 5.13 | Dictionary | generated by | transmitjobsforall |
|------------|------------|--------------|--------------------|
| | | | |

| Key | Туре | Semantics | | |
|---------------|----------------|--|--|--|
| HostJobID | integer | From job's FaxOptions options dictionary. | | |
| Status | integer | The following integers map to these meanings: | | |
| | | Finished successfully. Finished with error. Waiting to send. | | |
| | | 2 Waiting to send. 3 Currently sending. | | |
| DialCallee | string | The dial string used to dial out. | | |
| Duration | integer | Total number of seconds on the phone spent by this job so far. | | |
| ErrorIndex | integer | Summary error code; index into ErrorArray. | | |
| ErrorArray ar | ray of strings | Array of strings describing status conditions. | | |
| Kind | integer | 0 for raster fax, 1 for PostScript language file transmission jobs (i.e., sending the PostScript language file). | | |
| Pages | integer | Number of pages (excluding covers) sent if raster and job is finished or number prepared if job is not finished; 1 for PostScript file transmission jobs. | | |
| ReceiverPSCa | pable | | | |
| | boolean | The value here is <i>true</i> if during the initial handshake, the receiving machine said that it was capable of receiving PostScript transmissions (whether or not that was what was being attempted at the time). | | |
| RetriesTried | integer | Number of unsuccessful calls; meaningful only for waiting or sending jobs. | | |
| RetriesLeft | integer | Number of retries left for this job; meaningful only for waiting or sending jobs. | | |
| Time arr | ay of integers | This array has the same format and range of values as the MailingTime array. For finished jobs (Status 0 or 1) this is the time when the (last) call started. For jobs waiting to be sent, this is when the job is scheduled to be sent; this also covers retries. For jobs that are currently being sent this is the current time. | | |

Table 5.14 details the dictionary generated by **receivejobsforall**.

| Key | Туре | Semantics | |
|------------|-------------------|---|--|
| Status | integer | The following integers map to these meanings: | |
| | | 0 Finished successfully. | |
| | | 1 Finished with error. | |
| | | 2 Waiting to be printed. | |
| | | 3 Currently receiving. | |
| CallerID | string | Station ID of caller. | |
| Duration | integer | Total number of seconds on the phone spent by this job so far. | |
| ErrorIndex | integer | Summary error code; index into ErrorArray. | |
| ErrorArray | array of strings | Array of strings describing status conditions | |
| Kind | integer | 0 for raster fax, 1 for PostScript language file transmission jobs. | |
| Pages | integer | Number of pages received if raster, 1 if PostScript file transmission jobs. | |
| Recipient | string or null | Subaddress field or other in-bound routing information. | |
| Time | array of integers | Time the call started. | |

 Table 5.14 Dictionary generated by receivejobsforall

5.8.2 Translations Dictionaries in the FaxDefaultProcs ProcSet

As noted earlier (see section 2.2.5), a writeable **ProcSet** instance called **FaxDefaultProcs** contains the default procedures for cover sheets, transmission reports, page captions and activity reports. These procedures all generate their text by looking in a language specific dictionary of messages. The dictionary to use is selected by the procedure from a dictionary of such dictionaries based on a language key. This dictionary of translation dictionaries is contained in the **FaxDefaultProcs ProcSet** instance and can therefore be overwritten. Thus, the text of existing messages can be changed, and entirely new languages can be added. Six translation dictionaries are present initially—those for English, German, French, Spanish, Italian and Dutch. The fonts used with a particular language are determined by entries in that language's translation dictionary, and are therefore also changeable.

The dictionary of translation dictionaries located in the **FaxDefaultProcs ProcSet** instance is called **TranslationDicts**:

```
/TranslationDicts <<
  /languageName1 translationDict1
  /languageName2 translationDict2
  ...
  /languageNameN translationDictN
  >> bind def
```

Each dictionary in **TranslationDicts** contains the same set of keys. These are described below in Table 5.15.

Many of the keys are strings. Some of the strings are used to generate messages containing variable information such as the number of pages or number of phone calls. The characters %1 (and sometimes also %2 and %3) are used to indicate the points at which the variable data will be inserted. For example, the translation dictionary entry

(We sent %1 pages.)

can be used to generate messages on a report such as

We sent 15 pages.

Similarly,

(It took %1 calls, lasting a total of %2 seconds.)

could give rise to

It took 3 calls, lasting a total of 341 seconds.

Other keys in the dictionary are procedures that return a font on the stack. These procedures are called by the default report procedures to obtain the correct fonts for various uses—page titles, column heading, variable data, and so on. The report procedures scale the returned fonts to the sizes needed. The fonts returned are assumed to use the encoding vector identified by the **Encoding** resource category instance **IOSLatin1Encoding**.

 Table 5.15 Entries in a dictionary contained in TranslationDicts

| Key | Туре | Default value in the English dictionary | | |
|-------------------------------------|--------|---|--|--|
| Items used on more than one report: | | | | |
| ToLabel | string | (To:). | | |
| FromLabel | string | (From:). | | |
| PagesLabel | string | (Pages). | | |
| FaxNumberLabel | string | (Fax Number). | | |

| PageLabel | string | (Page). |
|------------------------|---------|---|
| NameLabel | string | (Name). |
| ExcludingCovers | string | (%1, excluding cover sheets.). |
| Items used by the cov | er page | procedure: |
| CoverSheetTitle | string | (Facsimile Cover Sheet). |
| BackCoverTitle | string | (Facsimile Back Cover). |
| FollowingPages | string | (Please forward the following pages to:). |
| PrecedingPages | string | (Please forward the preceding pages to:). |
| RecipientLabel | string | (Recipient). |
| OrganizationLabel | string | (Organization). |
| PhoneNumberLabel | string | (Phone Number). |
| MailStopLabel | string | (Mail Stop). |
| SenderLabel | string | (Sender). |
| DateLabel | string | (Date). |
| SubjectLabel | string | (Subject). |
| NoteLabel | string | (Note). |
| WhomIt | string | (Whom it may concern). |
| Unspecified | string | (Unspecified). |
| PSTransDesc | string | (PostScript language Transmission). |
| UnknownDueTo | string | (PostScript language Transmission). |
| Items use by the confi | rmation | report procedure: |
| TransRepHeader | string | (Transmission Status Report). |
| Successful | string | (The following transmission completed successfully.). |
| NotSuccessful | string | (The following transmission was not successful.). |

LocationLabel string (Location:).

| CallerIDLabel | string | (Caller ID:). |
|-----------------------|------------|---|
| CalleeIDLabel | string | (Callee ID:). |
| PrinterNameLabel | string | (Printer name:). |
| PagesUnknownPS | string | (PostScript language transmission.). |
| MailedLabel | string | (Mailed:). |
| StatusLabel | string | (Status:). |
| DurationLabel | string | (Duration:). |
| SingleCallOneMinAr | | (1 minute and %1 seconds.). |
| SingleCallMinsAndC | | (%1 minutes and 1 second.). |
| SingleCallOneMinAr | | |
| SingleCallMinsAndS | ecs | (1 minute and 1 second.).(%1 minutes and %2 seconds.). |
| SingleCallSecondsC | - | (%1 seconds.). |
| MultiCallOneMinAnd | | (1 minute and %1 seconds in %3 calls.). |
| MultiCallMinsAndOn | | (%1 minutes and 1 second in %3 calls.). |
| MultiCallOneMinAnd | | (1 minute and 1 second in %3 calls.). |
| MultiCallMinsAndSe | | (%1 minutes and %2 seconds in %3 calls.). |
| MultiCallSecondsOn | - | (%1 seconds in %3 calls.). |
| Items used by the act | ivity repo | ort procedure: |
| ActRepHeader | string | (FAX ACTIVITY REPORT). |
| StartTimeLabel | string | (Start Time). |

| ActivityLabel | string | (Activity). |
|------------------------|----------|---|
| CallDurationLabel | string | (Call Duration). |
| PhoneNumberLabel | string | (Phone Number). |
| PagesSentOrPrinted | Label | |
| | string | (Pages Sent or Printed). |
| ExplActCodes | string | (Explanation of Activity codes:). |
| TransGroup3 | string | (Transmit group 3). |
| TransPS | string | (Transmit PostScript). |
| ReceiveGroup3 | string | (Receive group 3). |
| ReceivePS | string | (Receive PostScript). |
| FaxKindAbbrev | array | [(T)(TPS)(R)(RPS)]. |
| Items used to describe | e groups | of pages: |
| ExcludingCover | string | (%1, excluding cover sheet.). |
| ThisFinalGroup | string | (%1 this final group, %2 entire document.). |
| ThisGroupExcluding | Covers | |
| | string | (%1 this group, excluding cover sheet(s).). |
| SeeTrailers | string | (See trailer sheet(s) to follow.). |
| AlreadySent | string | (%1 already sent, trailer sheet(s) to follow.). |
| NoPagesSent | string | (Fax - No pages sent to destination.). |
| Error messages: | | |
| ErrInRecvPS | string | (Error in received PS code - job aborted). |
| OutOfMemForRecv | string | (Out of memory for receive - page incomplete). |
| ErrInCovSheetProc | string | (Error in Cover Sheet Procedure). |
| ErrInPageCapProc | string | (Error in Page Caption Procedure). |
| ErrInConfirmProc | string | (Error in Confirmation Procedure). |

| faxerrarray | array | |
|-------------|-------|---|
| | | [|
| | | (No problem.) |
| | | (Callee didn't respond.) |
| | | (High-speed data transmission failed.) |
| | | (Transmission error, disconnected.) |
| | | (Possible success, but imperfect confirmation. |
| | | (Callee rejected PostScript language transmission.) |
| | | (Error in PostScript language file.) |
| | | (No dial tone.) |
| | | (Internal PS fax error.) |
| | | (Callee wasn't a PostScript language server.) |
| | | (There were no pages to send.) |
| | | (Storage to hold incoming data was exhausted.) |
| | | (Storage to assemble PostScript language transmission exhausted.) |
| | | (PS transmission rejected; Error during revert.) |
| | | (Callee number busy) |
| | | (Callee number blacklisted) |
| | |]. |

Items used to generate dates:

| smonths ar | ray | [(Jan)(Feb)(Mar)(Apr)(May)(Jun)(Jul)(Aug)(Sep)(Oct)(Nov)(Dec)]. |
|------------------------------|------|---|
| sweekdays ar | ray | [(Sun)(Mon)(Tue)(Wed)(Thu)(Fri)(Sat)(Sun)]. |
| InvalidTime str | ring | (< <invalid time="">>).</invalid> |
| Procedures returning fonts: | | |
| ActRepTitleFont procedure | | Procedure returning Helvetica with ISOLatin1Encoding. |
| ActRepHeadingsFont procedure | | Procedure returning Helvetica with ISOLatin1Encoding. |
| ActReportDataFont procedure | | Procedure returning Courier with ISOLatin1Encoding. |
| ConfRepTitleFont procedure | | Procedure returning Times-Bold with ISOLatin1Encoding. |
| ConfRepLabelFont procedure | | Procedure returning Times-Bold with ISOLatin1Encoding. |
| ConfRepDataFont procedure | | Procedure returning Times-Roman with ISOLatin1Encoding. |
| ConfRepSummary procedure | | Procedure returning Times-Italic with ISOLatin1Encoding. |

| CaptionFont | procedure | Procedure returning Courier with ISOLatin1Encoding. |
|----------------|-----------|---|
| CoverLabelFont | | |
| | procedure | Procedure returning Helvetica-Bold with ISOLatin1Encoding. |
| CoverDataFont | procedure | Procedure returning Bookman-Light with ISOLatin1Encoding . |

CHAPTER 6

Compatibility

The PostScript language has undergone several significant extensions. It is designed to be a universal standard for device-independent page descriptions, but each PostScript language implementation supports features and capabilities particular to that implementation. Appendix D, "Compatibility Strategies," in the *PostScript Language Reference Manual, Second Edition*, presents guidelines for taking advantage of language extensions while maintaining compatibility with all PostScript interpreters.

Level 1 implementations provide a collection of device control and system parameter configuration operators and procedures, most of which are defined in the dictionary **statusdict**. The contents of **statusdict** are productdependent, although an attempt has been made to maintain a consistent specification for common features. It is the dictionary for product-specific operators and other definitions.

Device control and configuration of system parameters in PostScript language Level 2 is accomplished in a standard way in the language through the device setup and interpreter parameter operators. However, for compatibility with existing Level 1 PostScript language driver software, which might depend on **statusdict** operators and keys that were often present in Level 1 PostScript products, a collection of **statusdict** operators and keys is included in each Level 2 PostScript language implementation.

Almost all of these functions are implemented as PostScript language procedures that call appropriate Level 2 operators such as **setpagedevice**.

Adobe recommends that you do not use the **statusdict** operators and keys in Level 2 PostScript language drivers because the presence or absence of the operators and keys is product-dependent. Instead, the appropriate Level 2 standard operators should be used.

6.1 Compatibility Operators

The following is a list of the compatibility operators described in this chapter. The compatibility operators are grouped by dictionary. In the following list, as well as in the tables in this chapter, these symbols are used:

⁺ means that this compatibility operator is typically present in all releases up to and including the 2015 PostScript language implementations.

[‡] means that this compatibility operator is typically present in all releases up to and including the 2015 PostScript language implementations. However, in the absence of the associated feature, it performs no function aside from its documented effect on the operand stack.

^ø means that this compatibility operator is typically present in all releases up to and including the 2015 PostScript imagesetter implementations.

[§] means that this compatibility operator requires execution in a system administrator job.

[¶] means that this compatibility operator can affect page device parameters.

Operators without a symbol are associated with a particular feature and are defined only if the feature is present in the product.

In statusdict:

| a3tray [¶] | a4tray [¶] | accuratescreens ^ø |
|------------------------------|---------------------------------|-----------------------------------|
| - | b5tray ¹ | buildtime [†] |
| appletalktype | • | |
| byteorder [†] | checkpassword [†] | checkscreen ^ø |
| defaulttimeouts [‡] | diskonline | diskstatus |
| doprinterrors | dostartpage | dosysstart |
| duplexmode | emulate | firstside |
| hardwareiomode [‡] | initializedisk [§] | jobname [†] |
| jobtimeout [†] | ledgertray [¶] | legaltray [¶] |
| lettertray ^{†¶} | manualfeed | manualfeedtimeout |
| margins [‡] | mirrorprint | newsheet |
| pagecount [‡] | pagemarginø | pageparamsø |
| pagestackorder | printername [†] | processcolors |
| product [†] | ramsize | realformat [†] |
| resolution | revision [†] | sccbatch |
| sccinteractive [‡] | setaccuratescreensø | setdefaulttimeouts ^{†§¶} |
| setdoprinterrors§ | setdostartpage § | setdosysstart [§] |
| setduplexmode [¶] | sethardwareiomode ^{1§} | setjobtimeout [‡] |
| setmargins ^द | setmirrorprint [¶] | setpage ^ø ¶ |
| setpagemargin ^ø ¶ | setpageparams ^ø ¶ | setpagestackorder §¶ |
| setprintername ^{1§} | setresolution [®] | setsccbatch [§] |
| setsccinteractive | setsoftwareiomode | settumble [¶] |
| setuserdiskpercent§ | softwareiomode [‡] | tumble |
| userdiskpercent | waittimeout [‡] | 11x17tray [¶] |

In userdict: a3¶ a4¶ a4small[¶] b5¶ ledger[¶] legal^{‡¶} letter^{‡¶} lettersmall[¶] note 11x17[¶] In systemdict: devdismount^{†§} devformat^{†§} devforall[†] devmount^{†§} devstatus[†]

6.2 Compatibility Operator Descriptions

This section describes the Level 1 compatibility objects present in Level 2 PostScript interpreters. The majority of these Level 1 objects are operators in **statusdict**. Other dictionaries may also contain compatibility objects (for example, **letter** in **userdict**). Compatibility objects need not always be operators (for example, the **waittimeout** integer in **statusdict**).

There is a Level 2 method of performing most Level 1 compatibility operations. For the following compatibility operators, there is currently no PostScript language Level 2 equivalent:

| checkpassword [†] | checkscreen ^ø | devforall [†] |
|-----------------------------|---------------------------|------------------------|
| emulate | firstside | newsheet |
| sccinteractive [‡] | setpapertray [¶] | setsccinteractive |
| setuserdiskpercent§ | userdiskpercent | |

The remaining compatibility objects are described below in terms of Level 2 operations. This not only provides the most accurate description of the compatibility operation but also indicates the correct Level 2 method of carrying out the operation.

Because many of the compatibility operations originally dealt with productspecific behavior, the semantics of some operations in Level 1 varied from one product to another. Defining compatibility operations in terms of product-independent Level 2 operations corrects this problem at the cost of sometimes providing an imperfect emulation of the Level 1 operation.

Some Level 1 operations are no longer relevant for PostScript language Level 2 programs. In these cases, the compatibility operations may be implemented as no-ops that allow the PostScript language Level 1 program containing them to continue without generating errors. An example of such an operator is **setsccinteractive**.

6.2.1 Error Behavior

In general, the behavior for error conditions is different between the Level 1 compatibility operation and the corresponding Level 2 method. This is to provide error behavior that is as similar to Level 1 error behavior as possible. As an example, a Level 1 paper tray operation such as **lettertray** may generate a **rangecheck** while the corresponding Level 2 operation will generate a **configurationerror** or will perform other actions under the control of **Policies** in the page device dictionary.

6.2.2 Using a Password to Change Persistent Values

In Level 1, many of the operations that changed persistent values could only be executed from jobs that had "exited the server" (this action required a password). If such an operation was executed without exiting the server an **invalidaccess** error resulted.

In Level 2, the notion of exiting the server has been replaced by the concept of an unencapsulated job (see section 3.7.7 of the *PostScript Language Reference Manual, Second Edition*). An unencapsulated job is entered by executing the Level 2 operator, **startjob**, or the Level 1 operator, **exitserver**. These operators require a password to be presented. The password must be equal to the value of either the **StartJobPassword** or the **SystemParamsPassword** system parameter. If the password is equal to the value of **StartJobPassword**, an ordinary unencapsulated job is started (see section 3.7.7 of the *PostScript Language Reference Manual, Second Edition*). If the password is equal to the value of **SystemParamsPassword**, a system administrator job is started. (If the **SystemParamsPassword** is a zero-length string or has never been set, every unencapsulated job is a system administrator job.)

Many compatibility operators change system or device parameters. Such operators use the Level 2 **setsystemparams** or **setdevparams** operators to emulate the Level 1 functionality. Those operators ordinarily require a **Password** parameter to be presented on each execution. This requirement is relaxed during a system administrator job, but not during an ordinary unencapsulated job. Since the compatibility operators do not present a password, this means they can be successfully executed only during a system administrator job. Executing them during an ordinary unencapsulated job (or any encapsulated job) will cause an **invalidaccess** error.

Compatibility operators that affect page device parameters save their persistent values only if they are executed from an unencapsulated job. In encapsulated jobs the values set by these compatibility operators will obey the normal save-restore rules and are not saved to persistent storage.

| Note | The compatibility objects are present in Level 2 printers for compatibility |
|------|---|
| | purposes only, and their use in PostScript language Level 2 programs is |
| | strongly discouraged. |

statusdict Compatibility Operators

- a3tray[¶] See section 6.2.5, "Paper Tray Operations."
- **a4tray**[¶] See section 6.2.5, "Paper Tray Operations."
- accuratescreens^ø See section 6.2.8, "Imagesetter Compatibility Operators Found in Statusdict."

appletalktype – appletalktype string

Returns a string with the same value as the **LocalTalkType** device parameter in the %LocalTalk% parameter set and the **EtherTalkType** parameter in the %EtherTalk% parameter set. Redefining **appletalktype** will cause the **LocalTalkType** parameter to change as well as the **EtherTalkType** parameter. Similarly, changes to the **EtherTalkType** or the **LocalTalkType** parameter will change the string returned by the **appletalktype** operator.

The compatibility operator **appletalktype** is present only if either the %LocalTalk% or %EtherTalk% device name is present.

Errors: stackoverflow

- **b5tray**[¶] See section 6.2.5, "Paper Tray Operations."
- buildtime[†] buildtime int

Returns an integer with the same value as the system parameter **BuildTime**.

Errors: stackoverflow

byteorder[†] – byteorder bool

Returns a boolean with the same value as the system parameter ByteOrder.

Errors: stackoverflow

checkpassword[†] int checkpassword bool string checkpassword bool

Checks whether *string* or *int* (*int* is converted to a string) is a valid password for either **SystemParamsPassword** or **StartJobPassword**. If valid, *true* is returned, otherwise *false* is returned. If either password is not set, then *true* will be returned. A returned value of *true* indicates that *string* or *int* is a valid argument to **startjob** and **exitserver**. There is no PostScript language Level 2 equivalent for **checkpassword**.

Errors: stackunderflow, typecheck

checkscreen^Ø See section 6.2.8, "Imagesetter Compatibility Operators Found in Statusdict."

defaulttimeouts [‡] – defaulttimeouts job manualfeed wait

Returns the values of the system parameters **JobTimeout** and **WaitTimeout** and the page device parameter **ManualFeedTimeout** for *job*, *wait* and *manualfeed*, respectively. **defaulttimeouts** always returns three values, even if the corresponding system parameters are not present (zeros are returned in this case).

Errors: stackoverflow

diskonline - diskonline bool

Returns *true* if and only if a writeable disk device is mounted. This is determined by searching all device parameter sets named %disk*%, where * represents zero or more additional characters in the name. If the **Writeable** parameter is *true* for any of the sets searched, *bool* is set to *true*; otherwise, it is set to *false*. Note that a disk parameter set with **Writeable** *true* need not have an initialized file system.

Errors: stackoverflow

diskstatus - diskstatus free total

Returns the number of disk pages (a page is 1024 characters) free and the total number of pages available on all writeable disk devices. This is determined by searching all device parameter sets named %disk*% that have a **Writeable** parameter set to *true*. The * represents zero or more

additional characters in the name. *free* is the sum of the **Free** parameters from all such parameter sets, and *total* is the sum of the **LogicalSize** parameters from all such parameter sets.

Errors: stackoverflow

doprinterrors - doprinterrors bool

Returns the value of the system parameter DoPrintErrors.

The system parameter *DoPrintErrors* must be present for the operator **doprinterrors** to be present.

Errors: stackoverflow

dostartpage – dostartpage bool

Returns the value of the system parameter **DoStartPage**.

The system parameter **DoStartPage** must be present for the compatibility operator **dostartpage** to be present.

Errors: stackoverflow

dosysstart - dosysstart bool

Returns *false* if and only if the value of the system parameter **StartupMode** is 0.

The system parameter **StartupMode** must be present for the compatibility operator **dosysstart** to be present.

Errors: stackoverflow

duplexmode See section 6.2.6, "Page Duplex Compatibility Operators."

emulate input-stream emulation-name emulate – or input-stream params-dict emulation-name emulate –

Causes the PostScript interpreter to yield control, and the emulator named by emulation-name to start processing. The **emulate** operator is present in **statusdict** and only in products that have one or more emulators coresident with the PostScript interpreter. The exact semantics of the emulators are product-dependent and may be different in different products even though the emulation name may be the same. The specifics of each product's emulators (if any) are documented in the product *Addendum*. In most coresident emulations, the command sequence ESC-DEL-0 can be used to make the emulator yield control back to the PostScript interpreter; however, the PostScript language context will generally have been lost.

The allowed values of *emulation-name* may be found in the implicit resource category **Emulator**. An illegal *emulation-name* will cause a **rangecheck** error.

A *params-dict* argument is optional. If the named emulator does not need parameters and a *params-dict* is provided, the dictionary will be ignored. If the named emulator requires parameters and no *params-dict* is provided, then product-dependent defaults will be used if possible. Currently, no emulators require parameters.

The *input-stream* is a file object which becomes the input source for the emulator. The *input-stream* specified must be appropriate to the product-dependent emulator, as defined in the product *Addendum*. An illegal *inputstream* will cause an **invalidaccess** error.

Errors: invalidaccess, rangecheck, stackoverflow, stackunderflow

firstside See section 6.2.6, "Page Duplex Compatibility Operators."

hardwareiomode [‡] – hardwareiomode *int*

Returns an *int* which indicates the current communication channel whose corresponding device parameter set **Enabled** boolean is *true*. It will always return the channel indicated by **CurlnputDevice** if that channel is on and enabled and one of the ones listed below. Otherwise, the smallest such int is returned. If none in the list is on and enabled, 0 is returned. The interpretation of *int* is:

| 0 | %Serial% |
|---|-------------|
| 1 | %Parallel% |
| 2 | %LocalTalk% |
| 3 | %SerialB% |

The **Serial**, **Parallel**, **SerialB**, or **LocalTalk** device parameter set must be present for the compatibility operator **hardwareiomode** to be present.

Errors: stackoverflow

initializedisk § pages action initializedisk –

Initializes each writeable disk, setting the disk device parameters **LogicalSize** and **InitializeAction** to the value of *pages* and *action*+1, respectively.

Errors: invalidaccess, ioerror, rangecheck, stackunderflow, typecheck

jobname [†] – jobname string

A string with the same value as the user parameter **JobName**. Redefining either **jobname** or the user parameter **JobName** redefines the other to the same value.

The user parameter **JobName** must be present for the compatibility operator **jobname** to be present.

Errors: stackoverflow

jobtimeout[†] – jobtimeout *int*

Returns the value of the user parameter **JobTimeout**.

Errors: stackoverflow

ledgertray[¶] See section 6.2.5, "Paper Tray Operations."

legaltray[¶] See section 6.2.5, "Paper Tray Operations."

lettertray^{†¶} See section 6.2.5, "Paper Tray Operations."

manualfeed – manualfeed bool

A boolean that works in conjunction with the page device parameter **ManualFeed** to determine whether a page is fed manually. If either **manualfeed** or **ManualFeed** is *true* at the time of a **showpage** or **copypage**, then that page will be fed manually; otherwise, the page will not be fed manually.

The values of **ManualFeed** and **manualfeed** are determined independently. That is, setting the **manualfeed** boolean or setting the **pagedevice** parameter, **ManualFeed**, does not affect the value of the other.

The **manualfeed** key is present in **statusdict** if and only if the page device parameter **ManualFeed** is defined for the product. The initial value of **manualfeed** at power-on is *false*.

Errors: stackoverflow

manualfeedtimeout - manualfeedtimeout int

An integer that works in conjunction with the page device parameter **ManualFeedTimeout** to determine the **manualfeed** time-out for any given page. By default, **manualfeedtimeout** is not defined in **statusdict**, and in that case the value of the page device parameter **ManualFeedTimeout** is used to determine the time-out value. If a job has defined **manualfeedtimeout** to be an integer value in **statusdict**, then this value will be used instead of **ManualFeedTimeout** for the time-out value.

The values of **ManualFeedTimeout** and **manualfeedtimeout** are determined independently. That is, setting the **manualfeedtimeout** integer or setting the page device parameter **ManualFeedTimeout** does not affect the value of the other.

Errors: stackoverflow

margins[‡] – margins top left

Returns the *x* and *y* components of the page device parameter **Margins** as *left* and *top*, respectively.

Errors: stackoverflow

| mirrorprint | – mirrorprint b | oolean |
|--------------------------|-------------------|--|
| | Returns the value | ue of the page device parameter MirrorPrint . |
| | Errors: | None. |
| | | |
| newsheet | See section 6.2. | .6, "Page Duplex Compatibility Operators." |
| | | |
| pagecount [‡] | - pagecount in | ht |
| | Returns the value | ue of the system parameter PageCount . |
| | Errors: | stackoverflow |
| | | |
| pagemargin ^ø | See section 6.2. | 8, "Imagesetter Compatibility Operators Found in Statusdict." |
| | | |
| pageparams ^ø | See section 6.2. | 8, "Imagesetter Compatibility Operators Found in Statusdict." |
| | | |
| pagestackorder | – pagestackore | der bool |
| | • | ical complement of the page device OutputFaceUp boolean example, if OutputFaceUp is <i>true</i> , <i>bool</i> will be <i>false</i> . |
| | | e parameter OutputFaceUp must be present for the perator pagestackorder to be present. |
| | Errors: | stackoverflow |
| | LITOIS. | |
| printername [†] | string printerna | ime substring |
| | | e of the system parameter PrinterName in <i>string</i> and returns a signating the <i>substring</i> actually used. |
| | Errors: | rangecheck, stackunderflow, typecheck |

processcolors – processcolors int

Returns the number of device process color components in the current page device (1 for black, 3 for RGB or CMY, or 4 for CMYK). The **statusdict** compatibility operator **processcolors** is mandatory on products that can produce more than one color but is optional on monochrome products. Traditionally, this compatibility operator does not appear on monochrome printers. Its absence indicates a monochrome-only device (1 process color).

Errors: stackoverflow

product[†] – product string

A string in **statusdict** initialized to the value of the string **product** in **systemdict**.

Errors: stackoverflow

ramsize - ramsize int

Returns the number of bytes of RAM available to the product. Refer to the **RamSize** system parameter.

Errors: stackoverflow

realformat[†] – realformat string

A string with the same value as the system parameter **RealFormat**.

Errors: stackoverflow

resolution – resolution bitsperinch

Returns the first component of the **HWResolution** array for the current output device.

Errors: stackoverflow

revision[†] – revision *int*

An integer with the same value as the system parameter **Revision**.

| | Errors: | stackoverflow | |
|-----------------------------------|--|--|--|
| sccbatch | See section 6.2. | 3, "SCC Operations." | |
| sccinteractive ‡ | See section 6.2. | 3, "SCC Operations." | |
| setaccuratescreens [∅] | See section 6.2. | 8, "Imagesetter Compatibility Operators Found in Statusdict." | |
| setdefaulttimeouts ^{†§¶} | job manualfeed | wait setdefaulttimeouts – | |
| | WaitTimeout to ManualFeedTir | ity operator sets the system parameters JobTimeout and <i>o job</i> and <i>wait</i> , respectively, and sets the page device parameter meout to <i>manualfeed</i> . setdefaulttimeouts always takes three he corresponding system or page device parameters are not | |
| | Errors: | invalidaccess, rangecheck, stackunderflow, typecheck | |
| setdostartpage§ | bool setdostart | page – | |
| | value of bool. T | This compatibility operator sets the system parameter <i>DoStartPage</i> to the value of <i>bool</i> . The system parameter <i>DoStartPage</i> must be present for the compatibility operator setdostartpage to be present. | |
| | Errors: | invalidaccess, stackunderflow, typecheck | |
| setdoprinterrors§ | bool setdoprint | terrors – | |
| | This compatibility operator sets the system parameter DoStartPage to the value of <i>bool</i> . | | |
| | | ameter DoStartPage must be present for the compatibility startpage to be present. | |
| | Errors: | invalidaccess, stackunderflow, typecheck | |
| | | | |

setdosysstart[§] bool setdosysstart –

This compatibility operator sets the system parameter **StartupMode** according to the value of bool. **StartupMode** is set to 1 if *bool* is *true* and set to 0 if *bool* is *false*.

The system parameter **StartupMode** must be present for the compatibility operator **setdosysstart** to be present.

Errors: invalidaccess, stackunderflow, typecheck

sethardwareiomode^{‡§} int sethardwareiomode

Opens specified channel(s) for communications and closes all other channels. The variable *int* specifies which communication channel(s) should be opened by setting the **On** and **Enabled** device parameters to *true*. All other channels will be explicitly closed by setting the **On** and **Enabled** parameter to *false*. The interpretation of *int* is:

| Errors: | invalidaccess, rangecheck, stackunderflow, typecheck |
|---------|---|
| 3 | Open %Serial% and %SerialB%. Close all others. |
| | Open %EtherTalk% (if only %EtherTalk% exists). Close all others. |
| | Open %LocalTalk% (if only %LocalTalk% exists). Close all others. |
| 2 | Open %LocalTalk% and %EtherTalk% (if both exist). Close all others. |
| 1 | Open %Parallel%. Close all others. |
| 0 | Open %Serial% and %SerialB%. Close all others. |

setjobtimeout [‡] int setjobtimeout -

This compatibility operator sets the user parameter **JobTimeout** to the value of *int*.

The user parameter **JobTimeout** must be present for the compatibility operator **setjobtimeout** to be present.

Errors: stackunderflow, typecheck

| | setmargins ^द | top left setmargins – |
|--|-------------------------|-----------------------|
|--|-------------------------|-----------------------|

This compatibility operator sets the page device **Margins** parameter to [*left top*].

The page device parameter **Margins** must be present for the compatibility operator **setmargins** to be present.

Errors: invalidaccess, rangecheck, stackunderflow, typecheck

| , . | | |
|---------------------------------|---|---|
| setmirrorprint [¶] | boolean setmir | rorprint – |
| | Creates a new p | bage device with the parameter MirrorPrint set to boolean. |
| | Errors: | stackunderflow, typecheck |
| | | |
| setpage [∅] ¶ | See section 6.2 | .8, "Imagesetter Compatibility Operators Found in Statusdict." |
| setpagemargin ^ض | See section 6.2. | 8, "Imagesetter Compatibility Operators Found in Statusdict." |
| setpageparams ^{ø¶} | See section 6.2. | 8, "Imagesetter Compatibility Operators Found in Statusdict." |
| setpagestackorder ^{§¶} | bool setpagest | ackorder – |
| | This compatibility operator sets the page device OutputFaceUp parameter to the logical complement of <i>bool</i> . For example, if <i>bool</i> is <i>true</i> OutputFaceUp is set to <i>false</i> . | |
| | The page device parameter OutputFaceUp must be present for the compatibility operator setpagestackorder to be present. | |
| | Errors: | invalidaccess, stackunderflow, typecheck |
| | | |
| setprintername‡§ | string setprinte | ername – |
| | This compatibility value of <i>string</i> . | lity operator sets the system parameter PrinterName to the |

The system parameter **PrinterName** must be present for the compatibility operator **setprintername** to be present.

Errors: invalidaccess, limitcheck, stackunderflow, typecheck

setresolution¶ bitsperinch setresolution -Creates a new page device with the parameter HWResolution set to [bitsperinch bitsperinch]. Errors: rangecheck, stackunderflow, typecheck See section 6.2.3, "SCC Operations." sccbatch sccinteractive [‡] See section 6.2.3, "SCC Operations." setsoftwareiomode ^{‡§} int setsoftwareiomode -This compatibility operator sets the values of the Interpreter, and if appropriate, Protocol device parameters for the current communications device parameter set (as indicated by the system parameter CurInputDevice). The meaning of int is: int Interpreter value Protocol value

| 0 | /PostScript | /Normal |
|-----|--|-----------------------------------|
| 1 | /ProprinterXL | /Raw |
| 2 | /Diablo630 | /Raw |
| 3 | (Reserved.) | |
| 4 | /HP7475A | /Raw |
| 5 | /LaserJetIIP (If the LaserJet IIP e product.) | /Raw mulator is present in the |
| 5 | /LaserJetIII (If the LaserJet III er product.) | /Raw nulator is present in the |
| 100 | /PostScript | /Binary |

| Note | emulators insta | probably never have both the LaserJet IIP and LaserJet III lled. If a product does have both emulators installed, passing setsoftwareiomode will select only LaserJet IIP. | |
|-----------------------------|----------------------------------|---|--|
| | Errors: | invalidaccess, rangecheck, stackunderflow, typecheck | |
| settumble [¶] | See section 6.2. | 6, "Page Duplex Compatibility Operators." | |
| setuserdiskpercent § | <i>int</i> setuserdisk | percent – | |
| | Pops int off the | stack. This operator is essentially a no-operation instruction. | |
| | Errors: | invalidaccess, rangecheck, stackunderflow, typecheck | |
| softwareiomode [‡] | - softwareiom | ode int | |
| | mode for the cu | Returns <i>int</i> , which indicates (see setsoftwareiomode) the interpretation mode for the current communications device (as indicated by the system parameter CurInputDevice). | |
| Note | | er is not one of the values that can be set via ode, softwareiomode will return -1. | |
| | Errors: | stackoverflow | |
| tumble | See section 6.2. | 6, "Page Duplex Compatibility Operators." | |
| userdiskpercent | userdiskperc | ent int | |
| | Returns the valu | are 0. This operator is essentially a no-operation instruction. | |
| | Errors: | stackoverflow | |
| waittimeout [‡] | – waittimeout i | int | |
| | - | th the same value as the user parameter WaitTimeout . er waittimeout or the user parameter WaitTimeout redefines same value. | |

The user parameter **WaitTimeout** must be present for the compatibility operator **waittimeout** to be present.

Errors: stackoverflow

11x17tray[¶] See section 6.2.5, "Paper Tray Operations."

6.2.3 SCC Operations

The SCC (Serial Communications Controller) operators use a byte options argument (an integer parameter with values in the range 0 - 255) that holds an encoding of four SCC parameters: stop bits, data bits, flow control and parity. The byte is encoded as described in Table 6.1 through Table 6.4 (bit positions 7 - 0, with 7 the high bit and 0 the low bit):

Table 6.1 Stop bits

| Position 7 | Stop bits | |
|------------|-------------|--|
| 0 | 1 stop bit | |
| 1 | 2 stop bits | |

Table 6.2 Data bits

| Positions 6 and 5 | Data bits |
|-------------------|-----------|
| 0 | Standard |
| 1 | 7 bits |
| 2 | 8 bits |

Table 6.3 Flow control

| positions 4, 3 and 2 | Flow control | |
|----------------------|--------------|--|
| 0 | Xon/Xoff | |
| 1 | Dtr | |
| 2 | Etx/Ack | |

Table 6.4 Parity

| Positions 1 and 0 | Parity |
|-------------------|--------|
| 0 | Space |
| 1 | Odd |

| 2 | Even |
|---|------|
| 3 | Mark |

In Level 1, the data bits and parity interacted in a non-orthogonal manner to produce a table of possible choices for data and parity that included many common desired methods of sending data. The "standard" data bits setting was only present for backward compatibility purposes with earlier versions of the SCC operators. In particular, a standard data bit setting could always be achieved with either a 7- or 8-bit data setting. In Level 2, there are analogous entries as above for the %Serial% and %SerialB% device parameter sets.

The mapping between Level 1 stop bits and flow control and Level 2 %Serial% device parameters **StopBits** and **FlowControl**, respectively, is straightforward and obvious. It is not possible to provide such a one to one correspondence between the Level 1 notion of data bits and parity and the Level 2 %Serial% device parameters **DataBits** and **Parity**. Tables 6.5 and 6.6 show the conversion between Level 1 data bits and parity and Level 2 **DataBits** and **Parity**. Notice that in going from **DataBits** and **Parity** to data bits and parity, standard parity is never used.

Table 6.5 Options byte to device parameters conversion

| data bits & parity —> DataBits & Parity | | |
|---|---------------|--|
| standard space | 7 bits /space | |
| standard mark | 8 bits /none | |
| standard odd | 7 bits /odd | |
| standard even | 7 bits /even | |
| 7 bits space | 7 bits /space | |
| 7 bits mark | 7 bits /mark | |
| 7 bits odd | 7 bits /odd | |
| 7 bits even | 7 bits /even | |
| 8 bits space | 8 bits /none | |
| 8 bits mark | 8 bits /none | |
| 8 bits odd | 8 bits /odd | |
| 8 bits even | 8 bits /even | |

| DataBits & Parity —> data bits & parity | | |
|---|--------------|--|
| 7 bits /none | 7 bits mark | |
| 7 bits /space | 7 bits space | |
| 7 bits /mark | 7 bits mark | |
| 7 bits /odd | 7 bits odd | |
| 7 bits /even | 7 bits even | |
| 8 bits /none | 8 bits mark | |
| 8 bits /space | 8 bits space | |
| 8 bits /mark | 8 bits mark | |
| 8 bits /odd | 8 bits odd | |
| 8 bits /even | 8 bits even | |

 Table 6.6 Device parameters to options byte conversion

These tables are defined to provide the best compatibility with Level 1 behavior. In several cases, no correct choice is possible. For example, in Level 1 there was no support for 7 data bits with no parity (that is, the total number of data and parity bits is 7). The Level 2 setting of 7 bits /None is imperfectly mapped to 7 bits mark. Most serial hardware does not support 8-bit mark or space and for this reason these values are never generated in mapping from Level 1 to Level 2. In fact, in Level 1, 8 bits mark and space actually provided the equivalent of the Level 2 8 bits /None capability.

SCC Compatibility Operators

sccbatch channel sccbatch baud options

Returns the serial communications device parameter settings. The values are from either the %SerialB_NV% (if channel equals 9) or the %Serial_NV% (if channel equals 25) parameter set. The value of options is encoded as described above, and the values for data bits and parity are determined by Table 6.6. The values for baud, stop bits, and flow control are determined from the corresponding settings for the **Baud**, **StopBits** and **FlowControl** %Serial% device parameters, respectively.

Note If the FlowControl parameter is set to /DtrLow, sccbatch will return 1 in bit position 4, 3 and 2. If the FlowControl parameter is set to something other than /XonXoff, /Dtr, /DtrLow, or /EtxAck, sccbatch will return 0 in bit position 4, 3 and 2.

The %Serial_NV% or %SerialB_NV% device parameter set must be present for the compatibility operator **sccbatch** to be present.

Errors: rangecheck, stackoverflow, stackunderflow, typecheck

sccinteractive [‡] channel sccinteractive baud options

Pops the input argument off the stack and pushes 0 0 on the stack. This operator is essentially a no-operation instruction.

Errors: invalidaccess, rangecheck, stackoverflow, stackunderflow, typecheck

setsccbatch[§] channel baud options setsccbatch –

This compatibility operator sets the communications device parameters for serial communications. Either the %SerialB_NV% (if *channel* equals 9) or the %Serial_NV% (if *channel* equals 25) settings are affected. The following device parameters are affected by *baud* and *options*: **Baud**, **StopBits**, **DataBits**, **FlowControl**, **Parity**, and **CheckParity**. **Baud**, **StopBits**, and **FlowControl** are set according to the corresponding values for baud, stop bits and flow control in the *options* argument. **DataBits** and **Parity** are set based on Table 6.6 above. **CheckParity** is set according to the new **Parity** setting:

- *true* if the setting is /Odd or /Even.
- *false* if the setting is /Space or /Mark.
- Not changed if the setting is /None (parity checking is not done if **Parity** is /None independent of the setting of **CheckParity**).

The %Serial_NV% or %SerialB_NV% device parameter set must be present for the compatibility operator **setsccbatch** to be present.

Errors: invalidaccess, rangecheck, stackunderflow, typecheck

setsccinteractive^{‡§} channel baud options setsccinteractive –

Pops the three input arguments off the stack. This operator is essentially a no-operation instruction.

Errors: invalidaccess, rangecheck, stackunderflow, typecheck

6.2.4 Paper Size Operations

All the operators in this section are in **userdict**. Each operator executes **setpagedevice** to request a specific paper size. The only difference among these operations is the size of paper requested and the **ImagingBBox**. The **"*small"** operators specify a non-*null* **ImagingBBox** while other operators specify a *null* **ImagingBBox**. These operators use the specified size as indicated below as a page device **PageSize** parameter. In addition, all these operators set the **PageSize Policy** to 7, which guarantees that the imaging area established is the requested size regardless of the medium's actual size and turns off the normal PostScript language Level 2 media matching mechanism. (For a detailed description of **PageSize Policy** 7 see Table 2.2 on page 27.) The only error that is generated is a **limitcheck** caused by insufficient memory for the requested imaging area. In Table 6.7, default units (1/72 inch) are used as the units for the **PageSize** and **ImagingBBox**.

| Operator | PageSize | ImagingBBox | |
|--------------------------|-----------------------------|-------------------------------|--|
| letter ^{‡¶} | [612 792] | null | |
| lettersmall [¶] | [612 792] | [25 25 587 767] | |
| legal ‡¶ | [612 1008] null | | |
| ledger [¶] | [1224 792] | null | |
| 11x17 [¶] | [792 1224] | null | |
| a4 ¶ | [595 842] | null | |
| a3 ¶ | [842 1191] | null | |
| a4small [¶] | [595 842] | [25 25 570 817] | |
| b5 [¶] | [516 729] or [499 709] null | | |
| note [¶] | [width height] | [25 25 width-25 height-25] | |

 Table 6.7 Paper size compatibility operators (in userdict)

The **note** compatibility operator will be present only if the size [*width height*] is an element of the **PageSize** array in some instance of the **OutputDevice** resource category.

The **letter** and **lettersmall** compatibility operators will be present only if the size [612 792] is an element of the **PageSize** array in some instance of the **OutputDevice** resource category.

The **legal** compatibility operator will be present only if the size [612 1008] is an element of the **PageSize** array in some instance of the **OutputDevice** resource category. The **a4** and **a4small** compatibility operators will be present only if the size [595 842] is an element of the **PageSize** array in some instance of the **OutputDevice** resource category.

The **b5** compatibility operator will be present only if the size [516 729] or the size [499 709] is an element of the **PageSize** array in some instance of the **OutputDevice** resource category.

6.2.5 Paper Tray Operations

All of the operators in this section are in **statusdict**. Each operator executes **setpagedevice** to request a tray containing a specific paper size. The only difference among these operations is the size of paper requested. The **PageSize** requested is the same as for the corresponding page size operator discussed in the previous section and the **ImagingBBox** requested is always *null*. These operators use the specified size as indicated in Table 6.8 as a page device **PageSize** parameter.

All of these operators set the **PageSize Policy** to 0, which guarantees that a **configurationerror** is generated if a tray containing the requested paper size is not present. The implementation of the compatibility operators convert any such **configurationerror** to a **rangecheck** for compatibility with PostScript language Level 1 implementations. Also, a **limitcheck** error can occur because of insufficient memory for the requested imaging area.

| Operator | PageSize | ImagingBBox | |
|--------------------------|------------------------|-------------|--|
| lettertray ^{†¶} | [612 792] | null | |
| legaltray [¶] | [612 1008] | null | |
| ledgertray [¶] | [1224 792] | null | |
| a3tray [¶] | [842 1191] | null | |
| a4tray [¶] | [595 842] | null | |
| b5tray [¶] | [516 729] or [499 709] | null | |
| 11x17tray [®] | [792 1224] | null | |

 Table 6.8 Paper tray compatibility operators

The **lettertray** compatibility operator will be present only if the size [612 792] is an element of the **PageSize** array in some instance of the **OutputDevice** resource category.

The **legaltray** compatibility operator will be present only if the size [612 1008] is an element of the **PageSize** array in some instance of the **OutputDevice** resource category.

The **a4tray** compatibility operator will be present only if the size [595 842] is an element of the **PageSize** array in some instance of the **OutputDevice** resource category.

The **b5tray** compatibility operator will be present only if the size [516 729] or the size [499 709] is an element of the **PageSize** array in some instance of the **OutputDevice** resource category.

6.2.6 Page Duplex Compatibility Operators

All compatibility objects described below are defined in **statusdict** unless otherwise specified.

duplexmode – duplexmode bool

Returns the value of the page device parameter Duplex.

The page device parameter **Duplex** must be present for the compatibility operator **duplexmode** to be present.

Errors: stackoverflow

firstside - firstside bool

Returns *true* if the current page is a front side, *false* if the current page is a back side.

Note This compatibility operator is sometimes found on products that do not support duplex printing. On these products, firstside may be used to generate output that is intended to be copied using a duplex copier.

Errors: stackoverflow

newsheet - newsheet -

If **Duplex** is *true* and the current page is a back-side, causes this page to be printed as is (perhaps blank) and sets up a clean printing environment for the next page. Otherwise, executing **newsheet** has no effect.

The page device parameter **Duplex** must be present for the compatibility operator **newsheet** to be present.

Errors: None.

setduplexmode[¶] bool setduplexmode -

This compatibility operator sets the page device parameter **Duplex** to bool.

The page device parameter **Duplex** must be present for the compatibility operator **setduplexmode** to be present.

Errors: stackunderflow, typecheck

settumble[¶] bool settumble –

This compatibility operator sets the page device parameter **Tumble** to *bool*.

The page device parameter **Duplex** must be present for the compatibility operator **settumble** to be present.

Errors: stackunderflow, typecheck

tumble - tumble bool

Returns the value of the page device parameter **Tumble**.

The page device parameter **Duplex** must be present for the compatibility operator **tumble** to be present.

Errors: stackoverflow

6.2.7 Device Compatibility Operators

All device compatibility operators described below are defined in **systemdict**. The device operators aid in the management of any given file system.

devdismount †§ string devdismount –

This compatibility operator sets the device parameter **Mounted** to *false* within the parameter set corresponding to the device specified by *string*. It is necessary for the device to be mounted before it can be dismounted. Trying to dismount a device that is not mounted will have no effect. Some devices cannot be dismounted. Trying to dismount these will also have no effect.

In PostScript language Level 2, you can dismount from any save level if the **SystemParamsPassword** is not set. If it is set, **devdismount** will raise an **invalidaccess** error unless executed within an unencapsulated system administrator job.

Errors: invalidaccess, stackunderflow, undefinedfilename

devforall[†] proc scratch devforall -

devforall enumerates all known storage devices.

For each storage device, **devforall** copies its name into the supplied *scratch* string, pushes a string object that is the substring of *scratch* that was actually used, and calls *proc.* **devforall** does not return any results of its own, but *proc* may do so.

Note Some of the storage devices enumerated by devforall correspond to communication channels. These will have a HasNames value equal to false.

Errors: invalidaccess, rangecheck, stackoverflow, stackunderflow, typecheck, undefined

devformat ^{†§} string pages format devformat -

This compatibility operator sets the **LogicalSize** device parameter of the parameter set corresponding to the device specified by string to the value specified by *pages*. It then sets the **InitializeAction**, in the same parameter set, to the value of *format*+1. Refer to the **InitializeAction** and **LogicalSize** file system device parameters for complete details.

Errors: invalidaccess, limitcheck, rangecheck, stackunderflow, typecheck, undefined, undefinedfilename

devmount ^{†§} string devmount bool

This compatibility operator sets to *true* the **Mounted** device parameter boolean of the parameter set corresponding to the device specified by *string*. It then returns the resulting value of **Mounted** by reading it from the same parameter set. *True* indicates that the device was successfully mounted or was already mounted. *False* indicates that the device cannot be mounted at this time.

In PostScript language Level 2, you can mount from any save level if the **SystemParamsPassword** is not set. If it is set, **devmount** will raise an **invalidaccess** error unless executed within a unencapsulated system administrator job.

Errors: invalidaccess, stackunderflow, undefinedfilename

devstatus[†] string devstatus false (if device not found)

string **devstatus** searchable writeable hasNames mounted removable searchOrder freePages size true (if device found)

Takes a %disk% device name identified by *string* from the stack. If the device name is unknown, *false* will be left on the stack only. If the device name is found, it pushes various file system attributes for the device. The attributes are *searchable*, *writeable*, *hasNames*, *mounted*, *removable*, *searchOrder*, *freePages*, and *size*.

| searchable | The <i>searchable</i> attribute corresponds to the Searchable device parameter and is a boolean which indicates that the device will be searched when looking for a file with no device name prefix in its name. |
|-------------|---|
| writeable | The <i>writeable</i> attribute corresponds to the Writeable device parameter and indicates whether files on this device can be written. |
| hasNames | The <i>hasNames</i> attribute corresponds to the HasNames device parameter and is a boolean which indicates whether the device supports named files. |
| mounted | The <i>mounted</i> boolean (Mounted device parameter) indicates whether the device is mounted. |
| removable | The <i>removable</i> boolean (Removable device parameter) indicates whether the media within the device can be removed. |
| searchOrder | The <i>searchOrder</i> attribute (SearchOrder device parameter) indicates the priority at which the device participates when searching for a file in operations in which no device has been specified. |
| freePages | The <i>freePages</i> boolean (Free device parameter) indicates the amount of free space (in pages). |
| size | The <i>size</i> attribute (LogicalSize device parameter) indicates the current size of the PostScript software file system (in pages). |

Note In Level 1, a "page" had a file system specific size (typically 1024).

For a complete description of each of the device parameters mentioned above, refer to section 3.5.3.

Errors: stackunderflow

6.2.8 Imagesetter Compatibility Operators Found in Statusdict

accuratescreens^ø – accuratescreens boolean

Returns the value of the user parameter **AccurateScreens**. A value of true means that accurate screening is enabled.

Errors: stackoverflow

checkscreen ^ø freq angle checkscreen actualfreq actualangle moirelength

Returns the actual screen frequency and angle that would be used if **setscreen** was called. The *moirelength* is the distance in inches where the deviation from the requested dot pattern would reach a fixed fraction of a cell size and is thus a measure of how accurate the actual screen would approximate the requested screen. Note that this operator does not affect the current screen.

Errors: stackoverflow

pagemargin ^ø – pagemargin *x*

Returns the *x* value (measured in device units) of the page device parameter **PageOffset**.

Errors: stackoverflow

pageparams ^ø – pageparams width height margin orientation

Suppose that the value of the page device parameter **PageSize** is [x y] and that **PageOffset** is [X Y]. Then **pageparams** returns values, depending on the value of the page device parameter **Orientation**, as indicated in the following table.

| Orientation | width | height | margin | orientation |
|-------------|-------|--------|--------|-------------|
| 0 | у | х | Х | 0 |
| 1 | x | У | Х | 1 |
| 2* | У | x | Х | 0 |
| 3* | x | У | Х | 1 |

*Not applicable; not supported in Level 1 PostScript imagesetters.

| Errors: | none |
|---------|------|
| | |

| setaccuratescreens ^ø | boolean setaccuratescreens – | | |
|---------------------------------|--|--|--|
| | Sets the user parameter AccurateScreens to have the value boolean. | | |
| | Errors: | stackunderflow, invalidaccess, typecheck | |
| | | | |
| setpage ^Ø ¶ | width height orientation setpage – | | |
| | Creates a new page device with the parameter PageSize set to [<i>width height</i>] and Orientation to orientation. | | |
| | Errors: | limitcheck, rangecheck, stackunderflow, typecheck | |
| | | | |
| setpagemargin ^ø ¶ | margin setpagemargin – | | |
| | Creates a new pa [<i>margin</i> 0]. | age device with the parameter PageOffset set to | |
| | Errors: | rangecheck, stackunderflow, typecheck | |

setpageparams ^ض width height margin orientation setpageparams –

Creates a new page device with the parameter **PageSize** set to [*width height*], the *x* value of **PageOffset** set to *margin*, and **Orientation** set to *orientation*.

Errors: limitcheck, rangecheck, stackunderflow, typecheck, undefinedresult

Appendix **A**

Changes Since Earlier Versions

A.1 Changes since Version 2016, July 7, 1995

- The new **CollateDetails** key has been added to the page device parameter set. See Table 2.1 on page 16.
- The new **LeadingEdge** key has been added to the page device parameter set. See Table 2.1 on page 16.
- The new **MediaClass** key has been added to the page device parameter set. See Table 2.1 on page 16.
- The key **OutputDevice** in Table 2.1 on page 16 has been modified. The reference to **OutputDeviceDict** has been removed.
- The **PageDeviceName** key description in the page device parameter set has been modified with a reference to the **MediaClass** key. See Table 2.1 on page 16.
- The new **RollFedMedia** key has been added to the page device parameter set. See Table 2.1 on page 16.
- A new table (Table 2.3 on page 29) describes some of the **CollateDetails** keys being used in products.
- A new table (Table 2.4 on page 30) describes some of the PostRenderingEnhanceDetails keys being used in products.
- A new section (Section 2.2) on **DeviceRenderingInfo** dictionaries has been added.
- Section 2.3.4, "The Fax Options Dictionary Keys," has been clarified.
- The new key **CompressImageSource** has been added to the PostScript parameters. See section Table 3.2 on page 57.
- The new key **EnvironmentSave** has been added to the PostScript parameters. See Table 3.2 on page 57.

- The new key **InstalledRam** has been added to the PostScript parameters. See Table 3.2 on page 57.
- The key **MaxHWRenderingBuffer** has been modified to include ColorBurst. See Table 3.2 on page 57.
- The key **MaxPermanentVM** has been added to the PostScript system parameters. Table 3.2 on page 57.
- The key **PreferredServer** has been added to the set of parameters present in %PrintServer%. See Table 3.7 on page 89.
- The Table 3.17 "Parameters present in the %LAT% communications parameter set" on p. 110 has been added to section 3.5, "Device Parameters."
- The key **TransmitEncapsulation** in Table 3.22 on page 117 has been modified.
- The key HopCount has been added to Table 3.24 on page 122.
- The key **TransmitEncapsulation** in Table 3.24 on page 122 has been modified.
- A RAM parameter table has been added to the "Disk, Cartridge, ROM and RAM Parameter Tables" on p. 127. The new table is Table 3.30 on page 134.
- The legal values of **Bus** in Table 3.28 on page 127 have been changed.
- An ioerror has been added for the InitializeAction, Mounted, and PrepareAction keys in %disk% and %cartridge% devices.
- The key **PrepareAction** has been added to Table 3.28 on page 127.
- A new section, section 3.5.6, "IDE Bus Parameter Set," has been added.
- The keys DarknessBlack, DarknessCyan, DarknessYellow and DarknessMagenta have been added to Table 3.34 on page 140.
- The key WaitTimeout has been added to Table 3.38 on page 150.
- GetPageDeviceName, GetHalfToneName and GetSubstituteCRD in Table 4.1 on page 163 have been replaced with ColorRendering.
- Types 9 and 100 have been added to the enumeration of the **HalfToneType** implicit resource. (See Table 4.2 "Resources whose instances are implicit" on p. 165.)

- The description of **OutputDevice** in section 4.4, "Accessing Product Page Device Capability Information," on page 167 has been modified.
- The instance **ColorBurst** has been added to Table 4.5 on page 169 and related text.
- Throughout Chapter 5, "Other Extensions to PostScript Language Level 2," the type for **HalftoneName** has been changed from "string" to "name or string."
- The key Thresholds in Table 5.4 on page 180 has been modified.
- A new section, section 5.5, "Synchronizing CRDs and ICC Profiles," has been added on page 191.
- A paragraph describing the initial values of *D*, *E*, *F*, and *G* after execution of **setcolorspace** has been added to section 5.7, "Additional CIE-Based Color Spaces" on page 197.
- Section 5.8, "Fax Environment Interface," has been moved from chapter 3, "Interpreter Parameters" to chapter 5.

A.2 Changes since Version 2015, December 5, 1994

- The new **Jog** key has been added to the page device parameter set. See Table 2.1 on page 16.
- There is a better description of the **PageSize** entry of type 7 in the **Policies** dictionary. See Table 2.2 on page 27.
- The new key **DoPrintErrors** has been added to the PostScript system parameters. See Table 3.2 on page 57.
- There is a better description of %CommName_Pending%. See Communications Parameter Sets on page 71 and Predetermined Parameter Values on page 75.
- The Filtering key has been added to the set of parameters present in the %ScsiComm% communications parameter set. See Table 3.7 on page 89.
- Changes have been made to the PrivateHost and TrapHost keys in the set of parameters present in %SNMP%. See Table 3.18 on page 113.
- The new key **DialingPrefix** has been added to the parameters present in the %Fax%. See Table 3.41 on page 153.
- The new %FaxJobs% parameter set has been added. See Table 3.42 on page 159.

- The new **ReceiverCapabilities** key has been added to the fax job dictionary. See Table 5.10 on page 203.
- Four new keys (**ECMUsed**, **Format**, **Resolution** and **Speed**) have been added to the entries in a **Calls** dictionary.
- A diagram illustrating how to interpret the output returned by the **returnjoblist** operator has been added. See Figure 5.6 on page 203.
- Type 32 font dictionary has been added to the set of implicit **Font** resources. See section 5.3.1 on page 181 and Type 32 Font Dictionary on page 181.
- Three new operators have been added to the PostScript language for Type 32 fonts. They are **addglyph**, **removeall** and **removeglyph**. See New Type 32 Operators on page 183.
- The HalftoneName key has been added to the dictionary entries for all halftone types. See Changes Affecting All Halftone Types on page 175.
- The description of CID fonts has been improved. See CID Font Format on page 194.
- A description of the new CIE-based color spaces pre-extension has been added. See Additional CIE-Based Color Spaces on page 197.
- Two new compatibility operators have been added: **doprinterrors** and **setdoprinterrors**. See Compatibility Operators on page 217 and Using a Password to Change Persistent Values on page 220.
- The description of **processcolors** compatibility operator has been improved. See Using a Password to Change Persistent Values on page 220.

A.3 Changes since Version 2014, March 10, 1995

The following is a brief list of changes made to the *PostScript Language Reference Manual Supplement* since March 10, 1994. These changes were incorporated into the 2015 release.

- There is new support for CRD selection based on rendering intent. See the new page device key PageDeviceName found on page 23. See section 5.4 on page 186 for complete details on CRD selection. There are three new ProcSets associated with CRD selection. They are GetPageDeviceName, GetHalftoneName, and GetSubstituteCRD. See Table 4.1 on page 163.
- There is a better description of the **PageSize** matching rules found on page 23.

- The new **/Interpreter** key /PCL has been added to the list for LaserJet 4 emulation. See page 78. There is a new device parameter set called %PCL%. See page 147.
- The new key **PrinterControl** has been added to all device parameters sets of type /Communications. See page 80.
- The %Parallel% parameter set has new values for the Handshake key. There are also 2 new keys: nAckPulseWidth and nStrobeExpectedPulseWidth. See page 86.
- The %EtherTalk% parameter set has had the key **NodelD** added to it. See page 94.
- There is a new parameter set called %TokenTalk%. See page 95.
- Also for token ring, the new parameter set %TokenRingPhysical% has been added. See page 125.
- There is a new device parameter set called %Console%. See page 143. There is a new resource category called **Localization** which enumerates the possible natural languages that the console can be used with. See page 169.
- There are 2 new resource categories **PDL** and **ControlLanguage** which give information about language interpreted by the product. See page 170.
- In 2015, support for the new CID font format is present. See page 194 on page 194.
- Support for the new halftone type 10 has been added. See page 177

A.4 Changes since Version 2013, March 31, 1993

The following is a brief list of changes made to the *PostScript Language Reference Manual Supplement* since March 31, 1993. These changes were incorporated into the 2014 release.

- The default value has been added to the **HostJobID** key on page 39.
- The **PageCount** parameter on page 65 has an improved description.
- Section 3.5 (page 67) contains a new note to support the removal of the word "typically" from Tables 3.4 to 3.35.
- The description of **DelayedOutputClose** on page 76 explains better the parameter's function.

- A description of the **Bus** key has been added to Table 3.7. See page 89.
- The **GatewayAddress** parameter has been updated to explain its reliance on the **IPAddressDynamic** parameter value. See page 118.
- The **Removable** parameter (page 131) is described in more detail.
- Descriptions of the new page device keys **DeferredMediaSelection**, **ImageShift**, and **MediaPosition** have been added to Table 2.1 on page 16. Also the **InsertSheet** and **PageOffset** descriptions are improved.
- 2.1, "Details Dictionaries" on page 28 describes better what happens if the **Type** key for a details dictionary is wrong or missing.
- The **DialCallee** parameter in the **FaxOptions** has the comma character better explained (page 38). Also in **FaxOptions**, there are 2 new keys. They are **HostJobID** (page 39) and **RecipientLanguage** (page 41). Also the description for **RecipientName** and **RecipientPhone** has been improved.
- 2.3.5, "CoverSheet, Confirmation and PageCaption Procedures," has a new improved description.
- 2.5.3, "undefined Errors" explains that **undefined** is a possible error from **setpagedevice**.
- Two new imagesetter system parameters have been added to Table 3.2 on page 57. The new parameters **CurBufferType** (on page 57) and **MinBandBuffers** (page 65) are found in this table.
- The semantics of the **PageCount** system parameter have changed. See page 65.
- The new communication device parameter **DelayedOutputClose** is described on page 76. This parameter exists in almost all parameter sets of type /Communications.
- The description of the detection of protocol when using /AutoSelect has been clarified (page 79).
- The Novell SPX/IPX *Node address* syntax has been modified since the 2013 Supplement. Refer to Table 3.11 on page 98.
- The %AppSocket% parameter set has a new parameter called **ControlPortNumber** (page 102).

- Several new Novell device parameter sets are described. They are %RemotePrinter% (page 106), %PrintServer% (page 107), %SPX% (page 121), and %IPX% (page 122).
- The description for the **TrapHost** parameter in the %SNMP% set has changed. See page 113.
- The parameter set %UDP% (page 116) has been added to the family of TCP/IP related parameter sets.
- The description of the various parameters in the %IP% set has been rewritten. See Table 3.22 on page 117.
- The **Name** parameter in the %EthernetPhysical% set is read-only (page 124).
- The %Fax% parameter set has 2 new keys called LocalLanguage (page 155) and Group3Adjustment (page 154).
- 5.8.1, "Administrative Resources" has a new subsection called , "Job Queues which describes the new capability in 2014 of displaying fax job queues.
- 5.8.2, "Translations Dictionaries in the FaxDefaultProcs ProcSet" is new.
- Table 4.4, Description of keys present in an instance of the category OutputDevice on page 168 has had ProcessColorModel added to it.
- Table 4.5 on page 169 lists /WorldModem as a possible Fax instance value.
- There are several new instances listed in the IODevice resource category. The list includes %RemotePrinter%, %PrintServer%, %UDP%, %SPX%, and %IPX%. Each has the corresponding _NV and _Pending set names.
- There are other minor corrections throughout.

A.5 Changes since Version 2012, November 25, 1992

The following is a brief list of changes made to the *PostScript Language Reference Manual Supplement* since November 25, 1992. These changes were incorporated into the 2013 release.

- The new page device key **PageOffset** has been added to chapter 2.
- Section 3.5.2 has been reorganized to describe device parameter sets associated with both network and point-to-point communications. Several new parameter sets are described which have been defined to support the

use of the TCP/IP protocol over Ethernet. The new parameter sets include %LPR%, %AppSocket%, %Telnet%, %SNMP%, %SysLog%, %TCP%, %IP%, and %EthernetPhysical%.

- In 3.5.3, "File System Parameters" there is a subsection called, "Disk, Cartridge, ROM and RAM Parameter Tables" that now additionally describes the %rom% device parameter set.
- The LaserJet III emulator has several additional device parameters that had not previously been documented. Refer to Table 3.37 on page 147.
- The HP7475A emulator and the Diablo630 emulator device parameter sets both have a **Type** key which had previously not been documented. Refer to Table 3.39 and Table 3.40 on page 152. Also the Diablo630 has a **Pitch** key which had previously not been documented.
- Chapter 4 has been rewritten. Some resource instances had previously been missing. 4.5, "Accessing Product Hardware Options Information" describes the HWOptions resource instance found on some products. The IODevice resource category lists new instances for %LPR%, %AppSocket%, %Telnet%, %SNMP%, %SysLog%, %TCP%, %IP%, and %EthernetPhysical% which are some new TCP/IP and Ethernet related device parameter sets.
- 2013 PostScript products can optionally contain support for font Type 42. The Type 42 font format is a TrueType font with a PostScript wrapper to make it conform to the PostScript font model. TrueType is a font format originally developed by Apple Computer. Refer to section 5.3.2, "Type 42 Font Dictionary."
- Various compatibility operators typically found on imagesetters and roll fed media devices have been added to chapter 6. The list includes accuratescreens, checkscreen, mirrorprint, pagemargin, pageparams, resolution, setaccuratescreens, setpage, setpagemargin, setpageparams, and setresolution.

A.6 Changes since Version 2011, January 24, 1992

The following is a brief list of changes made to the *PostScript Language Reference Manual Supplement* since January 24, 1992. These changes were incorporated into the 2012 release.

- A new chapter has been added, titled "Other Extensions to PostScript Level 2." This chapter has a description of the new Type 6 halftone dictionary.
- Corrections have been made throughout the document. In addition, the text has been expanded in many places to provide more context for the reader.

- The new page device parameters introduced in 2012 are DeviceRenderingInfo, FaxOptions, ProcessColorModel, SeparationColorNames, and SeparationOrder.
- The Fax feature is described in detail in sections 2.2 and 3.6.
- Section 3.1 and 3.2 now give the reader better context when thinking about unencapsulated jobs and passwords.
- There is a new user parameter introduced in 2012 called **AccurateScreens**.
- There are several new system parameters introduced in 2012. They are CurStoredFontCache, CurStoredScreenCache, MaxHWRenderingBuffer, MaxImageBuffer, MaxStoredFontCache, and MaxStoredScreenCache.
- There are several new device parameter sets. The list includes %ScsiComm%, %os%, %Scsi%, %Engine%, %LaserJetIII%, %Fax%, and %Calendar%.
- The Interpreter key in all of the device parameter sets of type
 /Communications can now be set to LaserJetIII for PCL5 emulation.
 EpsonFX850 is also a new choice.
- The **Interpreter** key in all of the device parameter sets of type /Communications can be set to /AutoSelect. When set to /AutoSelect, automatic and seamless switching between the available interpreters and emulators is enabled.
- In the %Serial% device parameter set, a new FlowControl choice is available called /XonXoff2.
- A new **Protocol** choice has been added for serial and parallel parameter sets called /TBCP.
- The new key Filtering has been added to the %LocalTalk% set.
- The new keys **Handshake** and **OutputDevice** have been added to the %Parallel% set.
- The device parameter sets of type **/FileSystem** have been changed to support removable media. A new key named **BlockSize** has been added. The %disk% parameter sets have the new keys **Bus** and **Interleave**.
- The new implicit resource category **HWOptions** has been added. There are some implicit **ProcSets** for fax called **FaxOps** and **FaxAdminOps**. Also, **HalftoneType** can be set to 6.

• In the compatibility chapter, **processcolors** has been added.

Index

Numerics

11x17 219, 238 11x17tray 218, 234, 239

Α

a3 219, 238 a3tray 218, 221, 239 a4 219, 238, 239 a4small 219, 238, 239 a4tray 218, 221, 239, 240 a5tray 221, 239, 240 AbsoluteColorimetric 188 AccurateScreens 55 accuratescreens 218, 244 ActivityLabel 213 ActivityReport 153 ActRepHeader 212 ActRepHeadingsFont 214 ActReportDataFont 214 ActRepTitleFont 214 addglyph 183, 185 Address 95, 125 AdvanceDistance 15 AdvanceMedia 15 AlreadySent 213 AntiAlias 31 AppleTalk 69 appletalktype 92, 93, 97, 218, 221 AppSocket 101 ashow 196 AutoLF 152 AutoSelect 79, 85, 172

В

b5 219, 238, 239 b5tray 218 BackCoverTitle 211 Baud 81, 236, 237 BeginPage 15 Binary 79 Bind 16 BindDetails 16 BlockSize 127, 132, 134 BoldFontName 152 Booklet 16 BookletDetails 16 BootDelay 138, 140 BOOTP 119 Bridging 95, 126 BroadcastAddress 117, 118 BSizeStandard 140 BuildChar 181 BuildGlyph 195 BuildTime 57, 221 buildtime 218, 221 Bus 89, 128 ByteOrder 57, 221 byteorder 218, 221

С

Calendar device 160 Calendar device parameters Day 160 Hour 160 Minute 161 Month 161 Running 161 Second 161 Year 161 Calibrated CMYK 198 Calibrated RGB 198 Calibrated RGB 198 CallCount 203 CallDurationLabel 213 CalleeID 44, 203 CalleeIDLabel 212 CalleePhone 36, 41, 42 CallerID 36, 209 CallerIDLabel 212 CallerPhone 36 CallLength 44, 205 Calls 203 Calls dictionary 205 Calls dictionary entries CallLength 205 CoverPagesSent 205 ECMused 205 ErrorArray 205 ErrorIndex 205 FaxKind 205 Format 205 Pages 205 PagesSent 205 Resolution 205 Speed 206 TimeSent 206 CaptionFont 215 cartridge parameter set 132 CartridgeID 132 CartridgeType 132 Category 61, 167 charpath 185 CharSet 143, 169 CharStrings 195 CheckParity 82, 138, 237 checkpassword 218, 219, 222 checkscreen 218, 219, 222, 244 Checksum 117, 122 CID Font 194 CID font resource instance 195 CIDFont 163 CIDFontType 182 CIE 1976 L*u*v 198 CIE-based color spaces 197 CIEBasedDEF 197, 198 CIEBasedDEFG 197, 198 CIEBasedDEFG color space dictionary 200 Clock 169 CMap 163 CMap resource instance 195 CMYK colors 197 Collate 15 CollateDetails 16 CollateDetails parameters 29 ProofSet 29

Type 30 Color rendering dictionaries 186 ColorBurst 62, 169 ColorRendering 61, 164, 175, 186 ColorRenderingType 166 ColorSetup 151 ColorSpace 61, 164 ColorSpaceFamily 165 Communication device 13 Communications 160 Communications device parameters 76 Communications options 69 Communications parameter sets 71 Compatibility operators 12, 217 11x17 219, 238 11x17tray 218, 234, 239 a3 219, 238 a3tray 218, 221, 239 a4 219, 238, 239 a4small 219, 238, 239 a4tray 218, 221, 239, 240 accuratescreens 218, 221, 244 appletalktype 92, 93, 94, 97, 218, 221 b5 219, 238, 239 b5tray 218, 221, 239, 240 buildtime 218, 221 byteorder 218, 221 checkpassword 218, 219, 222 checkscreen 218, 219, 222, 244 defaulttimeouts 218, 222 devdismount 219, 241 devforall 219, 242 devformat 219, 242 device 241 devmount 219, 242 devstatus 219, 243 diskonline 218, 222 diskstatus 218, 222 doprinterrors 218, 223 dostartpage 218, 223 dosysstart 218, 223 duplexmode 218, 223, 240 emulate 218, 219, 224 exitserver 53, 66, 220, 222 firstside 218, 219, 224, 240 hardwareiomode 218, 224, 225 imagesetter 244 initializedisk 218, 225 jobname 218, 225

jobtimeout 218, 225 ledger 219, 238 ledgertray 218, 225, 239 legal 219, 238 legaltray 218, 225, 239 letter 219, 238 lettersmall 219, 238 lettertray 218, 226, 239 manualfeed 218, 226 manualfeedtimeout 218, 226 margins 218, 226 mirrorprint 218, 227 newsheet 218, 219, 227, 240 note 219, 238 page duplex 240 pagecount 218, 227 pagemargin 218, 227, 244 pageparams 218, 227, 245 pagestackorder 218, 227 paper tray 239 papersize 238 printername 218, 227 processcolors 218, 228 product 218, 228 ramsize 218, 228 realformat 218, 228 resolution 218, 228 revision 218, 229 SCC 236 scebatch 218, 229, 232, 236, 237 sccinteractive 218, 219, 229, 232, 237 setaccuratescreens 218, 229, 245 setdefaulttimeouts 218, 229 setdoprinterrors 218, 229 setdostartpage 218 setdosysstart 218, 230 setduplexmode 218, 241 sethardwareiomode 218, 230 setjobtimeout 218, 230 setmargins 218, 231 setmirrorprint 218, 231 setpage 218, 231, 245 setpagemargin 218, 231, 245 setpageparams 218, 231, 246 setpagestackorder 218, 231 setpapertray 219 setprintername 218, 231 setresolution 218, 232 setsccbatch 218, 237 setsccinteractive 218, 219, 237

setsoftwareiomode 218, 232, 233 settumble 218, 233, 241 setuserdiskpercent 218, 219, 233 softwareiomode 218, 233 tumble 218, 233, 241 userdiskpercent 218, 219, 233 waittimeout 218, 233 compatibility operators pageparams 245 composefont 197 CompressImageSource 57 configurationerror 34, 50, 68, 77, 78, 80, 84, 85, 130, 138, 220, 239 Confirmation 36, 43 ConfRepDataFont 214 ConfRepLabelFont 214 ConfRepSummary 214 ConfRepTitleFont 214 ConnectorType 124, 126 Console device parameters 143 ControlLanguage 165, 170, 171 ControlLanguage resource category 172 LanguageFamily 171 LanguageLevel 171 LanguageVersion 172 Selector 171 ControlPortNumber 102 Copies 37, 45, 46, 147, 150 Country 143, 169 CoverDataFont 215 CoverLabelFont 215 CoverNote 37 CoverPagesSent 205 CoverSheet 36, 37, 38, 42, 43, 44, 45, 46 CoverSheetOnly 38, 46 CoverSheetTitle 211 CoverType 44 CRD selection process 190 crdInfoTag 192 format 192 **CRDs** synchronizing with ICC profiles 190.191 CreationDate 191 cshow 196 CurBufferType 57 CurDisplayList 57 CurFontCache 57 CurFormCache 57

CurInputDevice 58, 232, 233 CurOutlineCache 57 CurOutputDevice 58 CurPatternCache 57 currentdevparams operator 12, 53, 67, 127, 128, 146, 152, 161 currenthalftone operator 176 currentpagedevice operator 12 CurrentPageNo 44 currentsystemparams operator 12, 53.56 currentuserparams operator 12, 53 CurScreenStorage 57 CurSourceList 58 CurStoredScreenCache 59 CurUPathCache 57 CutMedia 15

D

Darkness 141 DarknessBlack 141 DarknessCyan 142 DarknessMagenta 142 DarknessYellow 142 DARPA 71 Data bits in Level 1/Level 2 conversion 235 DataBits 82, 235, 237 DataPortNumber 102 DateLabel 211 Day 160 DecodeDEF 199 DecodeDEFG 199, 200 DefaultCaptionOn 40, 153 DefaultColorRendering 187 DefaultConfirmation 43 DefaultConfirmOn 37, 153 DefaultCoverSheet 43 DefaultCoversOn 38, 47, 153 DefaultPageCaption 43 DefaultReportJobList 43 DefaultResolution 39, 153 DefaultRetryCount 40, 154 DefaultRetryInterval 42, 154 defaulttimeouts 218, 222 Defense Advanced Research Project Agency (DARPA) 71 DeferredMediaSelection 16, 22 DelayedOutputClose 76, 82, 86, 90, 91, 93, 96, 102, 105, 106, 108,

110

deletejobsforall 201 Details dictionaries 28 devdismount 219, 241 devforall 219, 242 devformat 219, 242 Device 13 Device compatibility operators 241 Device parameters 67 /Communications 76 Address 95, 125 Baud 81, 236, 237 BlockSize 127, 132, 134 BootDelay 138, 140 Bridging 126 bridging 95 BroadcastAddress 117, 118 BSizeStandard 140 Bus 89, 128 CartridgeID 132, 135 CartridgeType 132 CharSet 143 CheckParity 82, 138, 140, 237 Checksum 117, 122 ConnectorType 124, 126 ControlPortNumber 102 Country 143 Darkness 141 DarknessBlack 141 DarknessCyan 142 DarknessMagenta 142 DarknessYellow 142 DataBits 82, 235, 237 DataPortNumber 102 DelayedOutputClose 76, 82, 86, 90, 91, 93, 96, 102, 105, 106, 108, 110 dependencies 68 Enabled 77, 78, 80, 82, 85, 86, 90, 91, 93, 96, 99, 102, 105, 106, 108, 110, 230 EthernetAddress 93, 123, 124 EtherTalkType 93, 221 EtherTalkZone 94 Filtering 78, 90, 91, 94, 96, 99, 102, 107, 108, 110 FlowControl 82, 235, 236, 237 Free 128, 133, 135, 223, 243 GatewayAddress 118 Handshake 86 HasNames 78, 83, 87, 90, 91, 94,

96, 99, 103, 105, 107, 108, 111, 127, 128, 133, 135, 136, 243 Hopcount 122 InitializeAction 128, 129, 130, 133, 135, 137, 225, 242 InitiatorID 138, 139 Interleave 129 Interpreter 78, 79, 83, 85, 88, 90, 92, 94, 96, 99, 103, 105, 107, 108, 111, 146, 232 IPAddress 117, 118, 119, 120, 123 IPAddressDynamic 117, 118, 119, 120 KeepaliveTimer 111 Language 145 LocalTalkType 92, 97, 221 LogHost 114 LogicalSize 128, 130, 133, 135, 223, 225, 242, 243 LoginPassword 108 LogPriority 115 Mounted 128, 130, 132, 133, 135, 137, 158, 242, 243 MulticastTimer 111 nAckPulseWidth 88 Name 125, 126 NetworkAddress 123 NetworkMask 117, 119 NodeID 92, 94, 97 nStrobeExpectedPulseWidth 88 On 77, 80, 84, 88, 90, 92, 95, 100, 103, 106, 107, 109, 111, 116, 117, 120, 121, 123, 125, 126, 230 OutputDevice 88 PageCount 142 Parity 82, 84, 235, 237 Physical 111, 120, 123 PhysicalSize 130, 133, 135 Poll 138, 139, 140 PreferredServer 109 PrepareAction 131 PrinterControl 80, 84, 89, 90, 92, 95, 97, 100, 103, 106, 107, 109, 112 PrintHost 100, 103 PrivateHost 113 Protocol 79, 83, 84, 85, 89, 232 ReceiveWindowSize 100, 104, 116, 117, 122

Removable 131, 134, 136, 137, 243 RetransmitLimit 112 RetransmitTimer 112 Searchable 131, 134, 136, 137, 243 SearchOrder 131, 134, 136, 137, 243 SendWindowSize 101, 104, 116 Speed 126 StatusPortNumber 104 StopBits 86, 235, 236, 237 StorageDevice 156 SysContact 113 SysLocation 113 SysName 113 TargetID 138, 139 TimeToStandby 142 TokenTalkType 97 TransmitEncapsulation 121, 123 TrapHost 113 Type 69, 86, 89, 91, 93, 97, 101, 105, 106, 107, 109, 112, 114, 115, 116, 117, 121, 122, 124, 125, 126, 132, 134, 136, 137, 139, 140, 142, 146, 158 Writeable 132, 134, 136, 137, 158, 222, 243 Zone 98 DeviceCMY 168 DeviceCMYK 168 DeviceGray 168 DeviceRenderingInfo 17 DeviceRenderingInfo dictionaries 30 DeviceRenderingInfo parameters 31 AntiAlias 31 Type 31 ValuesPerColorComponent 31 DeviceRGB 168 DeviceRGBK 168 devmount 219, 242 devstatus 219, 243 Diablo 172 Diablo630 79 Diablo630 parameter set 152 DialCallee 34, 36, 38, 41, 42, 203, 208 DialingPrefix 154 DialToneWaitPeriod 154, 159 Dictionaries, halftone changes to 175

Dictionary Calls 205 generated by receivejobsforall 209 generated by transmitjobsforall 208 ReceiverCapabilities 206 disk parameter sets 127 diskonline 218, 222 diskstatus 218, 222 DoPrintErrors 57, 59 doprinterrors 218, 223 DoStartPage 59, 223, 229 dostartpage 218, 223 dosysstart 218, 223 Duplex 15, 147, 240, 241 duplexmode 218, 223, 240 Duration 208, 209 DurationLabel 212

Ε

ECM 206 ECMCapable 206 ECMused 205 ECS 152 ECSDataWidth 152 ELAP 70 EmailDest 203 emulate 218, 219, 224 Emulator 165, 224 Emulator parameters 146 AutoLF 152 BoldFontName 152 ColorSetup 151 Copies 147, 150 Duplex 147 ECS 152 ECSDataWidth 152 FontFixed 147, 150 FontHeight 147, 150 FontItalic 148, 150 FontNumber 148 FontPitch 148, 150 FontSource 148 FontSymbolSet 148, 150 FontTypeface 149, 151 FontWeight 149, 151 Landscape 149, 151 LinesPerInch 151 LineWrap 149

ManualFeed 151 MaxLJMemory 149, 151 MaxPermanentStorage 147 PaperSize 149 Pitch 152 RegFontName 152 TopMargin 150 Type 147, 150, 151, 152 VMI 150 WaitTimeout 150, 151 Enabled 77, 78, 80, 82, 85, 86, 90, 91, 93, 96, 99, 102, 105, 106, 108, 110, 159, 224, 230 Encoding 61, 164 EndPage 15 Engine parameter set 140 Envelopes orientation in user space 49 EnvironmentSave 59 EpsonFX850 79 EpsonGL 172 ErrInConfirmProc 213 ErrInCovSheetProc 213 ErrInPageCapProc 213 ErrInRecvPS 213 Error behavior 220 Error correction mode 206 ErrorArray 44, 203, 205, 208, 209 ErrorCorrect 39 ErrorIndex 44, 203, 205, 208, 209 Errors invalidaccess 52 limitcheck 52 rangecheck 51 typecheck 50 undefined 52 EthernetAddress 93, 123, 124 EthernetPhysical parameter set 124 EtherTalk communications parameters 93 EtherTalk Link Access Protocol (ELAP) 70 EtherTalkType 93 EtherTalkZone 94 Examples fax jobs 47 sending a PostScript language file 48 sending a Raster file 47 user-defined procedures 47 ExcludingCover 213

ExcludingCovers 211 ExitJamRecovery 17 exitserver 53, 66, 220, 222 ExplActCodes 213

F

FactoryDefaults 54, 60 FatalErrorAddress 60 Fax 33.169 PostScript language interface to 31 Fax device parameters 152 ActivityReport 153 DefaultCaptionOn 40, 153 DefaultConfirmOn 37, 153 DefaultCoversOn 38, 153 DefaultResolution 39, 153 DefaultRetryCount 40, 154 DefaultRetryInterval 42, 154 DialingPrefix 154 DialToneWaitPeriod 154, 159 Group3Adjustment 154 ID 36, 42, 155 LocalLanguage 155 MaxFaxBuffer 156 PostScriptPassword 34, 156 ProtocolVersion 157 ReceivePostScript 34, 156, 157 Rings 157 ServiceEnable 157 Speaker 158 StorageDevice 158 WaitForDialTone 159 Fax environment interface 152, 201 Fax example sending a PostScript language file 48 user-defined procedures 47 Fax job dictionary 203 Fax job dictionary entries CallCount 203 CalleeID 203 Calls 203 DialCallee 203 EmailDest 203 ErrorArray 203 HostId 204 HostJobID 203 JobId 204 ReceiverCapabilities 204

RecipientLanguage 204 RecipientName 204 RecipientOrg 204 RecipientPhone 204 SenderName 204 SenderOrg 204 SubAddress 205 TimeBegan 205 TotalPages 205 TotalPagesSent 205 Fax page device 33 Fax parameter set 153 Fax parameters CalleeID 44 CalleePhone 36, 41, 42 CallerID 36 CallerPhone 36 CallLength 44 Confirmation 36, 43 Copies 37, 45, 46 CoverNote 37 CoverSheet 36, 37, 38, 42, 43, 44, 45.46 CoverSheetOnly 38, 46 CoverType 44 CurrentPageNo 44 DefaultCoversOn 47 DialCallee 34, 36, 38, 41, 42 ErrorArray 44 ErrorCorrect 39 ErrorIndex 44 FaxOptions 17, 33, 35, 37, 38, 43, 45, 46, 156, 204 FaxType 39, 46, 153 HostJobID 39 IncludesFinalPage 44 InitialPage 44 LimitPage 44 MailingTime 39 MaxRetries 40, 154 nPages 40, 46 NumberOfCalls 45 PageCaption 36, 40, 43, 44, 45, 46 PagesSent 45 PostScriptPassword 34, 35, 41, 46 ProcInfo 41 RecipientID 41 RecipientLanguage 41 RecipientMailStop 41 RecipientName 41, 42, 46 RecipientOrg 41

RecipientPhone 42, 46 Regarding 42 RetryInterval 42, 154 RevertToRaster 34, 35, 42, 46, 156 SenderID 42 SenderMailStop 42 SenderName 42 SenderOrg 42 SenderPhone 42 SendPostScript 45 TimeSent 45 TrimWhite 43, 46 FaxAdminOps 39, 43, 201, 207 FaxDefaultProcs 43, 209 FaxDefaultProcs ProcSet 209 faxerrarray 214 Faxes broadcast transmission of 45 FaxJobs Device 159 FaxJobs parameter set 159 FaxJobs parameters Enabled 159 Interpreter 159 OutputDevice 160 PrinterControl 160 Type 160 FaxKind 205 FaxKindAbbrev 213 FaxNumberLabel 210 FaxOps ProcSet 34 FaxOptions 17, 33, 35, 37, 38, 43, 45, 46, 156, 204 FaxOptions dictionary 35, 43 entries 36 faxsendps operator 34, 35, 36, 41, 42, 45, 156, 158 FaxType 39, 46, 153 File system device 13 FileSystem parameter sets 127 Filter 165 Filtering 78, 90, 91, 94, 96, 99, 102, 107, 108, 110 findcolorrendering 175, 186, 189 findresource 186 findresource operator 201 firstNonblank 155 firstside 218, 219, 224, 240 FlowControl 82, 235, 236, 237 FMapType 166 Fold 17

FoldDetails 18 FollowingPages 211 Font 60, 163 Font dictionary Type 32 181 Type 42 185 Font types new 181 FontBBox 182 FontFixed 147, 150 FontHeight 147, 150 FontItalic 148, 150 FontMatrix 182, 185 FontPitch 148, 150 FontResourceDir 60 FontSymbolSet 148, 150 FontType 166, 183 FontTypeface 149, 151 FontWeight 149, 151 Form 61, 164 Format 205 FormType 166 Free 128, 133, 135, 223, 243 FromLabel 210

G

GatewayAdress 118 Generic 167 GenericResourceDir 61, 62 GenericResourcePathSep 61 GetHalftoneName 175, 189 GetPageDeviceName 189 GetSubstituteCRD 190 glyphshow 196 Graphics state parameters 189 Group 3 32, 33 Group3Adjustment 154

Η

Halftone 61, 164 Halftone cells graphic representation 178 Halftone dictionaries changes to 175 Halftone dictionary Type 10 177 Type 10 180, 181 Type 6 175 Type 9 177 HalfToneName 175 HalftoneName 176, 177, 180, 181 HalftoneType 166, 176, 177, 180 Haltone dictionary Type 10 180 Handshake 86 Hardware options 168 hardwareiomode 218, 224, 225 Hard-wired parameter sets 75 HasNames 78, 83, 87, 90, 91, 94, 96, 99, 103, 105, 107, 108, 111, 127, 128, 133, 135, 136, 243 Height 176 HexDump 172 highres 155 HopCount 122 Host 13 HostJobID 39, 203, 208 Hour 160 HP7475 parameter set 151 HP7475A 79 HP7475A plotter emulator 151 HPGL 172 HWOptions 165, 168, 169 HWResolution 15, 21, 168, 186 instance of OutputDevice resource category 168

I

IBM PC 79 ICC format 188 ICC profiles synchronizing with CRDs 191 ID 36, 42, 155 Ide parameter set 139 **IDP** 70 imagemask 181, 185 Imagesetter compatibility operators 244 ImageShift 18 ImageType 166 ImagingBBox 15, 238, 239 Implicit resources 165 IncludesFinalPage 44 InitializeAction 128, 129, 130, 133, 135, 137, 225, 242 initializedisk 218, 225 InitialPage 44 InitiatorID 138, 139 InputAttributes 18, 33

InsertSheet 18 Install 15 InstalledRam 62 Interleave 129 International Color Committee (ICC) format 188 International Telecommunications Union (ITU) 32 Internet Packet Exchange (IPX) protocol 122 Internet Protocol (IP) 71, 117 Internetwork Datagram Protocol (IDP) 70 Internetwork Packet Exchange (IPX) 70 Interpreter 78, 79, 83, 85, 88, 90, 92, 94, 96, 99, 103, 105, 107, 108, 111, 146, 159, 232 invalidaccess 52, 220, 242, 243 InvalidTime 214 IODevice 165 ioerror 82 IP 71.117 IPAddress 117, 118, 119, 120 IPAddressDynamic 117, 118, 119, 120 IPX 70, 122 IPX/SPX 69 ITU 32 ITU Group 3 32 ITU Group 3 fax machines 32, 33

J

Job unencapsulated 220 Job queues 207 Job records 201 deletejobsforall 201 fax 201 jobsforall 201 reportjoblist 202 returnjoblist 202 JobId 204 JobName 55, 225 jobname 218, 225 jobsforall 201 JobTimeout 56, 62, 222, 229, 230 jobtimeout 218, 225 Jog 19

Κ

KeepaliveTimer 111 Kind 208, 209

L

Laminate 20 LAN 110 Landscape 149, 151 Language 145, 169 LanguageFamily 171 LanguageLevel 171 LanguageVersion 172 LaserJet 4 emulator parameters 146 LaserJetIII 79 LaserJetIII parameter set 147 LaserJetIIP 79 LaserJetIIP parameter set 150 lastNonBlank 155 LAT communications parameter set 110 LeadingEdge 20 ledger 219, 238 ledgertray 218, 225, 239 legal 219, 238 legaltray 218, 225, 239 letter 219, 238 lettersmall 219, 238 lettertray 218, 226, 239 LicenseID 62 limitcheck 238, 239 limitcheck errors 52 LimitPage 44 LinesPerInch 151 LineWrap 149 LLAP 70 Local Area Transport (LAN) 110 Local Area Transport (LAT) protocol 110 Localization 165, 169 LocalLanguage 41, 155 LocalTalk communications parameters 91 LocalTalk Link Access Protocol (LLAP) 70 LocalTalkType 92, 221 LocationLabel 211 LogHost 114 LogicalSize 128, 130, 133, 135, 223, 225, 242, 243

LoginPassword 108 LogPriority 115 LPR communications parameter set 99

Μ

MAC address 123 MailedLabel 212 MailingTime 39, 208 MailStopLabel 211 makefont 185 ManualFeed 15, 151, 226 manualfeed 218, 226 ManualFeedTimeout 21, 222, 226 manualfeedtimeout 218, 226 ManualSize 168 instance of OutputDevice resource category 168 Margins 21, 226, 231 margins 218, 226 MaxDictStack 55 MaxDisplayList 57 MaxExecStack 55 MaxFaxBuffer 156 MaxFontCache 57 MaxFontItem 55 MaxFormCache 57 MaxFormItem 55 MaxHWRenderingBuffer 62, 248 MaxImageBuffer 63, 248 MaxLJMemory 149, 151 MaxLocalVM 55 MaxOpStack 55 MaxOutlineCache 57 MaxPatternCache 57 MaxPatternItem 55 MaxPermanentStorage 147 MaxRasterMemory 58, 63 MaxRetries 40, 154 MaxScreenItem 55 MaxScreenStorage 57 MaxSourceList 64 MaxStoredFontCache 64 MaxStoredScreenCache 64 MaxUPathCache 57 MaxUPathItem 55 Media Access Control 123 MediaClass 21 MediaColor 15 MediaPosition 21, 22

MediaType 15, 186 MediaWeight 15 MH compression 205 MinBandBuffers 65 MinFontCompress 55 Minute 161 MirrorPrint 15 mirrorprint 218, 227 MMR compression 205, 206 MMRCapable 206 Modified modified read compression 206 Modified read compression 206 Month 161 Mounted 128, 130, 132, 133, 135, 137, 158, 241, 242, 243 MR compression 205, 206 MRCapable 206 MultiCallMinsAndOneSec 212 MultiCallMinsAndSecs 212 MultiCallOneMinAndOneSec 212 MultiCallOneMinAndSecs 212 MultiCallSecondsOnly 212 MulticastTimer 111

Ν

nAckPulseWidth 88 Name 125, 126 NameLabel 211 NegativePrint 15 NetworkAddress 123 NetworkMask 117, 119 New resources defining 167 newsheet 218, 219, 227, 240 node address 98 NodeID 92, 94, 97 NoPagesSent 213 note 219, 238 NoteLabel 211 NotSuccessful 211 Novell NetWare 69 Novell print server 107 Novell remote printer 106 nPages 40, 46 nRows 155 nStrobeExpectedPulseWidth 88 NumberOfCalls 45 NumCopies 15

0

On 77, 80, 84, 88, 90, 92, 95, 97, 100, 103, 106, 107, 109, 111, 116, 117, 120, 121, 123, 125, 126, 159,230 Open Systems Interconnection (OSI) Reference Model 69 Operators compatibility 12 OrganizationLabel 211 Orientation 15 os parameter set 136 OSI application layer communications parameters 98 OSI Reference Model 69 OutOfMemForRecv 213 OutputAttributes 15, 33 OutputDevice 22, 33, 88, 159, 160, 165, 167, 238, 239, 240, 247 OutputDevice resource category instances of HWResolution 168 ManualSize 168 PageSize 168 ProcessColorModel 168 OutputFaceUp 15, 227, 231 OutputPage 22

Ρ

Page device 13 Page device capability 167 Page device dictionaries Policies 27 Page device parameters 16 AdvanceDistance 15 AdvanceMedia 15 BeginPage 15 Bind 16 BindDetails 16 Booklet 16 BookletDetails 16 Collate 15 CollateDetails 16 CutMedia 15 DeferredMediaSelection 16.22 DeviceRenderingInfo 17 Duplex 15, 240, 241 EndPage 15

errors generated by 50 ExitJamRecovery 17 FaxOptions 17 Fold 17 FoldDetails 18 HWResolution 15, 21 ImageShift 18 ImagingBBox 15, 238, 239 InputAttributes 18, 33 InsertSheet 18 Install 15 Jog 19 Laminate 20 LeadingEdge 20 ManualFeed 15, 226 ManualFeedTimeout 21, 222, 226, 229 Margins 21, 226, 231 MediaClass 21 MediaColor 15 MediaPosition 21, 22 MediaType 15 MediaWeight 15 MirrorPrint 15 NegativePrint 15 NumCopies 15 Orientation 15 OutputAttributes 15, 33 OutputDevice 22, 33 OutputFaceUp 15, 227, 231 OutputPage 22 PageDeviceName 23 PageOffset 23 PageSize 15, 23, 27, 49, 238, 239, 240 PageSize Policy 0 239 PageSize Policy 7 238 Policies 15 PostRenderingEnhance 23 PostRenderingEnhanceDetails 23 PreRenderingEnhance 24 PreRenderingEnhanceDetails 24 ProcessColorModel 24 RollFedMedia 24 SeparationColorNames 24, 25 SeparationOrder 24, 25 Separations 15 Signature 26 SlipSheet 26 Staple 26 StapleDetails 26

TraySwitch 27 Trim 27 Tumble 15, 241 Page duplex compatibility operators 240 PageCaption 36, 40, 43, 44, 45, 46 PageCount 60, 65, 142, 227 pagecount 218, 227 PageDeviceName 23, 247 PageLabel 211 pagemargin 218, 227, 244 PageOffset 23 pageparams 218, 227, 245 Pages 205, 208, 209 PageSize 15, 23, 27, 49, 168, 238, 239, 240 instance of OutputDevice resource category 168 PageSize Policy 0 239 PageSize Policy 7 238 PageSize policy 7 27 PagesLabel 210 PagesSent 45, 205 PagesSentOrPrintedLabel 213 pagestackorder 218, 227 PagesUnknownPS 212 Painting operators 185 Paper size operations 238 Paper tray operations 239 PaperSize 149 Parallel communication parameters 86 Parameter set LPR 99 Parameter sets hierarchy 72 non-volatile, multiple 74 Parameters Calendar 160 cartridge 132 Console 143 Diablo630 152 disk 127 Emulator 146 Engine 140 EthernetPhysical 124 EtherTalk 93 Fax 153 fax device 152 FaxJobs 159 FileSystem 127

graphics state 189 HP7475 151 Ide 139 IP 117 LaserJetIII 147 LaserJetIIP 150 LAT 110 LocalTalk 91 os 136 parallel communication 86 PCL 147 PrintServer 107 ram 134 RemotePrinter 106 rom 132 SCSI Communications 89 serial communications 81 **SNMP** 112 SPX 121 Syslog 114 TCP 115 Telnet 105 TokenRingPhysical 125 TokenTalk 95 UDP 117 Parity 82, 84, 235, 237 in Level 1/Leve 2 conversion 235 Password 220 Pattern 61, 164 PatternType 166 PCL 79, 83, 88, 90, 92, 94, 96, 99, 103, 105, 107, 108, 111, 172 PCL parameter set 147 PDL 165, 170, 171 PDL resource category 172 LanguageFamily 171 LanguageLevel 171 LanguageVersion 172 Selector 171 Perceptual 188 PhoneNumberLabel 211, 213 Physical 111, 120, 123 PhysicalSize 130, 133, 135 Pitch 152 PixelBurst 62, 169 PJL 173 Policies 15 Policies page device dictionary 27 Poll 138, 139, 140 PostRenderingEnhance 23 PostRenderingEnhanceDetails 23

PostRenderingEnhanceDetails parameters 30 PrintQuality 30 Type 30 PostScript 79, 172 PostScript interpreter 13 PostScript language file sending 48 PostScript language product 13 PostScript Level 2 resources 12 PostScriptPassword 34, 35, 41, 46, 156 PrecedingPages 211 PreferredServer 109 PrepareAction 131 PreRenderingEnhance 24 PreRenderingEnhanceDetails 24 PrinterControl 80, 84, 89, 90, 92, 95, 97, 100, 103, 106, 107, 109, 112, 160 PrinterName 36, 65, 92, 93, 97, 227, 231 printername 218, 227 PrinterNameLabel 212 PrintHost 100, 103 PrintQuality 30 printscreen jobs 79 PrintServer communications parameter set 107 Priority 27 PrivateHost 113 ProcessColorModel 24, 168 instance of OutputDevice resource category 168 processcolors 218, 228 ProcInfo 41 ProcSet 61, 164 product 218, 228 ProofSet 29 ProPrinter 172 ProprinterXL 79, 83, 88, 90, 92, 94, 96, 99, 103, 105, 107, 108, 111 Protocol 79, 83, 84, 85, 89, 232 ProtocolVersion 157 PSFTCapable 206 PSTransDesc 211 Publications, related 13

R

ram parameter set 134

RamSize 66 ramsize 218, 228 rangecheck 51, 161, 220, 239 RangeDEF 199 RangeDEFG 200 RangeHIJ 199 RangeHIJK 200 RARP 119, 248 Raster file example of sending 47 Raster images sending 33 Raw 79 RealFormat 57, 228 realformat 218, 228 ReceiveGroup3 213 receivejobsforall 207, 208 dictionary generated by 209 ReceivePostScript 34, 156, 157 ReceivePS 213 ReceiverCapabilities 204 ReceiverCapabilities dictionary 206 ECMCapable 206 MMRCapable 206 MRCapable 206 PSFTCapable 206 UnlimitedLength 206 ReceiverPSCapable 208 ReceiveWindowSize 100, 104, 116, 122 Recipient 209 RecipientID 41 RecipientLabel 211 RecipientLanguage 41, 204 RecipientMailStop 41 RecipientName 41, 42, 46, 204 RecipientOrg 41, 204 RecipientPhone 42, 46, 204 Regarding 42 RegFontName 152 Related publications 13 RelativeColorimetric 188 **RemotePrinter communications** parameter set 106 Removable 131, 134, 137, 243 removeall 184 removeglyphs 184 Rendering intents 188 reportjoblist 202 Resolution 205 resolution 218, 228

Resource category ControlLanguage 171 Localization 169 PDL 170, 171 Resources administrative 201 Category 61, 167 CIDFont 163 CMap 163 ColorRendering 61, 164 ColorRenderingType 166 ColorSpace 61, 164 ColorSpaceFamily 165 ControlLanguage 165 Emulator 165, 224 Encoding 61, 164 FaxAdminOps 157, 201, 207 Filter 165 FMapType 166 Font 60, 163 FontType 166 Form 61, 164 FormType 166 Generic 61, 167 Halftone 61, 164 HalftoneType 166 HWOptions 165 ImageType 166 IODevice 67, 165 Localization 165 OutputDevice 165, 238, 239, 240 Pattern 61, 164 PatternType 166 PDL 165 ProcSet 61, 164 Resources, implicit 165 Resources, new defining 167 Resources, regular 163 RetransmitLimit 112 RetransmitTimer 112 RetriesLeft 208 RetriesTried 208 RetryInterval 42, 154 returnjoblist 202, 203 returnjoblist output 202 REValue 30 RevertToRaster 34, 35, 42, 46, 156 Revision 66, 229 revision 218, 229 **RGB** 198

Rings 157 RollFedMedia 24, 247 rom parameter set 132 Running 161

S

Saturation 188 SCC compatibility operators 236 SCC operations 234 sccbatch 218, 229, 232, 236, 237 sccinteractive 218, 219, 229, 232, 237 SCSI bus parameter set 138 SCSI communications parameters 89 Searchable 131, 134, 136, 137, 243 SearchOrder 131, 134, 136, 137, 243 Second 161 SeeTrailers 213 Selector 171 SenderID 42 SenderLabel 211 SenderMailStop 42 SenderName 42, 204 SenderOrg 42, 204 SenderPhone 42 SendPostScript 45 SendWindowSize 101, 104, 116 SeparationColorNames 24, 25 SeparationOrder 25 Separations 15 Sequenced Packet Exchange (SPX) 70 Sequenced Packet Exchange (SPX) protocol 121 Serial Communications Controller (SCC) operations 234 Serial communications parameters 81 ServiceEnable 157 setaccuratescreens 218, 229, 245 setcolorrendering 186 setcolorscreen 55 setdefaulttimeouts 218, 229 setdevparams operator 12, 53, 66, 67, 68, 79, 85, 127, 128, 132, 146, 152, 220 setdoprinterrors 218, 229 setdostartpage 218, 229 setdosysstart 218, 230 setduplexmode 218, 241

sethalftone operator 176 sethardwareiomode 218, 230 setjobtimeout 218, 230 setmargins 218, 231 setmirrorprint 218 setpage 218, 231, 245 setpagedevice operator 12, 18, 22, 28, 33, 36, 42, 158, 217, 238, 239 setpagemargin 218, 231, 245 setpageparams 218, 231, 246 setpagestackorder 218, 231 setpapertray 219 setprintername 218, 231 setresolution 218, 232 setsccbatch 218, 237 setsccinteractive 218, 219, 237 setscreen 55 setsoftwareiomode 218, 232, 233 setsystemparams operator 12, 53, 56, 60.66.220 settumble 218, 233, 241 setuserdiskpercent 218, 219, 233 setuserparams operator 12, 53 show 196 showpage operator 37, 38 Signature 26 Simple Network Management Protocol (SNMP) 112 SingleCallMinsAndOneSec 212 SingleCallMinsAndSecs 212 SingleCallOneMinAndOneSec 212 SingleCallOneMinAndSecs 212 SingleCallSecondsOnly 212 SlipSheet 26 smonths 214 **SNMP** 112 softwareiomode 218, 233 Speaker 158 Speed 126, 206 SPX 70, 121 Staple 26 StapleDetails 26 startjob 53, 66, 220, 222 StartJobPassword 53, 54, 66, 220, 222 StartTimeLabel 212 StartupMode 66, 223, 230 Status 208, 209 Statusdict dictionary imagesetter compatibility

operators in 244 statusdict dictionary 217, 224, 239, 240 compatibility operators in 218 StatusLabel 212 StatusPortNumber 104 StopBits 86, 235, 236, 237 StorageDevice 156, 158 stringwidth 196 strm 155 SubAddress 205 SubjectLabel 211 Successful 211 sweekdays 214 Symbol Set 148 SysContact 113 SysLocation 113 Syslog 114 SysName 113 System parameters 56, 57 BuildTime 57, 221 ByteOrder 57, 221 CompressImageSource 57 CurBufferType 57 CurDisplayList 57 CurFontCache 57 CurFormCache 57 CurInputDevice 232, 233 CurOutlineCache 57 CurOutputDevice 58 CurPatternCache 57 CurScreenStorage 57 CurSourceList 58 CurStoredFontCache 58 CurStoredScreenCach 59 CurUPathCache 57 DoPrintErrors 57, 59 DoStartPage 59, 223, 229 EnvironmentSave 59 FactoryDefaults 54, 60 FatalErrorAddress 60 FontResourceDir 60 GenericResourceDir 61, 62 GenericResourcePathSep 61 InstalledRam 62 JobTimeout 62, 222, 229 LicenseID 62 MaxDisplayList 57 MaxFontCache 57 MaxFormCache 57 MaxHWRenderingBuffer 62

MaxImageBuffer 63 MaxOutlineCache 57 MaxPatternCache 57 MaxPermanentVM 63 MaxRasterMemory 63 MaxScreenStorage 57 MaxSourceList 64 MaxStoredFontCache 64 MaxStoredScreenCache 64 MaxUPathCache 57 MinBandBuffers 65 PageCount 60, 65, 227 Password 220 PrinterName 65, 92, 93, 97, 227, 231 RamSize 66 Real Format 57 RealFormat 57, 228 Revision 66, 229 StartJobPassword 53, 54, 66, 220, 222 StartupMode 66, 223, 230 SystemParamsPassword 53, 54, 66, 157, 220, 222, 242, 243 ValidNV 67 WaitTimeout 67, 222, 229 systemdict 190 systemdict dictionary 241 compatibility operators in 219 SystemParamsPassword 53, 54, 66, 157, 220, 222, 242, 243

Т

Table 200 TargetID 138, 139 TBCP 79 TCP 71, 115 TCP/IP 69 Telnet 105 Telnet communications parameters 105 ThisFinalGroup 213 ThisGroupExcludingCovers 213 Thresholds 176, 180 Time 208, 209 TimeBegan 205 timeout 56 TimeSent 45, 206 TimeToStandby 142 TLAP 70

TODClock 169 TokenRingPhysical parameter set 125 TokenTalk Link Access Protocol (TLAP) 70 TokenTalkType 97 ToLabel 210 TolkenTalk communications parameters 95 TopMargin 150 TotalPages 205 TotalPagesSent 205 TranScript 101 TransferFunction 176 TransGroup3 213 TranslationDicts entries in a dictionary in 210 Transmission Control Protocol (TCP) 71 TransmitEncapsulation 121, 123, 248 transmitjobsforall 39, 207 dictionary generated by 208 Transmitting PostScript language files 34 TransPS 213 TransRepHeader 211 TrapHost 113 TraySwitch 27 Trim 27 TrimWhite 43, 46 TrueType fonts 185 tryphone 206 Tumble 15, 241 tumble 218, 233, 241 Type 30, 31, 69, 89, 91, 93, 95, 97, 101, 105, 106, 107, 109, 112, 114, 115, 116, 117, 121, 122, 124, 125, 126, 132, 134, 136, 137, 139, 140, 142, 146, 147, 150, 151, 152, 158, 160 entry in a Details dictionary 29 entry in DeviceRendingInfo dictionary 30 Type 10 halftone dictionary 177, 180 Type 100 halftone dictionary 180, 181 Type 32 font dictionary 181, 182 Type 32 operators new 183 Type 42 font dictionary 185

Type 6 halftone dictionary 175 Type 6 halftone dictionary entries 176 Type 9 halftone dictionary 177 Type1Coprocessor 169 typecheck 50 typecheck error 34

U

UDP 71,116 undefined 52 Unencapsulated job 220 UnknownDueTo 211 UnlimitedLength 206 Unspecified 211 User Datagram Protocol (UDP) 71, 116 User parameters AccurateScreens 55 JobName 55, 225 JobTimeout 56, 225, 230 MaxDictStack 55 MaxExecStack 55 MaxFontItem 55 MaxFormItem 55 MaxLocalVM 55 MaxOpStack 55 MaxPatternItem 55 MaxScreenItem 55 MaxUPathItem 55 MinFontCompress 55 VMReclaim 55 VMThreshold 55 WaitTimeout 56, 233 userdict dictionary 238 compatibility operators in 219 userdiskpercent 218, 219, 233 USModem 169

V

ValidNV 67 ValuesPerColorComponent 31 VMI 150 VMReclaim 55 VMThreshold 55

W

WaitForDialTone 159

WaitTimeout 56, 67, 150, 151, 222, 229, 233, 248 waittimeout 218, 233 WhomIt 211 Width 177 widthshow 196 WorldModem 169 Writeable 132, 134, 136, 137, 158, 222, 243

Χ

Xerox Network System (XNS) protocols 70 XNS protocols 70 Xsquare 180

Y

Year 161 Ysquare 180

Ζ

Zone 98